Technical sheet:

MRT-X 1645

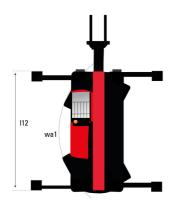
VISION

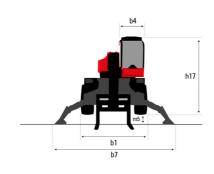


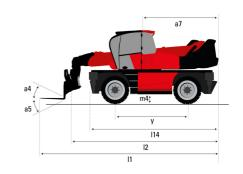


	MRT-X 1645 Created on September 14, 2025 at 9:00 P
Capacities	Metric
Max. capacity	4500 kg
Max. lifting height	15.80 m
Maximum outreach	13.50 m
Veight and dimensions	
verall length (with forks)	l1 7.58 m
ength to face of forks	12 6.38 m
verall width	b1 2.42 m
Overall height	h17 3.04 m
Overall cab width	b4 0.96 m
Fround clearance	m4 0.37 m
Vheelbase	y 2.43 m
ïlt-up angle	a4 12 °
ilt-down angle	a5 105°
urret rotation	400 °
Overall weight	13305 kg
orks length / width / section	I / e / s 1200 mm x 125 mm x 50 mm
Vheels	
Standard tires	405/70-20
Drive wheels (front / rear)	2/2
Steering mode	2 wheel steer, 4 wheel steer, Crab mod
Stabilisers	
Stabilizers Type	Wing Type
Controls with stabs	Stabs Commands Individual or Simultaneo
Engine	Stable Communities in a management of communities and a second of communities are a second of communities and a second of communities are a second of communities and a second of communities are a second of communities and a second of communities are a second of communities and a second of communities are a second of communities and a second of communities are a second of communities and a second of communities are a second of communities and a second of communities are a second of communities and a second of communities are a second of communities are a second of communities and a second of communities are a se
ingine brand	Deutz
ingine norm	Stage IIIA
ingine model	TCD 3.6 L4
C. Engine power rating / Power	116 Hp / 85 kW
Max. torque / Engine rotation (min)	460 Nm @ 1600 pm
	4 - 3620 cm³
Number of cylinders - Capacity of cylinders	
Engine cooling system Electric circuit	Water cooled
	2 v 12 V
Number of batteries / Battery voltage	2 x 12 V
2V Battery capacity	120 Ah
Battery starting current	(EN)850 A
Transmission	
ransmission type	Hydrostatic
Number of gears (forward / reverse)	2/2
Max. travel speed	40 km/h
Orawbar pull	9700 daN
Parking brake	Automatic negative parking brake
Service brake	Oil-immersed multi-discs braking on front 8 axles
Performances	dates
	AC CO % / FO OO %
Gradeability (laden / unladen)	46.60 % / 50.90 %
lydraulics	W. U. F. J.
Hydraulic pump type	Variable displacement pump
lydraulic flow	116 l/min
lydraulic Pressure	275 bar
ank capacities	
ngine oil	111
uel tank	130
loise and vibration	
loise at driving position (LpA)	68 dB
loise to environment (LwA)	106 dB
fibration on hands/arms	< 2.50 m/s²
Miscellaneous	
Steering wheels (front / rear)	2/2
Controls	2 Joysticks
Cab certification	Cabin ROPS - FOPS level 2
Attachment recognition system (E-Reco)	Standard

MRT-X 1645 - Dimensional drawing





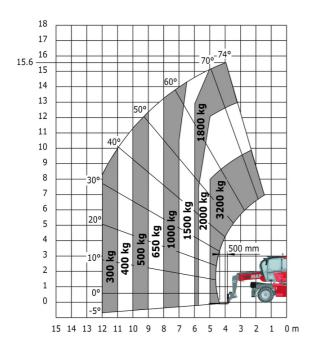


Other data	
Length of frame	
Wheelbase	
Ground clearance	
Counterweight offset (turret at 90Ű)	
Tilt-up angle	
Tilt-down angle	
Overall length at stabilisers	
External turning radius (over tyres)	
Overall width with stabilisers extended	
Overall height	
Ground clearance under front tires on stabilizers	

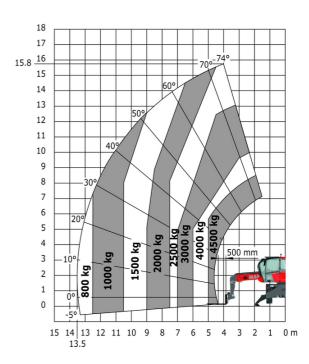
	Metric
l14	4.67 m
у	2.43 m
m4	0.37 m
a7	2.50 m
a4	12 °
a5	105 °
l12	4.41 m
Wa1	3.92 m
b7	4.01 m
h17	3.04 m
m5	0.18 m

MRT-X 1645 - Load chart

Machine on tires with forks Metric

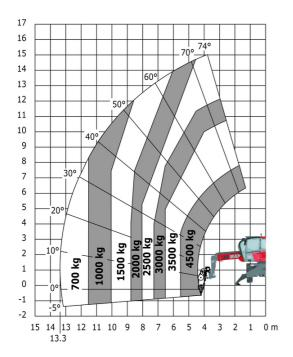


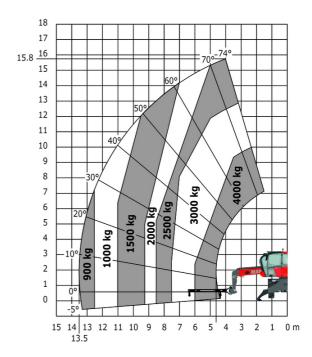
Machine on lowered stabilisers with forks Metric



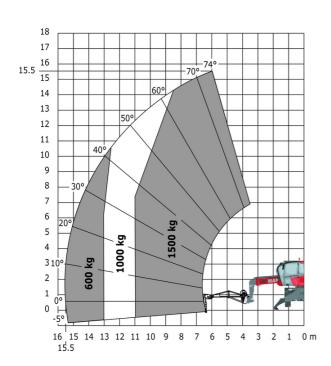
Machine on lowered stabilisers with winch 5000 kg Metric

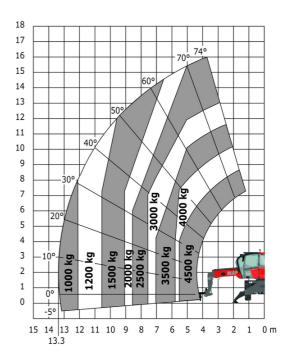
Machine on lowered stabilisers with 4000 kg jib (Metric)



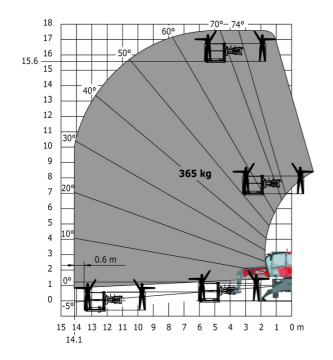


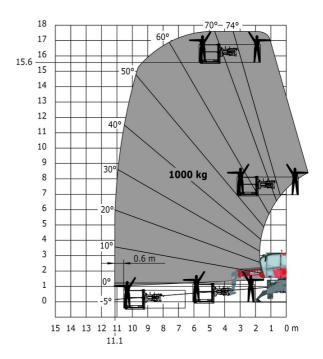
Machine on lowered stabilisers with 1500 kg jib with winch Machine on lowered stabilisers with hook 5000 kg (Metric) (Metric)





Machine on lowered stabilisers with 365 kg platform Metric Machine on lowered stabilisers with 1000 kg platform Metric Metric









Head Office

B.P. 249 - 430 rue de l'Aubinière 44150 Ancenis Cedex - France Tel: +33 (0)2 40 09 10 11 - Fax: +33 (0)2 40 09 10 97 www.manitou.com



This publication provides a description of the configuration versions and options for Manitou products, which may differ for equipment. The equipment presented in this brochure may be part of a series, as an option, or it may not be available, depending on the versions. Manitou reserves the right, at any time and without notice, to amend the specifications described and represented. The specifications provided do not bind the manufacturer. For more details, please contact your Manitou agent. This is not a contractually binding document. The presentation of the products is not contractually binding. List of specifications non-exhaustive. The logos as well as the visual identity of the company are owned by Manitou and cannot be used without authorisation. All rights reserved. The photos and diagrams contained in this brochure are only provided for consultation and information purposes.

MANITOU BF SA - Limited company with board of directors - Share capital: 39,668,399 euros - 857 802 508 RCS Nantes