Technical sheet :

MRT-X 1645

VISION





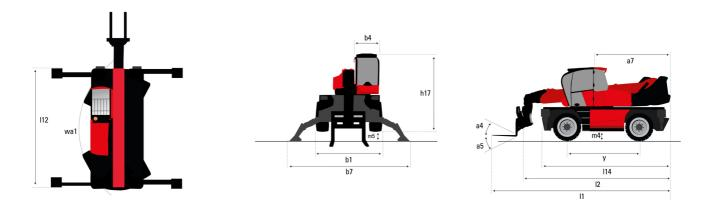
| MRT-X 1645 | Created on Ma | y 3, 2024 at | 1:16:53 AM UTC |
|------------|---------------|--------------|----------------|

Metric 4500 kg 15.80 m 13.50 m

| | mrt-x1645 Created on May |
|---|--------------------------|
| Capacities | |
| Max. capacity | |
| Max. lifting height | |
| Max. outreach | |
| Weight and dimensions | |
| Overall length (with forks) | 1 |
| Length to face of forks | 12 |
| Overall width | b1 |
| Overall height | h17 |
| Overall cab width | b4 |
| Ground clearance | m4 |
| Wheelbase | у |
| Tilt-up angle | a4 |
| Tilt-down angle | а5 |
| Turret rotation | |
| Overall weight | |
| Forks length / width / section | l/e/s 1200 r |
| Wheels | |
| Standard tires | |
| Drive wheels (front / rear) | |
| Steering mode | 2 wheel ste |
| Stabilisers | |
| Stabs Type | |
| Controls with stabs | Stabs Comma |
| Engine | |
| Engine brand | |
| Engine norm | |
| Engine model | |
| I.C. Engine power rating / Power | |
| Max. torque / Engine rotation (min) | 46 |
| Number of cylinders - Capacity of cylinders | |
| Engine cooling system | |
| Electric circuit | |
| Number of batteries / Battery voltage | |
| 12V Battery capacity | |
| Battery starting current | |
| Transmission | |
| Transmission type | |
| Number of gears (forward / reverse) | |
| Max. travel speed | |
| Drawbar pull | |
| Parking brake | Automat |
| | Oil-immersed m |
| Service brake | on mineraed in |
| Performances | |
| Gradeability (laden / unladen) | 4 |
| Hydraulics | |
| Hydraulic pump type | Variab |
| Hydraulic flow | |
| Hydraulic Pressure | |
| Tank capacities | |
| Engine oil | |
| Hydraulic oil | |
| Fuel tank | |
| Noise and vibration | |
| Noise at driving position (LpA) | |
| Noise to environment (LwA) | |
| Vibration to whole hand/arm | |
| Miscellaneous | |
| Steering wheels (front / rear) | |
| Controls | |
| Safety cab homologation | ROF |
| | |

| 7.58 m |
|--|
| 6.38 m |
| 2.42 m 3.04 m |
| 0.96 m |
| 0.37 m |
| 2.43 m |
| 12 ° |
| 105 ° |
| 400 ° |
| 13305 kg |
| 1200 mm x 125 mm x 50 mm |
| 405/70.00 |
| 405/70-20 |
| 2/2 |
| 2 wheel steer, 4 wheel steer, Crab mode |
| Wing Type |
| Stabs Commands Individual or Simultaneous |
| Deute |
| Deutz |
| Stage IIIA TCD 3.6 L4 |
| 116 Hp / 85 kW |
| 460 Nm @ 1600 rpm |
| 4 - 3620 cm ³ |
| Water cooled |
| |
| 2 x 12 V |
| 120 Ah |
| (EN)850 A |
| Understatio |
| Hydrostatic 2 / 2 |
| 40 km/h |
| 9700 daN |
| Automatic negative parking brake |
| Oil-immersed multi-discs braking on front & rear |
| axles |
| 46.60 % / 50.90 % |
| 40.00 % / 30.90 % |
| Variable displacement pump |
| 116 l/min |
| 275 bar |
| 111 |
| 111 |
| 144 1 |
| 1301 |
| 68 dB |
| 106 dB |
| < 2.50 m/s² |
| 2/2 |
| • |
| 2 Joysticks ROPS - FOPS level 2 cab |
| Standard |
| |

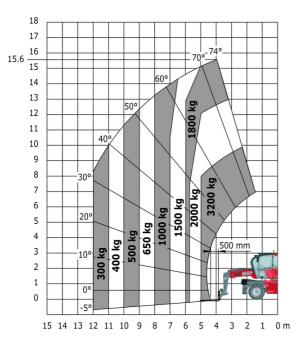
MRT-X 1645 - Dimensional drawing



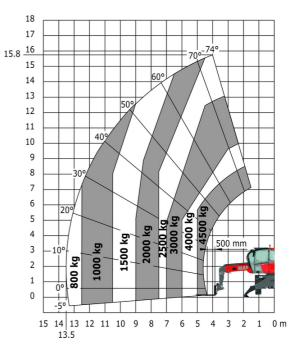
| Other data | | Metric |
|---|-----|--------|
| Length of frame | 114 | 4.67 m |
| Wheelbase | у | 2.43 m |
| Ground clearance | m4 | 0.37 m |
| Counterweight offset (turret at 90°) | а7 | 2.50 m |
| Tilt-up angle | a4 | 12 ° |
| Tilt-down angle | a5 | 105 ° |
| Overall length at stabilisers | 112 | 4.41 m |
| External turning radius (over tyres) | Wa1 | 3.92 m |
| Overall width with stabilisers extended | b7 | 4.01 m |
| Overall height | h17 | 3.04 m |
| Ground clearance under front tires on stabilizers | m5 | 0.18 m |

MRT-X 1645 - Load chart

Machine on tyres with forks Metric

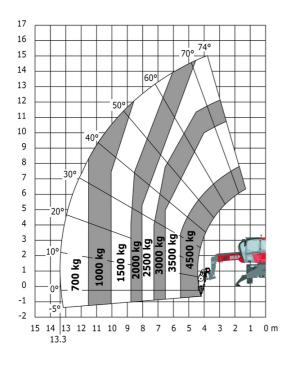


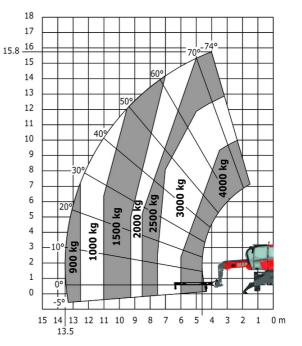
Machine on lowered stabilisers with forks Metric



Machine on lowered stabilisers with winch 5000 kg Metric

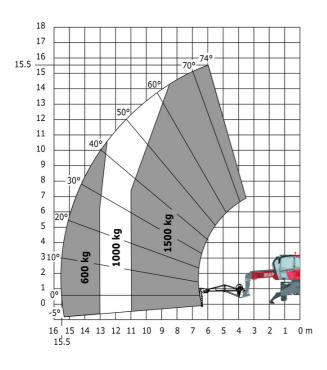
Machine on lowered stabilisers with 4000 kg jib (Metric)

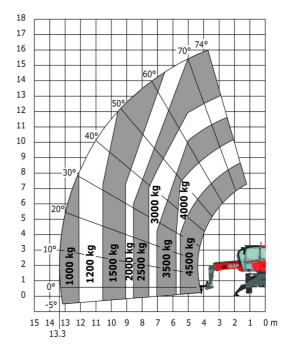




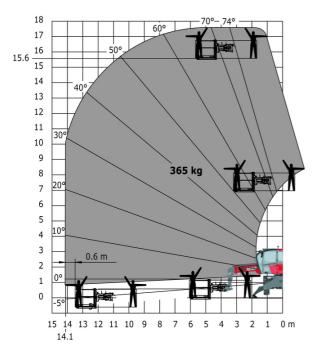
Machine on lowered stabilisers with 1500 kg jib with wincl (Metric)

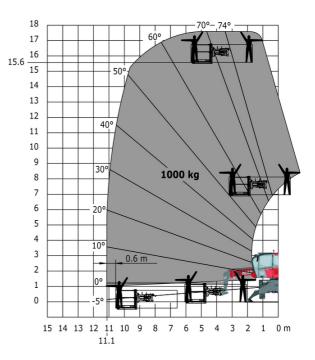
Machine on lowered stabilisers with 1500 kg jib with winch Machine on lowered stabilisers with hook 5000 kg (Metric)





Machine on lowered stabilisers with 365 kg platform Metric Machine on lowered stabilisers with 1000 kg platform Metric







Head Office B.P. 249 - 430 rue de l'Aubinière 44150 Ancenis Cedex - France Tel: +33 (0)2 40 09 10 11 - Fax: +33 (0)2 40 09 10 97 www.manitou.com



This publication provides a description of the configuration versions and options for Manitou products, which may differ for equipment. The equipment presented in this brochure may be part of a series, as an option, or it may not be available, depending on the versions. Manitou reserves the right, at any time and without notice, to amend the specifications described and represented. The specifications provided do not bind the manufacturer. For more details, please contact your Manitou agent. This is not a contractually binding document. The presentation of the products is not contractually binding. List of specifications non-exhaustive. The logos as well as the visual identity of the company are owned by Manitou and cannot be used without authorisation. All rights reserved. The photos and diagrams contained in this brochure are only provided for consultation and information purposes.

MANITOU BF SA - Limited company with board of directors - Share capital: 39,668,399 euros - 857 802 508 RCS Nantes