Technical sheet:

# **MRT-X 1645**

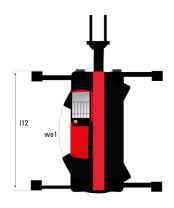
### **VISION**

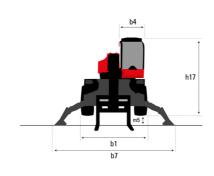


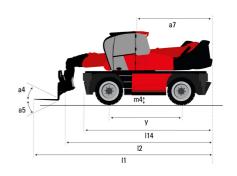


Capacities	Metric
fax. capacity	4500 kg
ax. lifting height	15.80 m
lax. outreach	13.50 m
eight and dimensions	
verall length (with forks)	I1 7.58 m
ength to face of forks	l2 6.38 m
verall width	b1 2.42 m
verall height	h17 3.04 m
verall cab width	b4 0.96 m
round clearance	m4 0.37 m
heelbase	y 2.43 m
ilt-up angle	a4 12 °
It-down angle	a5 105°
urret rotation	400 °
verall weight	13305 kg
•	
orks length / width / section	I / e / s 1200 mm x 125 mm x 50 mm
heels	105/70 02
andard tires	405/70-20
rive wheels (front / rear)	2/2
teering mode	2 wheel steer, 4 wheel steer, Crab mod
tabilisers tabilisers	
tabs Type	Wing Type
ontrols with stabs	Stabs Commands Individual or Simultane
ngine	
ngine brand	Deutz
ngine norm	Stage IIIA
ngine model	TCD 3.6 L4
C. Engine power rating / Power	116 Hp / 85 kW
ax. torque / Engine rotation (min)	460 Nm @ 1600 rpm
umber of cylinders - Capacity of cylinders	4 - 3620 cm <sup>3</sup>
ngine cooling system	Water cooled
lectric circuit	
umber of batteries / Battery voltage	2 x 12 V
2V Battery capacity	120 Ah
attery starting current	(EN)850 A
ransmission	(LIV)050 A
	Liudeantatio
ransmission type	Hydrostatic
umber of gears (forward / reverse)	2/2
ax. travel speed	40 km/h
rawbar pull	9700 daN
arking brake	Automatic negative parking brake
ervice brake	Oil-immersed multi-discs braking on front axles
erformances	GAICS
	AC CO % / FO OO %
radeability (laden / unladen)	46.60 % / 50.90 %
ydraulics	
ydraulic pump type	Variable displacement pump
ydraulic flow	116 l/min
ydraulic Pressure	275 bar
ank capacities	
ngine oil	111
ydraulic oil	144 I
uel tank	130
oise and vibration	
oise at driving position (LpA)	68 dB
pise to environment (LwA)	106 dB
bration to whole hand/arm	< 2.50 m/s²
iscellaneous	
teering wheels (front / rear)	2/2
ontrols	2 Joysticks
afety cab homologation	ROPS - FOPS level 2 cab
ttachment recognition system (E-Reco)	Standard

## MRT-X 1645 - Dimensional drawing







ther data	
ength of frame	
/heelbase	
round clearance	
counterweight offset (turret at 90°)	
ilt-up angle	
ilt-down angle	
verall length at stabilisers	
External turning radius (over tyres)	
Overall width with stabilisers extended	
verall height	
round clearance under front tires on stabilizers	

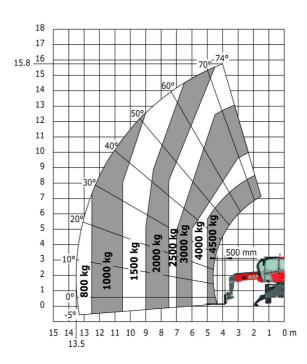
	Metric
l14	4.67 m
у	2.43 m
m4	0.37 m
a7	2.50 m
a4	12 °
a5	105 °
l12	4.41 m
Wa1	3.92 m
b7	4.01 m
h17	3.04 m
m5	0.18 m

### MRT-X 1645 - Load chart

## Machine on tyres with forks Metric

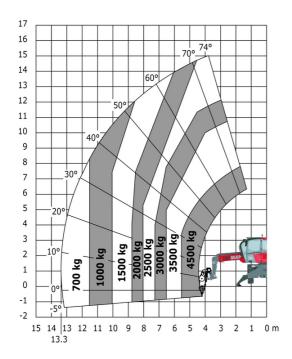
### 18 17 16 15.6 15 14 13 12 10 8 2000 kg 1500 kg 6 1000 kg 5 650 kg 400 kg 300 kg 3 10° 15 14 13 12 11 10 9 8 7 6 5 4 3 2 1 0 m

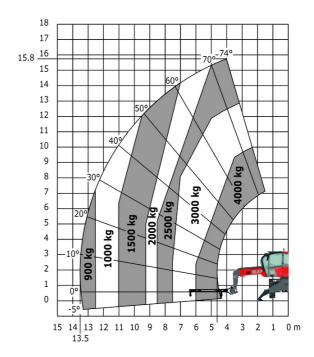
## Machine on lowered stabilisers with forks Metric



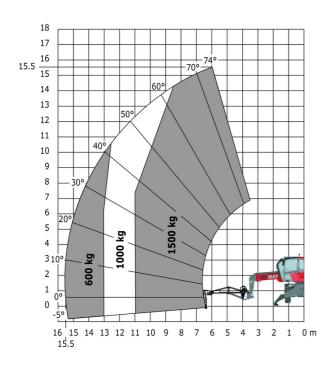
Machine on lowered stabilisers with winch 5000 kg Metric

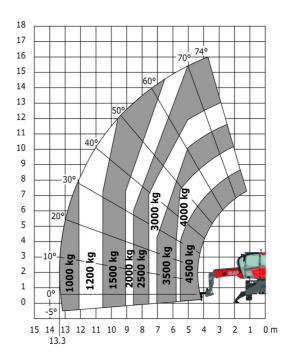
Machine on lowered stabilisers with 4000 kg jib (Metric)



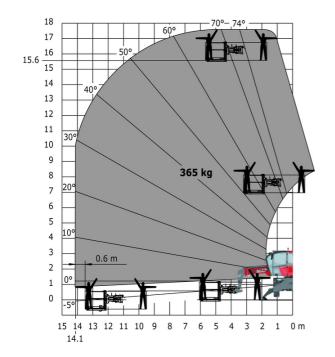


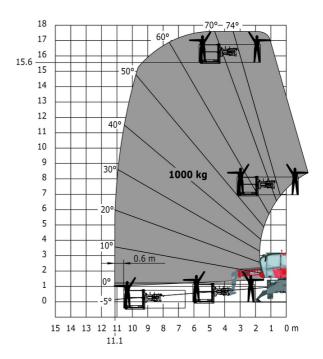
Machine on lowered stabilisers with 1500 kg jib with winch Machine on lowered stabilisers with hook 5000 kg (Metric) (Metric)





# Machine on lowered stabilisers with 365 kg platform Metric Machine on lowered stabilisers with 1000 kg platform Metric Metric









#### **Head Office**

B.P. 249 - 430 rue de l'Aubinière 44150 Ancenis Cedex - France Tel: +33 (0)2 40 09 10 11 - Fax: +33 (0)2 40 09 10 97 www.manitou.com



This publication provides a description of the configuration versions and options for Manitou products, which may differ for equipment. The equipment presented in this brochure may be part of a series, as an option, or it may not be available, depending on the versions. Manitou reserves the right, at any time and without notice, to amend the specifications described and represented. The specifications provided do not bind the manufacturer. For more details, please contact your Manitou agent. This is not a contractually binding document. The presentation of the products is not contractually binding. List of specifications non-exhaustive. The logos as well as the visual identity of the company are owned by Manitou and cannot be used without authorisation. All rights reserved. The photos and diagrams contained in this brochure are only provided for consultation and information purposes.

MANITOU BF SA - Limited company with board of directors - Share capital: 39,668,399 euros - 857 802 508 RCS Nantes