Technical sheet:

# **MRT-X 1845**

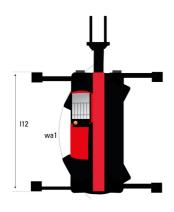
#### **VISION**

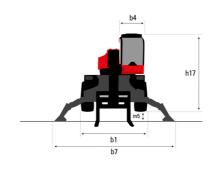


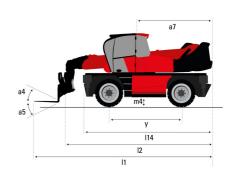


	mrt-x 1845 Created on August 1, 2025 at 7:38 PM
Capacities	Metric
Max. capacity	4500 kg
Max. lifting height	18 m
Maximum outreach	15.20 m
Weight and dimensions	
Overall length (with forks)	I1 7.26 m
Length to face of forks	12 6.06 m
Overall width	b1 2.42 m
Overall height	h17 3.04 m
Overall cab width	b4 0.96 m
Ground clearance	m4 0.37 m
Wheelbase	y 2.43 m
Filt-up angle	a4 10 °
Filt-down angle	a5 107 °
Furret rotation	400 °
Overall weight	14100 kg
Forks length / width / section	I / e / s 1200 mm x 125 mm x 50 mm
Wheels	1/C/3
Standard tires	405/70-20
Drive wheels (front / rear)	2/2
Steering mode	2 wheel steer, 4 wheel steer, Crab mode
Stabilisers	Z Wileel Steel, 4 Wileel Steel, Clab House
Stabilizers Type	Wing Type
Controls with stabs	Stabs Commands Individual or Simultaneo
Engine	Stabs Commands individual of Simultaneo
	Doub
Engine brand	Deutz
Engine norm	Stage IIIA
Engine model	TCD 3.6 L4
I.C. Engine power rating / Power	116 Hp / 85 kW
Max. torque / Engine rotation (min)	460 Nm @ 1600 rpm
Number of cylinders - Capacity of cylinders	4 - 3620 cm <sup>3</sup>
Engine cooling system	Water cooled
Electric circuit	0. 40 //
Number of batteries / Battery voltage	2 x 12 V
12V Battery capacity	120 Ah
Battery starting current	(EN)850 A
Transmission	
Transmission type	Hydrostatic
Number of gears (forward / reverse)	2/2
Drawbar pull	9700 daN
Parking brake	Automatic negative parking brake
Service brake	Oil-immersed multi-discs braking on front & axles
Performances	dxics
Gradeability (laden / unladen)	46.60 % / 50.90 %
Hydraulics	40.00 % / 50.70 %
	Variable displacement pump
Hydraulic pump type Hydraulic flow	vanabie dispiacement pump 116 l/min
•	275 bar
Hydraulic Pressure	Z/a yar
Tank capacities	111
Engine oil	
Fuel tank	130 l
Noise and vibration	
Noise at driving position (LpA)	68 dB
Noise to environment (LwA)	106 dB
Vibration on hands/arms	< 2.50 m/s²
Miscellaneous	
Steering wheels (front / rear)	2/2
Controls	2 Joysticks
Cab certification	Cabin ROPS - FOPS level 2
Attachment recognition system (E-Reco)	Standard

## MRT-X 1845 - Dimensional drawing








Other data	
Length of frame	
Wheelbase	
Ground clearance	
Counterweight offset (turret at 90Ű)	
Tilt-up angle	
Tilt-down angle	
Overall length at stabilisers	
External turning radius (over tyres)	
Overall width with stabilisers extended	
Overall height	
Ground clearance under front tires on stabilizers	

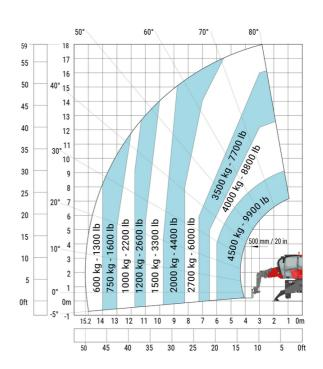
	Metric
l14	4.67 m
у	2.43 m
m4	0.37 m
a7	2.50 m
a4	10 °
a5	107 °
l12	4.41 m
Wa1	3.92 m
b7	4.01 m
h17	3.04 m
m5	0.18 m

## MRT-X 1845 - Load chart

#### Machine on tires with forks Metric

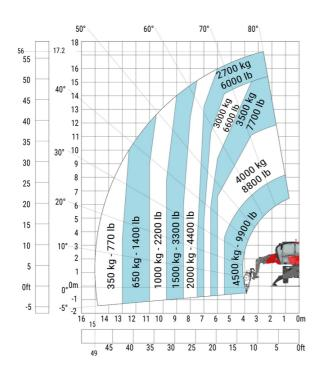


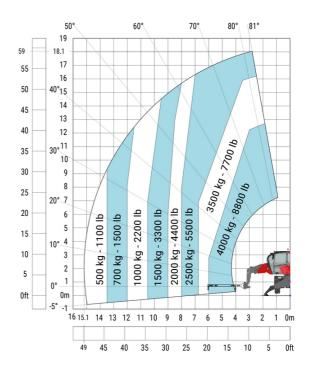
## Machine on lowered stabilisers with forks Metric



Machine on lowered stabilisers with winch 5000 kg Metric


Machine on lowered stabilisers with 4000 kg jib (Metric)

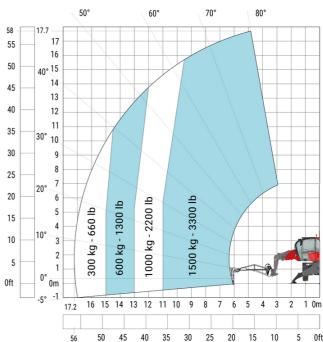




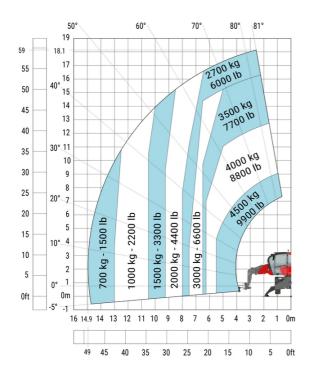
Machine on lowered stabilisers with 1500 kg jib with winch Machine on lowered stabilisers with extensible jib with (Metric)

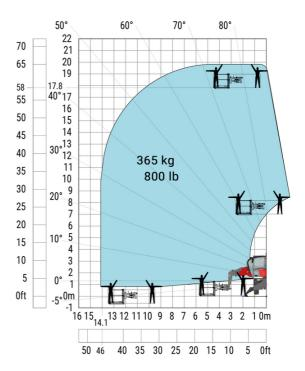
winch (Metric)



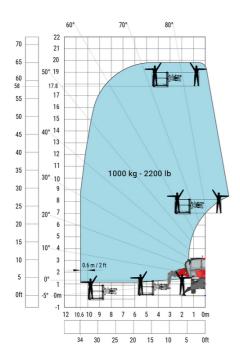


Machine on lowered stabilisers with hook 5000 kg (Metric) Machine on lowered stabilisers with 365 kg platform Metric





Machine on lowered stabilisers with 1000 kg platform Metric







#### **Head Office**

B.P. 249 - 430 rue de l'Aubinière 44150 Ancenis Cedex - France Tel: +33 (0)2 40 09 10 11 - Fax: +33 (0)2 40 09 10 97 www.manitou.com



This publication provides a description of the configuration versions and options for Manitou products, which may differ for equipment. The equipment presented in this brochure may be part of a series, as an option, or it may not be available, depending on the versions. Manitou reserves the right, at any time and without notice, to amend the specifications described and represented. The specifications provided do not bind the manufacturer. For more details, please contact your Manitou agent. This is not a contractually binding document. The presentation of the products is not contractually binding. List of specifications non-exhaustive. The logos as well as the visual identity of the company are owned by Manitou and cannot be used without authorisation. All rights reserved. The photos and diagrams contained in this brochure are only provided for consultation and information purposes.

MANITOU BF SA - Limited company with board of directors - Share capital: 39,668,399 euros - 857 802 508 RCS Nantes