Technical sheet:

# **MRT-X 1845**

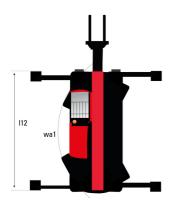
#### **VISION**

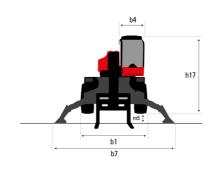


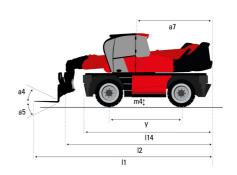


|                                             | mrt-x 1845 Created on August 1, 2025 at 6:14 Pt   |
|---------------------------------------------|---------------------------------------------------|
| Capacities                                  | Metric                                            |
| Max. capacity                               | 4500 kg                                           |
| Max. lifting height                         | 18 m                                              |
| Maximum outreach                            | 15.20 m                                           |
| Weight and dimensions                       |                                                   |
| Overall length (with forks)                 | I1 7.26 m                                         |
| Length to face of forks                     | l2 6.06 m                                         |
| Overall width                               | b1 2.42 m                                         |
| Overall height                              | h17 3.04 m                                        |
| Overall cab width                           | b4 0.96 m                                         |
| Ground clearance                            | m4 0.37 m                                         |
| Wheelbase                                   | y 2.43 m                                          |
| Filt-up angle                               | a4 10 °                                           |
| Filt-down angle                             | a5 107°                                           |
| Furret rotation                             | 400 °                                             |
| Overall weight                              | 14100 kg                                          |
| Forks length / width / section              | I / e / s 1200 mm x 125 mm x 50 mm                |
| Wheels                                      | 17 67 3 1200 11111 X 120 11111 X 00 11111         |
| Standard tires                              | 405/70-20                                         |
| Drive wheels (front / rear)                 | 2/2                                               |
| Steering mode                               | 2 wheel steer, 4 wheel steer, Crab mode           |
| Stabilisers                                 | Z Wilcel Steel, 4 Wilcel Steel, Glab Hilloud      |
| Stabilizers Type                            | Wing Type                                         |
| Controls with stabs                         | Stabs Commands Individual or Simultaneo           |
| Engine                                      | Stabs Commands individual of simultaneo           |
|                                             | Doute                                             |
| Engine brand                                | Deutz                                             |
| Engine norm                                 | Stage IIIA                                        |
| Engine model                                | TCD 3.6 L4                                        |
| I.C. Engine power rating / Power            | 116 Hp / 85 kW                                    |
| Max. torque / Engine rotation (min)         | 460 Nm @ 1600 rpm                                 |
| Number of cylinders - Capacity of cylinders | 4 - 3620 cm³                                      |
| Engine cooling system                       | Water cooled                                      |
| Electric circuit                            | 0. 401                                            |
| Number of batteries / Battery voltage       | 2 x 12 V                                          |
| 12V Battery capacity                        | 120 Ah                                            |
| Battery starting current                    | (EN)850 A                                         |
| Transmission                                |                                                   |
| Transmission type                           | Hydrostatic                                       |
| Number of gears (forward / reverse)         | 2/2                                               |
| Drawbar pull                                | 9700 daN                                          |
| Parking brake                               | Automatic negative parking brake                  |
| Service brake                               | Oil-immersed multi-discs braking on front & axles |
| Performances                                | dates                                             |
| Gradeability (laden / unladen)              | 46.60 % / 50.90 %                                 |
| Hydraulics                                  | 40.00 % / 30.50 %                                 |
| Hydraulic pump type                         | Variable displacement pump                        |
| нуdraulic pump type<br>Hydraulic flow       | vanabie displacement pump<br>116 l/min            |
| Hydraulic now                               | 275 bar                                           |
|                                             | 273 Dal                                           |
| Tank capacities                             | 111                                               |
| Engine oil                                  |                                                   |
| Fuel tank                                   | 130 l                                             |
| Noise and vibration                         | (0.40                                             |
| Noise at driving position (LpA)             | 68 dB                                             |
| Noise to environment (LwA)                  | 106 dB                                            |
| Vibration on hands/arms                     | < 2.50 m/s²                                       |
| Miscellaneous                               |                                                   |
| Steering wheels (front / rear)              | 2/2                                               |
| Controls                                    | 2 Joysticks                                       |
| Cab certification                           | Cabin ROPS - FOPS level 2                         |
| Attachment recognition system (E-Reco)      | Standard                                          |

## MRT-X 1845 - Dimensional drawing








| ther data                                        |
|--------------------------------------------------|
| ength of frame                                   |
| /heelbase                                        |
| round clearance                                  |
| ounterweight offset (turret at 90°)              |
| ilt-up angle                                     |
| ilt-down angle                                   |
| verall length at stabilisers                     |
| xternal turning radius (over tyres)              |
| verall width with stabilisers extended           |
| verall height                                    |
| round clearance under front tires on stabilizers |

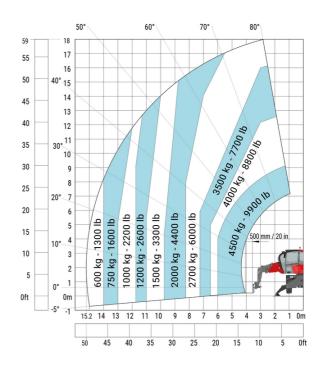
|     | Metric |
|-----|--------|
| 114 | 4.67 m |
| у   | 2.43 m |
| m4  | 0.37 m |
| a7  | 2.50 m |
| a4  | 10 °   |
| a5  | 107 °  |
| l12 | 4.41 m |
| Wa1 | 3.92 m |
| b7  | 4.01 m |
| h17 | 3.04 m |
| m5  | 0.18 m |

## MRT-X 1845 - Load chart

## Machine on tires with forks Metric

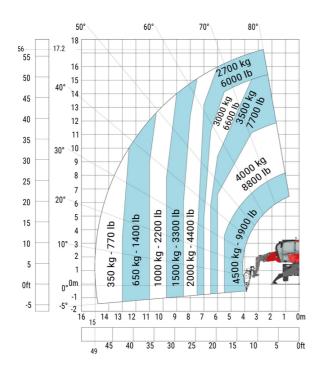


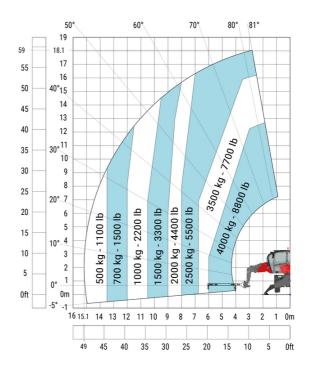
## Machine on lowered stabilisers with forks Metric



Machine on lowered stabilisers with winch 5000 kg Metric

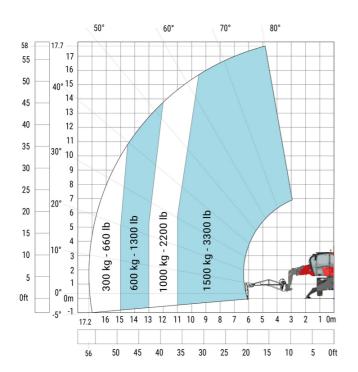
Machine on lowered stabilisers with 4000 kg jib (Metric)






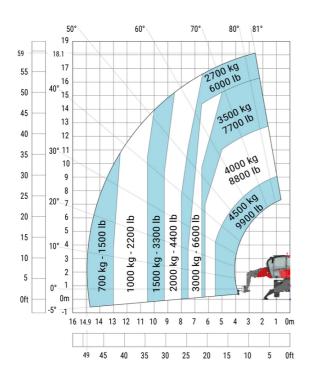
Machine on lowered stabilisers with 1500 kg jib with winch Machine on lowered stabilisers with extensible jib with (Metric)

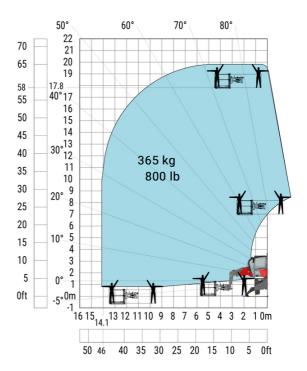
winch (Metric)



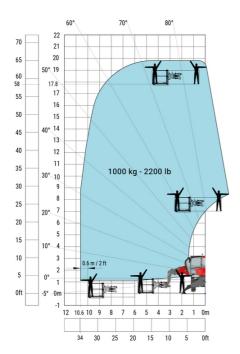


Machine on lowered stabilisers with hook 5000 kg (Metric) Machine on lowered stabilisers with 365 kg platform Metric





Machine on lowered stabilisers with 1000 kg platform Metric







#### **Head Office**

B.P. 249 - 430 rue de l'Aubinière 44150 Ancenis Cedex - France Tel: +33 (0)2 40 09 10 11 - Fax: +33 (0)2 40 09 10 97 www.manitou.com



This publication provides a description of the configuration versions and options for Manitou products, which may differ for equipment. The equipment presented in this brochure may be part of a series, as an option, or it may not be available, depending on the versions. Manitou reserves the right, at any time and without notice, to amend the specifications described and represented. The specifications provided do not bind the manufacturer. For more details, please contact your Manitou agent. This is not a contractually binding document. The presentation of the products is not contractually binding. List of specifications non-exhaustive. The logos as well as the visual identity of the company are owned by Manitou and cannot be used without authorisation. All rights reserved. The photos and diagrams contained in this brochure are only provided for consultation and information purposes.

MANITOU BF SA - Limited company with board of directors - Share capital: 39,668,399 euros - 857 802 508 RCS Nantes