Technical sheet :

MRT-X 1845

VISION



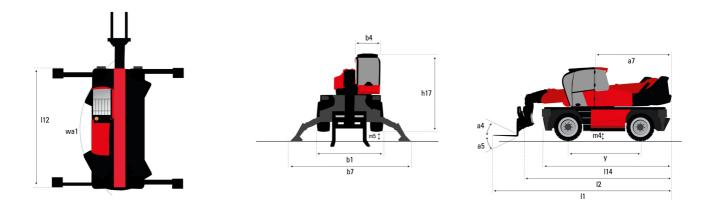


MRT-X 1845	Created on Ma	v 3	2024 at	9.29.31	PM LITC
MRI-A 1043	Greated off Ma	y J	, 202 4 ai	9.29.01	1101010

	MRT-X 1845 (Created on May 3, 2024 at 9:29:31
Capacities		Metric
Max. capacity		4500 kg
Max. lifting height		18 m
Max. outreach		15.20 m
Weight and dimensions		
Overall length (with forks)	1	7.26 m
Length to face of forks	12	6.06 m
Overall width	b1	2.42 m
Overall height	h17	3.04 m
Overall cab width	b4	0.96 m
Ground clearance	m4	0.37 m
Wheelbase	у	2.43 m
Tilt-up angle	a4	10 °
Tilt-down angle	a5	107 °
Turret rotation		400 °
Overall weight		14100 kg
Forks length / width / section	l / e / s	1200 mm x 125 mm x 50 mm
Wheels		
Standard tires		405/70-20
Drive wheels (front / rear)		2/2
Steering mode		2 wheel steer, 4 wheel steer, Crab me
Stabilisers		
Stabs Type		Wing Type
Controls with stabs		Stabs Commands Individual or Simultar
Engine		
Engine brand		Deutz
Engine norm		Stage IIIA
Engine model		TCD 3.6 L4
I.C. Engine power rating / Power		116 Hp / 85 kW
Max. torque / Engine rotation (min)		460 Nm @ 1600 rpm
Number of cylinders - Capacity of cylinders		4 - 3620 cm ³
Engine cooling system		Water cooled
Electric circuit		
Number of batteries / Battery voltage		2 x 12 V
12V Battery capacity		120 Ah
Battery starting current		(EN)850 A
Transmission		(
Transmission type		Hydrostatic
Number of gears (forward / reverse)		2/2
Drawbar pull		9700 daN
Parking brake		Automatic negative parking brake
		Oil-immersed multi-discs braking on from
Service brake		axles
Performances		
Gradeability (laden / unladen)		46.60 % / 50.90 %
Hydraulics		
Hydraulic pump type		Variable displacement pump
Hydraulic flow		116 l/min
Hydraulic Pressure		275 bar
Tank capacities		
Engine oil		11
Hydraulic oil		144 I
Fuel tank		130 l
Noise and vibration		
Noise at driving position (LpA)		68 dB
Noise to environment (LwA)		106 dB
Vibration to whole hand/arm		< 2.50 m/s ²
Miscellaneous		
Steering wheels (front / rear)		2/2
Controls		2 Joysticks
Safety cab homologation		ROPS - FOPS level 2 cab
Attachment recognition system (E-Reco)		Standard
		otandata

Metric				
4500 kg				
18 m				
15.20 m				
7.26 m				
6.06 m				
2.42 m				
3.04 m				
0.96 m				
0.37 m				
2.43 m				
10 °				
107 °				
400 °				
14100 kg				
1200 mm x 125 mm x 50 mm				
405/70-20				
2 / 2				
2 wheel steer, 4 wheel steer, Crab mode				
Wing Type				
Stabs Commands Individual or Simultaneous				
Deutz				
Stage IIIA				
TCD 3.6 L4				
116 Hp / 85 kW				
460 Nm @ 1600 rpm				
4 - 3620 cm ³				
Water cooled				
2 x 12 V				
120 Ah				
(EN)850 A				
Hydrostatic				
2 / 2				
9700 daN				
Automatic negative parking brake				
Oil-immersed multi-discs braking on front & rear				
axles				

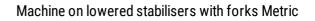
MRT-X 1845 - Dimensional drawing

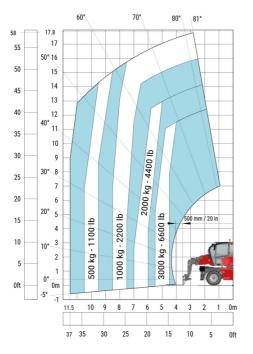


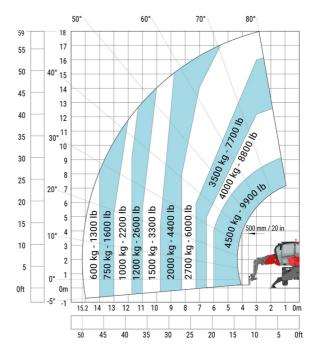
Other data		Metric
Length of frame	114	4.67 m
Wheelbase	у	2.43 m
Ground clearance	m4	0.37 m
Counterweight offset (turret at 90°)	а7	2.50 m
Tilt-up angle	a4	10 °
Tilt-down angle	a5	107 °
Overall length at stabilisers	112	4.41 m
External turning radius (over tyres)	Wa1	3.92 m
Overall width with stabilisers extended	b7	4.01 m
Overall height	h17	3.04 m
Ground clearance under front tires on stabilizers	m5	0.18 m

MRT-X 1845 - Load chart

Machine on tyres with forks Metric

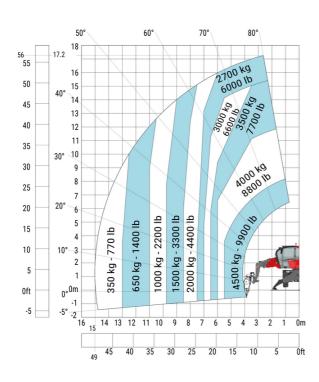


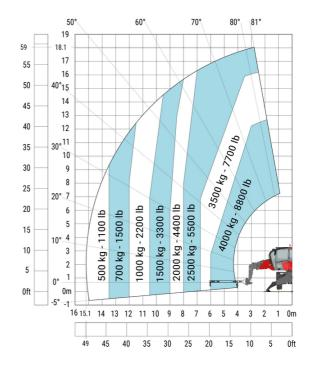




Machine on lowered stabilisers with winch 5000 kg Metric


Machine on lowered stabilisers with 4000 kg jib (Metric)

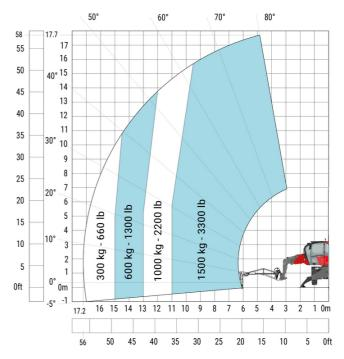




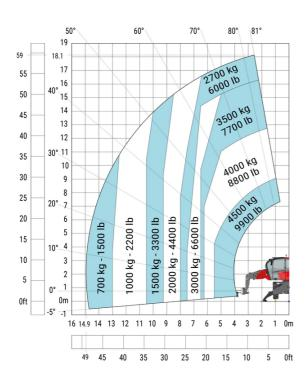
(Metric)

Machine on lowered stabilisers with 1500 kg jib with winch Machine on lowered stabilisers with extensible jib with winch (Metric)

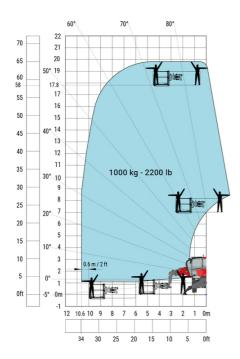


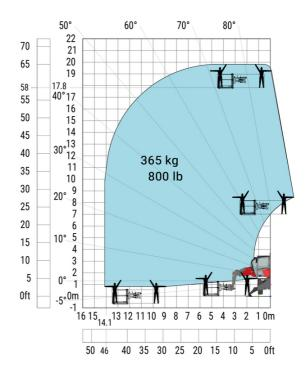


Machine on lowered stabilisers with hook 5000 kg (Metric) Machine on lowered stabilisers with 365 kg platform Metric



Machine on lowered stabilisers with 1000 kg platform Metric







Head Office B.P. 249 - 430 rue de l'Aubinière 44150 Ancenis Cedex - France Tel: +33 (0)2 40 09 10 11 - Fax: +33 (0)2 40 09 10 97 www.manitou.com



This publication provides a description of the configuration versions and options for Manitou products, which may differ for equipment. The equipment presented in this brochure may be part of a series, as an option, or it may not be available, depending on the versions. Manitou reserves the right, at any time and without notice, to amend the specifications described and represented. The specifications provided do not bind the manufacturer. For more details, please contact your Manitou agent. This is not a contractually binding document. The presentation of the products is not contractually binding. List of specifications non-exhaustive. The logos as well as the visual identity of the company are owned by Manitou and cannot be used without authorisation. All rights reserved. The photos and diagrams contained in this brochure are only provided for consultation and information purposes.

MANITOU BF SA - Limited company with board of directors - Share capital: 39,668,399 euros - 857 802 508 RCS Nantes