Technical sheet:

MRT-X 1845

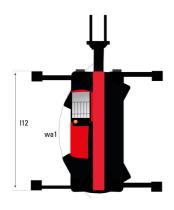
VISION

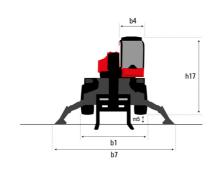


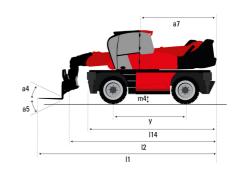


	MRT-X 1845 Created on 4 May 20	on 4 May 2024 at 19:50:54 L	
Capacities	Metric	;	
Max. capacity	4500 k		
Max. lifting height	18 m		
Max. outreach	15.20		
Weight and dimensions			
Overall length (with forks)	l1 7.26 n	n	
Length to face of forks	l2 6.06 n		
Overall width	b1 2.42 n		
Overall height	h17 3.04 n		
Overall cab width	b4 0.96 n		
Ground clearance	m4 0.37 m		
Wheelbase	y 2.43 n		
Tilt-up angle	a4 10°	.1	
	a5 107°		
Till-down angle			
Turret rotation	400°		
Overall weight	14100		
Forks length / width / section	I / e / s 1200 mm x 125 n	nm x 50 mm	
Wheels		00	
Standard tires	405/70-		
Drive wheels (front / rear)	2/2		
Steering mode	2 wheel steer, 4 wheel	steer, Crab mode	
Stabilisers			
Stabs Type	Wing Ty	pe	
Controls with stabs	Stabs Commands Individ	ual or Simultaneous	
Engine			
Engine brand	Deutz	!	
Engine norm	Stage II	IA	
Engine model	TCD 3.6	L4	
I.C. Engine power rating / Power	116 Hp / 8	5 kW	
Max. torque / Engine rotation (min)	460 Nm @ 10	500 rpm	
Number of cylinders - Capacity of cylinders	4 - 3620	cm³	
Engine cooling system	Water co	oled	
Electric circuit			
Number of batteries / Battery voltage	2 x 12	V	
12V Battery capacity	120 A		
Battery starting current	(EN)850		
Transmission	(=1)		
Transmission type	Hydrosta	atic	
Number of gears (forward / reverse)	2/2		
Drawbar pull	9700 da		
Parking brake	Automatic negative		
raiking blake	Oil-immersed multi-discs t		
Service brake	axles		
Performances			
Gradeability (laden / unladen)	46.60 % / 5	0.90 %	
Hydraulics			
Hydraulic pump type	Variable displace	ement pump	
Hydraulic flow	116 l/m	nin	
Hydraulic Pressure	275 ba	ar	
Tank capacities			
Engine oil	111		
Hydraulic oil	144		
- Tuel tank	130		
loise and vibration			
Noise at driving position (LpA)	68 dE	3	
Noise to environment (LwA)	106 dl		
(ibration to whole hand/arm	< 2.50 m		
Miscellaneous	₹ 2.50 П	,, 5	
	2/2		
Steering wheels (front / rear)			
Controls Safety cab homologation	2 Joystic ROPS - FOPS Ie		
Saleiv can nomonodation	RUBS - FUBS I	ever Z CaD	

MRT-X 1845 - Dimensional drawing





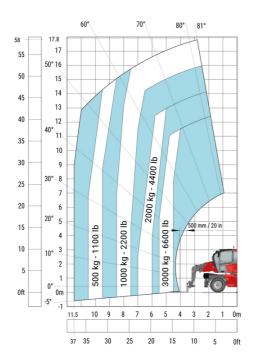


Other data	
Length of frame	
Wheelbase	
Ground clearance	
Counterweight offset (turret at 90°)	
Tilt-up angle	
Tilt-down angle	
Overall length at stabilisers	
External turning radius (over tyres)	
Overall width with stabilisers extended	
Overall height	
Ground clearance under front tires on stabilizers	

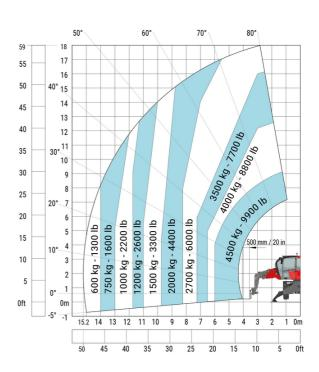
	Metric
114	4.67 m
у	2.43 m
m4	0.37 m
a7	2.50 m
a4	10 °
a5	107 °
l12	4.41 m
Wa1	3.92 m
b7	4.01 m
h17	3.04 m
m5	0.18 m

MRT-X 1845 - Load chart

Machine on tyres with forks Metric

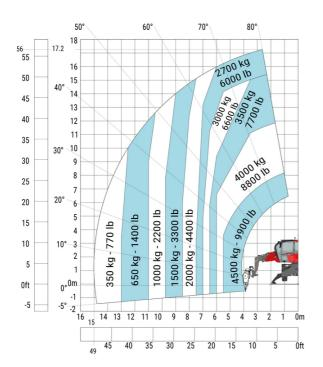


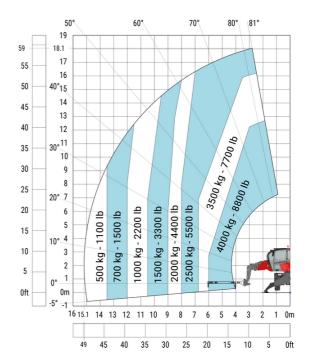
Machine on lowered stabilisers with forks Metric



Machine on lowered stabilisers with winch 5000 kg Metric


Machine on lowered stabilisers with 4000 kg jib (Metric)

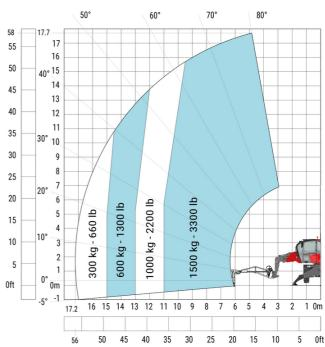




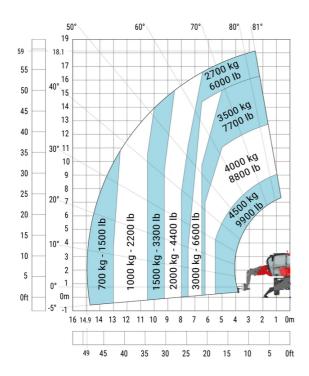
Machine on lowered stabilisers with 1500 kg jib with winch Machine on lowered stabilisers with extensible jib with (Metric)

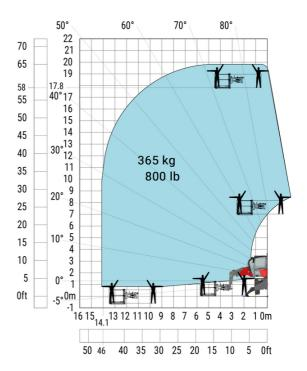
winch (Metric)



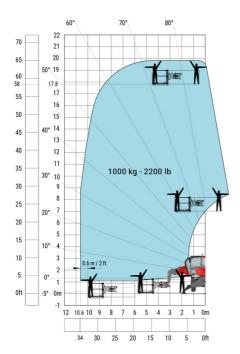


Machine on lowered stabilisers with hook 5000 kg (Metric) Machine on lowered stabilisers with 365 kg platform Metric





Machine on lowered stabilisers with 1000 kg platform Metric







Head Office

B.P. 249 - 430 rue de l'Aubinière 44150 Ancenis Cedex - France Tel: +33 (0)2 40 09 10 11 - Fax: +33 (0)2 40 09 10 97 www.manitou.com



This publication provides a description of the configuration versions and options for Manitou products, which may differ for equipment. The equipment presented in this brochure may be part of a series, as an option, or it may not be available, depending on the versions. Manitou reserves the right, at any time and without notice, to amend the specifications described and represented. The specifications provided do not bind the manufacturer. For more details, please contact your Manitou agent. This is not a contractually binding document. The presentation of the products is not contractually binding. List of specifications non-exhaustive. The logos as well as the visual identity of the company are owned by Manitou and cannot be used without authorisation. All rights reserved. The photos and diagrams contained in this brochure are only provided for consultation and information purposes.

MANITOU BF SA - Limited company with board of directors - Share capital: 39,668,399 euros - 857 802 508 RCS Nantes