Technical sheet:

# **MRT-X 1845**

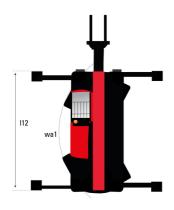
### **VISION**

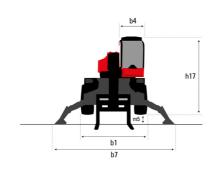


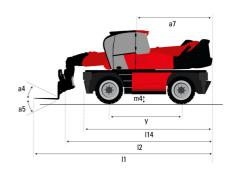


	MRT-X 1845 Created on 5 May 2024 at 5:35:50 PM
Capacities	Metric
Max. capacity	4500 kg
Max. lifting height	18 m
Max. outreach	15.20 m
Veight and dimensions	
verall length (with forks)	l1 7.26 m
ength to face of forks	12 6.06 m
verall width	b1 2.42 m
verall height	h17 3.04 m
verall cab width	b4 0.96 m
round clearance	m4 0.37 m
/heelbase	y 2.43 m
ilt-up angle	a4 10 °
ilt-down angle	a5 107 ° 400 °
urret rotation	
verall weight	14100 kg
orks length / width / section	I / e / s 1200 mm x 125 mm x 50 mm
/heels	
tandard tires	405/70-20
rive wheels (front / rear)	2/2
teering mode	2 wheel steer, 4 wheel steer, Crab mode
tabilisers	
tabs Type	Wing Type
ontrols with stabs	Stabs Commands Individual or Simultaneous
ngine	
ngine brand	Deutz
ngine norm	Stage IIIA
ngine model	TCD 3.6 L4
C. Engine power rating / Power	116 Hp / 85 kW
flax. torque / Engine rotation (min)	460 Nm @ 1600 rpm
lumber of cylinders - Capacity of cylinders	4 - 3620 cm <sup>3</sup>
ingine cooling system	Water cooled
lectric circuit	
lumber of batteries / Battery voltage	2 x 12 V
2V Battery capacity	120 Ah
attery starting current	(EN)850 A
ransmission	(21)00071
ransmission type	Hydrostatic
umber of gears (forward / reverse)	2 / 2
- , , ,	
rawbar pull	9700 daN
arking brake	Automatic negative parking brake
ervice brake	Oil-immersed multi-discs braking on front & rea axles
reformances	unics
radeability (laden / unladen)	46.60 % / 50.90 %
	40.00 % / 30.90 %
ydraulics ydraulic pump type	Variable displacement pump
, , , ,	
ydraulic flow	116 I/min
ydraulic Pressure	275 bar
ank capacities	
ngine oil	111
ydraulic oil	144 I
uel tank	130 l
oise and vibration	
oise at driving position (LpA)	68 dB
oise to environment (LwA)	106 dB
ibration to whole hand/arm	< 2.50 m/s <sup>2</sup>
Aiscellaneous	
teering wheels (front / rear)	2/2
Controls	2 Joysticks
afety cab homologation	ROPS - FOPS level 2 cab
Attachment recognition system (E-Reco)	Standard

# MRT-X 1845 - Dimensional drawing





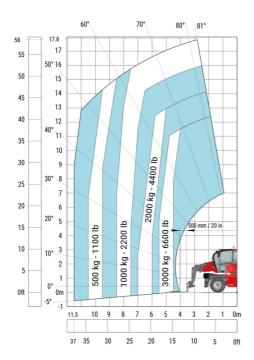


Other data
ength of frame
Vheelbase
Ground clearance
Counterweight offset (turret at 90°)
Tilt-up angle
ïlt-down angle
Overall length at stabilisers
ixternal turning radius (over tyres)
Overall width with stabilisers extended
Overall height
Ground clearance under front tires on stabilizers

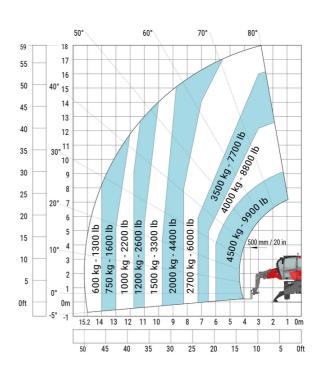
	Metric
l14	4.67 m
у	2.43 m
m4	0.37 m
a7	2.50 m
a4	10 °
a5	107 °
l12	4.41 m
Wa1	3.92 m
b7	4.01 m
h17	3.04 m
m5	0.18 m

## MRT-X 1845 - Load chart

## Machine on tyres with forks Metric

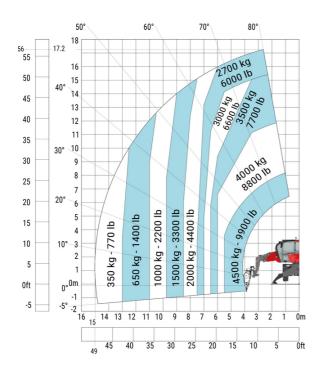


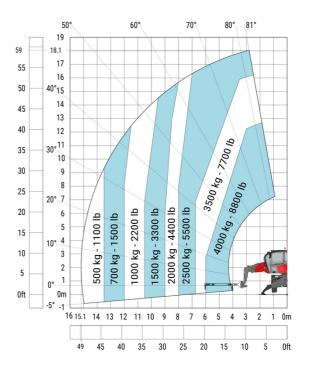
## Machine on lowered stabilisers with forks Metric



Machine on lowered stabilisers with winch 5000 kg Metric

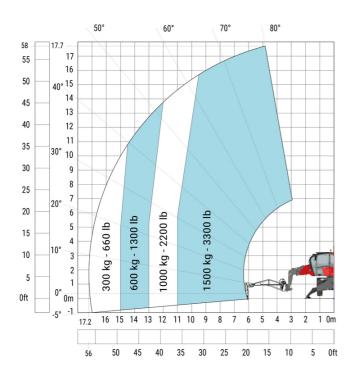
Machine on lowered stabilisers with 4000 kg jib (Metric)

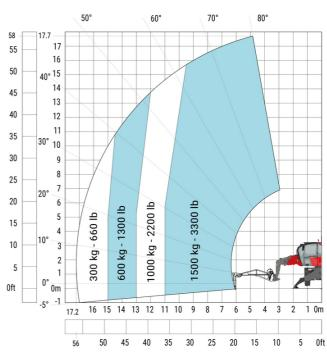




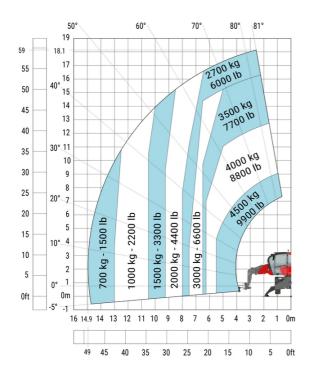
Machine on lowered stabilisers with 1500 kg jib with winch Machine on lowered stabilisers with extensible jib with (Metric)

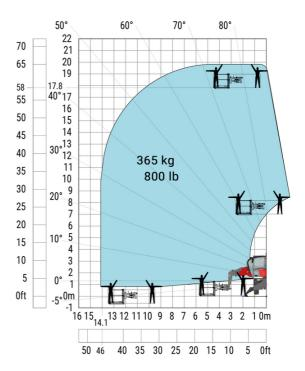
winch (Metric)



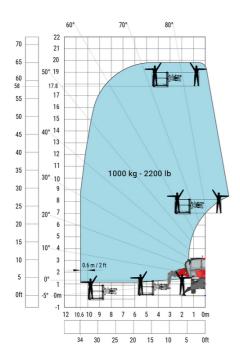


Machine on lowered stabilisers with hook 5000 kg (Metric) Machine on lowered stabilisers with 365 kg platform Metric





Machine on lowered stabilisers with 1000 kg platform Metric







#### **Head Office**

B.P. 249 - 430 rue de l'Aubinière 44150 Ancenis Cedex - France Tel: +33 (0)2 40 09 10 11 - Fax: +33 (0)2 40 09 10 97 www.manitou.com



This publication provides a description of the configuration versions and options for Manitou products, which may differ for equipment. The equipment presented in this brochure may be part of a series, as an option, or it may not be available, depending on the versions. Manitou reserves the right, at any time and without notice, to amend the specifications described and represented. The specifications provided do not bind the manufacturer. For more details, please contact your Manitou agent. This is not a contractually binding document. The presentation of the products is not contractually binding. List of specifications non-exhaustive. The logos as well as the visual identity of the company are owned by Manitou and cannot be used without authorisation. All rights reserved. The photos and diagrams contained in this brochure are only provided for consultation and information purposes.

MANITOU BF SA - Limited company with board of directors - Share capital: 39,668,399 euros - 857 802 508 RCS Nantes