Technical sheet :

MRT-X 1845

VISION



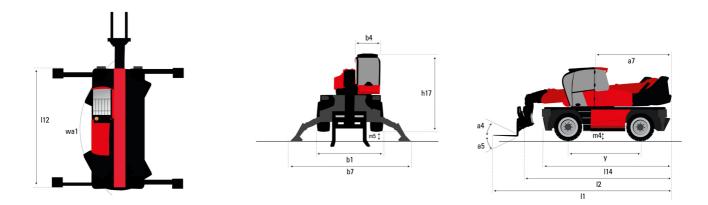


MRT-X 1845	Croated on M	<u>2</u> 2	2024 at	3.33.00	DMILTC
MRT-X 1845	Created on M	ay z,	2024 al	3.33.09	

	mrt-x 1845 Created on May 2,	2024 at 3:33:09
Capacities		Metric
Max. capacity		4500 kg
Max. lifting height		18 m
Max. outreach		15.20 m
Weight and dimensions		
Overall length (with forks)	1	7.26 m
Length to face of forks	12	6.06 m
Overall width	b1	2.42 m
Overall height	h17	3.04 m
Overall cab width	b4	0.96 m
Ground clearance	m4	0.37 m
Wheelbase	у	2.43 m
Tilt-up angle	a4	10 °
Tilt-down angle	a5	107 °
Turret rotation		400 °
Overall weight		14100 kg
Forks length / width / section		x 125 mm x 50 mm
Wheels		
Standard tires		405/70-20
Drive wheels (front / rear)		2/2
Steering mode	2 wheel steer. 4	wheel steer, Crab m
Stabilisers		
Stabs Type		Wing Type
Controls with stabs		Individual or Simultar
Engine		
Engine brand		Deutz
Engine norm		Stage IIIA
Engine model		CD 3.6 L4
I.C. Engine power rating / Power		5 Hp / 85 kW
Max. torque / Engine rotation (min)		Im @ 1600 rpm
Number of cylinders - Capacity of cylinders		- 3620 cm ³
Engine cooling system		ater cooled
Electric circuit		
Number of batteries / Battery voltage		2 x 12 V
12V Battery capacity		120 Ah
Battery starting current		EN)850 A
Transmission		LIV)030 A
Transmission type		lydrostatic
Number of gears (forward / reverse)		2 / 2
Drawbar pull		9700 daN
Parking brake		egative parking brake
		discs braking on fror
Service brake	Un minierseu mulu-	axles
Performances		
Gradeability (laden / unladen)	46.6	0 % / 50.90 %
Hydraulics		
Hydraulic pump type	Variable d	lisplacement pump
Hydraulic flow		116 l/min
Hydraulic Pressure		275 bar
Tank capacities		
Engine oil		11
Hydraulic oil		144
Fuel tank		130 I
Noise and vibration		1001
Noise at driving position (LpA)		68 dB
Noise to environment (LwA)		106 dB
Vibration to whole hand/arm		2.50 m/s ²
Miscellaneous		2.30 11/5-
		2/2
Steering wheels (front / rear)		
Controls Safatu ask hemelogration		Joysticks
Safety cab homologation		FOPS level 2 cab
Attachment recognition system (E-Reco)		Standard

,,
Metric
4500 kg
18 m
15.20 m
7.26 m
6.06 m
2.42 m
3.04 m
0.96 m
0.37 m
2.43 m
10 °
107 °
400 °
14100 kg
1200 mm x 125 mm x 50 mm
405/70-20
2/2
2 wheel steer, 4 wheel steer, Crab mode
Wing Type
Stabs Commands Individual or Simultaneous
Deutz
Stage IIIA
TCD 3.6 L4
116 Hp / 85 kW
460 Nm @ 1600 rpm
4 - 3620 cm³
Water cooled
2 x 12 V
120 Ah
(EN)850 A
Hydrostatic
2 / 2
9700 daN
Automatic negative parking brake
Oil-immersed multi-discs braking on front & rear axles

MRT-X 1845 - Dimensional drawing

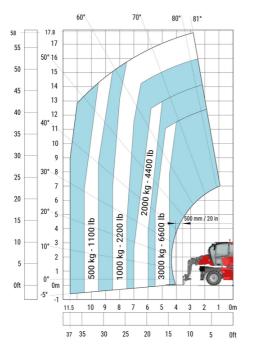


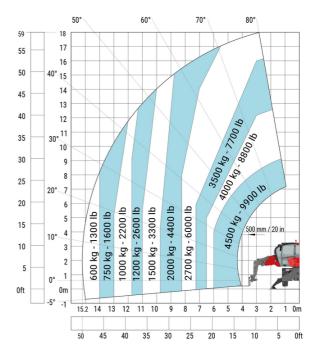
Other data		Metric
Length of frame	114	4.67 m
Wheelbase	у	2.43 m
Ground clearance	m4	0.37 m
Counterweight offset (turret at 90°)	а7	2.50 m
Tilt-up angle	a4	10 °
Tilt-down angle	a5	107 °
Overall length at stabilisers	112	4.41 m
External turning radius (over tyres)	Wa1	3.92 m
Overall width with stabilisers extended	b7	4.01 m
Overall height	h17	3.04 m
Ground clearance under front tires on stabilizers	m5	0.18 m

MRT-X 1845 - Load chart

Machine on tyres with forks Metric

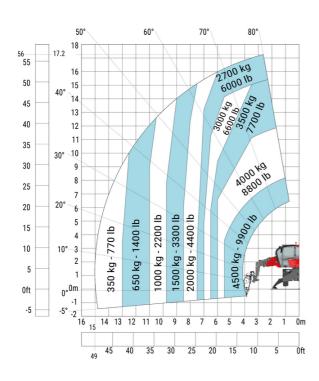


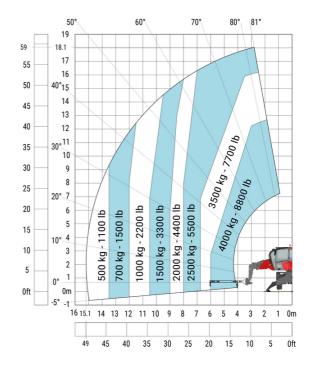




Machine on lowered stabilisers with winch 5000 kg Metric


Machine on lowered stabilisers with 4000 kg jib (Metric)

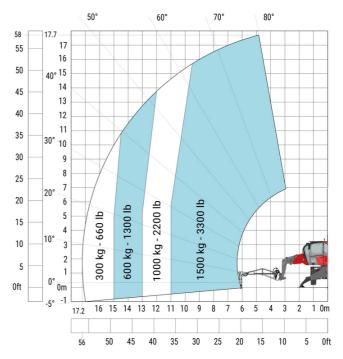




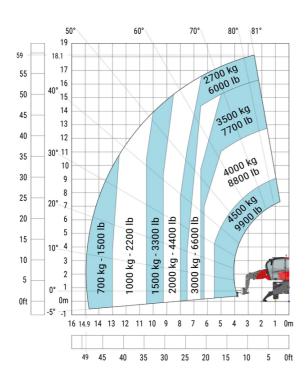
(Metric)

Machine on lowered stabilisers with 1500 kg jib with winch Machine on lowered stabilisers with extensible jib with winch (Metric)

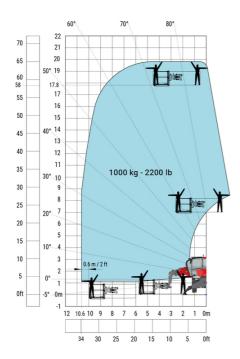


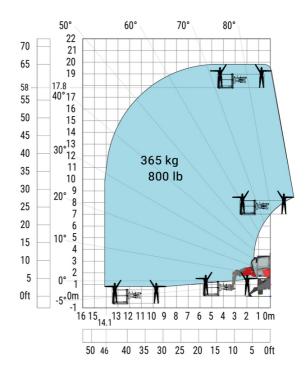


Machine on lowered stabilisers with hook 5000 kg (Metric) Machine on lowered stabilisers with 365 kg platform Metric



Machine on lowered stabilisers with 1000 kg platform Metric







Head Office B.P. 249 - 430 rue de l'Aubinière 44150 Ancenis Cedex - France Tel: +33 (0)2 40 09 10 11 - Fax: +33 (0)2 40 09 10 97 www.manitou.com



This publication provides a description of the configuration versions and options for Manitou products, which may differ for equipment. The equipment presented in this brochure may be part of a series, as an option, or it may not be available, depending on the versions. Manitou reserves the right, at any time and without notice, to amend the specifications described and represented. The specifications provided do not bind the manufacturer. For more details, please contact your Manitou agent. This is not a contractually binding document. The presentation of the products is not contractually binding. List of specifications non-exhaustive. The logos as well as the visual identity of the company are owned by Manitou and cannot be used without authorisation. All rights reserved. The photos and diagrams contained in this brochure are only provided for consultation and information purposes.

MANITOU BF SA - Limited company with board of directors - Share capital: 39,668,399 euros - 857 802 508 RCS Nantes