Technical sheet :

MRT-X 2145

VISION



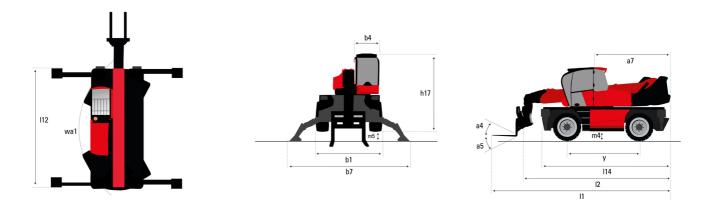


1RT-X 2145	Created on	August 13	2025 at	12·30 AM	
1R I-X 2145	Greated Off	August is	, ZUZJ di	12.30 AP	

gine Image: Sector	l on August 13, 2025 at 12:30 AM U
ax. itting heightsight and dinerationssight and dinerationssight and dinerationssight bace of findssight bace of findssight bace of findsseal leaghtsight bace of findsseal leaghtseal leaght <tr< th=""><th>Metric</th></tr<>	Metric
axinum organishaxinum organishaxinum organishaxinum organishaxinum organishaxinum organishaxinum organishbitbitbitbitbitaxinum organishbit <td< td=""><td>4500 kg</td></td<>	4500 kg
applie and densationsapplie and densationsapplie and densationsapplie and densationsincludie length (with forks)11includie and densations121includie and densations141includie and densations14 <td>20.60 m</td>	20.60 m
scale legn(win fors) (win fors))11right base of forks12right base of forks10right base of forks10right base of forks10right base of forks14right base of forks14r	18 m
ingh is cont forks12ereal width117ereal width117veral width117width demonsion117width demonsion	
endl widhb1endl heightb1endl heightb4butb4butb4butytop anglea5formandea5inter totalon1 / e / sendl widght1 / e / se	7.93 m
weal heighth17wrait eab widthh17wrait eab widthm4wrait eab widthm4wrait eab widthyyyyyyywrait eab widthaswrait eab widthyyywrait eab widthiyywrait eab widthiwrait eab widthi <td>6.73 m</td>	6.73 m
bdbdcound cleanancemdcound cleananceytop anglea5fedom anglea5tere totatoni / e / srent totatoni / e / saetal seight / wild / sectioni / e / saetal seight / wild / sectioni / e / saetal seight / wild / sectioni / e / saetal seight / wild / sectioni / e / saetal seight / wild / sectioni / e / saetal seight / wild / sectioni / e / saetal seight / wild / sectioni / e / saetal seight / wild / sectioni / e / saetal seight / wild / sectioni / e / saetal section on back with sectioni / e / sgine modeli / e / sgine contain (rinn)i / e / sasting section (rinn)i / e / smodel o backes / f attery volagei / e / sgine contain (rinn)i / e / smodel o backes / f attery volagei / e / e / emodel o backes / f attery volagei / e / emodel o backes / f attery volagei / e / emodel o backes / f attery volagei / e / emodel o backes / f attery volagei / e / emodel o backes / f attery volagei / e / e <tr< td=""><td>2.48 m</td></tr<>	2.48 m
webm4heebbasem4heebbaseadheebbaseadhebbase <td< td=""><td>3.04 m</td></td<>	3.04 m
heelbaseyytop anglea4top anglea4top anglea5tere totatio5tere totatio1 / e / stres totatio1 / e / stere totatio1 / e / stotation1 / e / stotation1 / e / stere totation1 / e / s	0.96 m
tup angleadtrobue anglea5trobue anglea5<	0.37 m
tdown anglea5inter totationI / e / ainter totationI / e / ainter totationI / e / ainter totationI / e / aandard titesI / e / aandard tites </td <td>2.73 m</td>	2.73 m
ret rolation (1/e / s / 1/e / 1/	10 °
enil weight / with / section / / e / s / / e / / e / s / / e / / / e / /	107 °
ike laght / width / sectionI / e / sheadsIIandraf tiesIIandraf tiesIIseating modeIIbilizersIIandraf tiesIIandraf tiesIIbilizersIIandraf tiesIIbilizersIIandraf tiesIIbilizersIIandraf tiesIIandraf tiesI <td>400 °</td>	400 °
heads image and ard tires image and ard tires image and ard tires image ending mode image abilisars image bilizars image gine brand image gine hord image gine nord image mantistion type image	14900 kg
andard tires and the sering mode and series	1200 mm x 125 mm x 50 mm
ive wheels (front / rear) I I I sering mode I	
eeing mode abilities Type anticipation of the stabs and a stab stabs and a stab stabs anticipation of the stabs and a stab stabs and a stab stab stabs and a stab stab stab stab stab stab stab st	18-19,5
abilizers abilizers abilizers abilizers babilizers babilizers gine brand abilizers gine model abilizers : Engine power rating / Power abilizers : Engine power rating / power abilizers : Sundrue / Engine rotation (min) abilizers imber of cylinders - Capacity of cylinders abilizers imber of obtateries / Battery voltage abilizers v Battery capacity abilizers imber of batteries / Battery voltage abilizers v Battery capacity abilizers anstmission type abilizers anstmission type abilizers waber pull abilizers wing brake abilizers adeability (laden / unladen) abilizers ad	2 / 2
abilizers Type abilizers Type pine abilizers Type gine brand abilizers Type gine brand abilizers Type gine brand abilizers Type gine norm abilizers Type gine model abilizers Type E figine portation (min) abilizers Type sector details abilizers Type abilizers Type abilizers Type	2 wheel steer, 4 wheel steer, Crab mode
phrtols with stabs 9 gine mod 9 igne nom 9 igne nodel 9 S. Engine pore rating / Power 9 ax. torque / Engine rotation (min) 9 batteries / battery voltage 9 extro circuit 9	
gine band Image band igine band Image band igine hord Image band igine nodel Image band : Engine power rating / Power Image band ax. torque / Engine rotation (min) Image band igine cooling system Image band eetile clouit Image band W Battery capacity Image band VB Battery capacity Image band W Battery capacity Image band ttery stating current Image band ansmission type Image band ansmission type Image band wafer pull Image band triking bake Image band or trice brake Image band of deability (laden / unladen) Image band dise and Whation Image band size and whation Image	Spider Type
gine brand gine brand gine norm gine model S. Engine power rating / Power ax. torque / Engine rotation (min) mber of cylinders - Capacity of cylinders gine cooling system extic chrouit where of batteries / Battery voltage V Battery capacity V Battery capacity W Battery capacity Mustery capacity Astery capacity Mustery capacity Mustery capacity Astery capacity Mustery capacity Astery capacity	Stabs Commands Individual or Simultaneous
gine nom immodel <	
gine model	Deutz
2. Engine power rating / Power ax. torque / Engine rotation (min) I umber of cylinders - Capacity of cylinders I gine coding system I ectric circuit I umber of batteries / Battery voltage I V Battery capacity I titery starting current I ansmission type I umber of gears (forward / reverse) I ax. travel speed I awbar pull I tring back I tring back I order batteries / Battery attring current I adeability (lader / unladen) I draulic pump type I draulic flow I und capacities I in starter speed	Stage IIIA
ax. torque / Engine rotation (min) a service of virinders - Capacity of cylinders - Capacity - Capaci	TCD 3.6 L4
imber of cylinders - Capacity of cylinders Imper of balance	116 Hp / 85 kW
gine coling system cthic circuit cthic circuit cthic system cthic sy	460 Nm @ 1600 rpm
echto circuit Imber of batteries / Battery voltage VV Battery capacity VV Battery capacity stering current ansmission ansmission type ansmission type ansmission type ax. travel speed awbar pull triking brake triking brake adeability (laden / unladen) drautics adeability (laden / unladen) drautics adeability (laden / unladen) drautic flow drautic flow strike and	4 - 3620 cm³
umber of batteries / Battery voltage Image: Section (Section (Water cooled
W Battery capacity Image: Security Statting current	
intervision queent Image: Sign type <	2 x 12 V
ansmission ype ax. travel speed awbar pull awbar pull arking brake	120 Ah
ansmission ype ax. travel speed awbar pull awbar pull arking brake	(EN)850 A
ansmission type and the set of th	
umber of gears (forward / reverse) Image: Section of the	Hydrostatic
ax. travel speed awbar pul irking brake irvice brake irv	2/2
awbar pull rking brake	40 km/h
rking brake and in the set of the	97000 daN
invice brake invic	Automatic negative parking brake
informances Image: Section of the s	il-immersed multi-discs braking on front & rear
adeability (laden / unladen) Image: Section (laden / unladen) xdraulics Image: Section (laden / unladen) Image: Section (laden / unladen) xdraulic flow Image: Section (laden / unladen) Image: Section (laden / unladen) ink capacities Image: Section (laden / unladen) Image: Section (laden / unladen) ing in oil Image: Section (laden / unladen) Image: Section (laden / unladen) ise and vibration Image: Section (laden / unladen) Image: Section (laden / unladen) bise to environment (LwA) Image: Section (laden / unladen) Image: Section (laden / unladen) bise collaneous Image: Section (laden / unladen) Image: Section (laden / unladen) eering wheels (front / rear) Image: Section / unladen / unladen) Image: Section / unladen / unladen) ontrols Image: Section / unladen / unladen / unladen) Image: Section / unladen / unladen / unladen)	axles
draulics Image: State St	
adapting pump type adapting pump type adapting flow adapting Pressure adapting and capacities adapting aligne oil adapting bel tank adapting bise and vibration adapting bise to environment (LwA) adapting bration on hands/arms adapting siscellaneous adapting eering wheels (front / rear) adapting	48.70 % / 49.80 %
rdaulic flow Imbage Imbage<	
and capacities Image: Imag	Variable displacement pump
Ink capacities Image:	116 l/min
Igine oil Institut In	275 bar
le tank cise and vibration (LpA) cise at driving position (LpA) cise to environment (LwA) bration on hands/arms iscellaneous eering wheels (front / rear) ontrols	
bise and vibration (LpA) bise at driving position (LpA) bise to environment (LwA) bise to environment (LwA) bration on hands/arms biscellaneous bertion on hands/arms biscellaneous bisc	11
bise at driving position (LpA) bise to environment (LwA) bration on hands/arms iscellaneous eering wheels (front / rear) ontrols	133 I
bise to environment (LwA) bration on hands/arms iscellaneous eering wheels (front / rear) ontrols	
bise to environment (LwA) bration on hands/arms iscellaneous eering wheels (front / rear) ontrols	68 dB
bration on hands/arms iscellaneous eering wheels (front / rear) ontrols	106 dB
eering wheels (front / rear) Ontrols	< 2.50 m/s ²
eering wheels (front / rear) ontrols	
ontrols	2/2
	2 Joysticks
	Cabin ROPS - FOPS level 2
tachment recognition system (E-Reco)	Standard

Attachment recognition system (E-Reco)

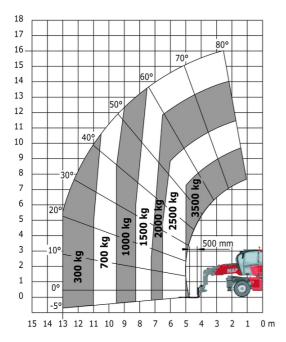
MRT-X 2145 - Dimensional drawing



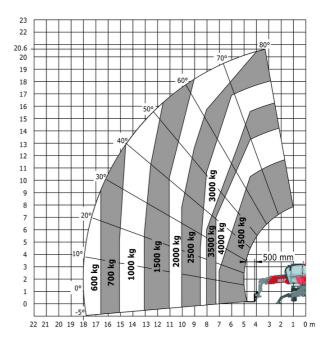
Other data		Metric
Length of frame	114	4.97 m
Wheelbase	у	2.73 m
Ground clearance	m4	0.37 m
Counterweight offset (turret at 90°)	а7	2.50 m
Tilt-up angle	a4	10 °
Tilt-down angle	а5	107 °
Overall length at stabilisers	112	4.71 m
External turning radius (over tyres)	Wa1	4.16 m
Overall width with stabilisers extended	b7	4.98 m
Overall height	h17	3.04 m
Ground clearance under front tires on stabilizers	m5	0.18 m

MRT-X 2145 - Load chart

Machine on tires with forks Metric

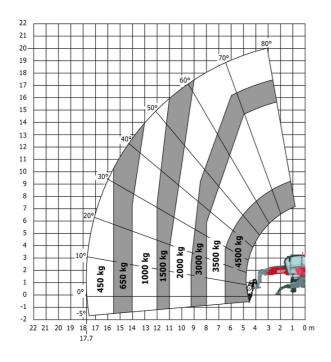


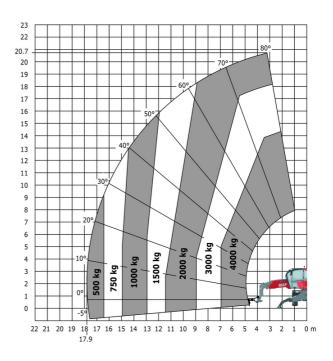
Machine on lowered stabilisers with forks Metric



Machine on lowered stabilisers with winch 5000 kg Metric

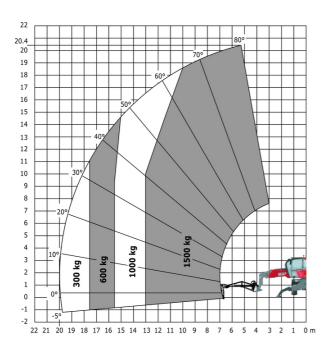
Machine on lowered stabilisers with 4000 kg jib (Metric)

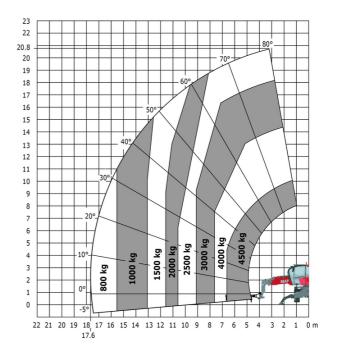




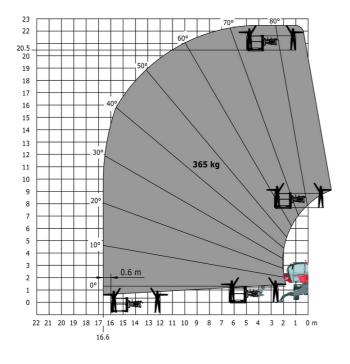
Machine on lowered stabilisers with 1500 kg jib with winch (Metric)

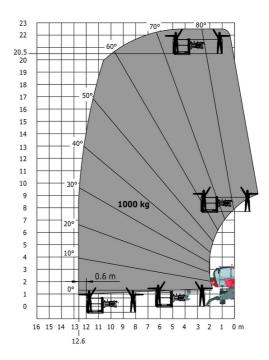
Machine on lowered stabilisers with 1500 kg jib with winch Machine on lowered stabilisers with hook 5000 kg (Metric)





Machine on lowered stabilisers with 365 kg platform Metric Machine on lowered stabilisers with 1000 kg platform Metric







Head Office B.P. 249 - 430 rue de l'Aubinière 44150 Ancenis Cedex - France Tel: +33 (0)2 40 09 10 11 - Fax: +33 (0)2 40 09 10 97 www.manitou.com



This publication provides a description of the configuration versions and options for Manitou products, which may differ for equipment. The equipment presented in this brochure may be part of a series, as an option, or it may not be available, depending on the versions. Manitou reserves the right, at any time and without notice, to amend the specifications described and represented. The specifications provided do not bind the manufacturer. For more details, please contact your Manitou agent. This is not a contractually binding document. The presentation of the products is not contractually binding. List of specifications non-exhaustive. The logos as well as the visual identity of the company are owned by Manitou and cannot be used without authorisation. All rights reserved. The photos and diagrams contained in this brochure are only provided for consultation and information purposes.

MANITOU BF SA - Limited company with board of directors - Share capital: 39,668,399 euros - 857 802 508 RCS Nantes