Technical sheet:

MRT-X 2145

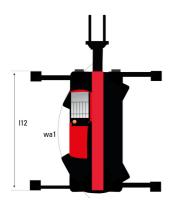
VISION

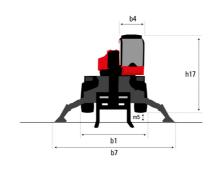


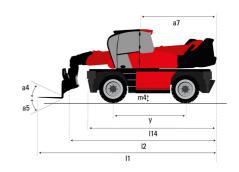


| | MRT-x 2145 Created on 30 April 2024 at 6:28:53 PM |
|--|---|
| Capacities | Metric |
| lax. capacity | 4500 kg |
| ax. lifting height | 20.60 m |
| ax. outreach | 18 m |
| eight and dimensions | |
| verall length (with forks) | l1 7.93 m |
| ength to face of forks | l2 6.73 m |
| verall width | b1 2.48 m |
| verall height | h17 3.04 m |
| verall cab width | b4 0.96 m |
| round clearance | m4 0.37 m |
| heelbase | y 2.73 m |
| It-up angle | a4 10° |
| It-down angle | a5 107 ° |
| urret rotation | 400 ° |
| | |
| verall weight | 14900 kg |
| orks length / width / section | I / e / s 1200 mm x 125 mm x 50 mm |
| heels | |
| andard tires | 18-19,5 |
| rive wheels (front / rear) | 2/2 |
| eering mode | 2 wheel steer, 4 wheel steer, Crab mode |
| abilisers | |
| abs Type | Spider Type |
| ontrols with stabs | Stabs Commands Individual or Simultaneous |
| ngine | |
| ngine brand | Deutz |
| ngine norm | Stage IIIA |
| ngine model | TCD 3.6 L4 |
| C. Engine power rating / Power | 116 Hp / 85 kW |
| ax. torque / Engine rotation (min) | 460 Nm @ 1600 rpm |
| umber of cylinders - Capacity of cylinders | 4 - 3620 cm ³ |
| ngine cooling system | Water cooled |
| ectric circuit | |
| umber of batteries / Battery voltage | 2 x 12 V |
| 2V Battery capacity | 120 Ah |
| attery starting current | (EN)850 A |
| ransmission | (EN)000 /1 |
| ansmission type | Hydrostatic |
| umber of gears (forward / reverse) | 2/2 |
| | 40 km/h |
| ax. travel speed | |
| awbar pull | 97000 daN |
| rking brake | Automatic negative parking brake |
| ervice brake | Oil-immersed multi-discs braking on front & re axles |
| erformances | UATCO |
| radeability (laden / unladen) | 48.70 % / 49.80 % |
| ydraulics | 40.70 % / 45.00 % |
| | Walter dealers |
| ydraulic pump type | Variable displacement pump |
| ydraulic flow | 116 l/min |
| ydraulic Pressure | 275 bar |
| ink capacities | |
| gine oil | 111 |
| draulic oil | 150 l |
| el tank | 133 l |
| ise and vibration | |
| ise at driving position (LpA) | 68 dB |
| sise to environment (LwA) | 106 dB |
| bration to whole hand/arm | < 2.50 m/s² |
| iscellaneous | |
| eering wheels (front / rear) | 2/2 |
| ontrols | 2 Joysticks |
| afety cab homologation | ROPS - FOPS level 2 cab |
| ttachment recognition system (E-Reco) | Standard |

MRT-X 2145 - Dimensional drawing





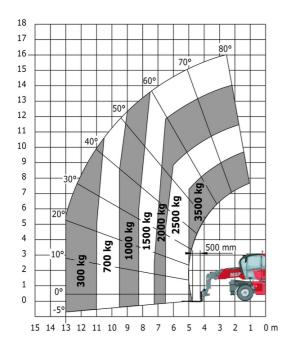


| Other data | |
|---|--|
| Length of frame | |
| Wheelbase | |
| Ground clearance | |
| Counterweight offset (turret at 90°) | |
| Tilt-up angle | |
| Tilt-down angle | |
| Overall length at stabilisers | |
| External turning radius (over tyres) | |
| Overall width with stabilisers extended | |
| Overall height | |
| Ground clearance under front tires on stabilizers | |

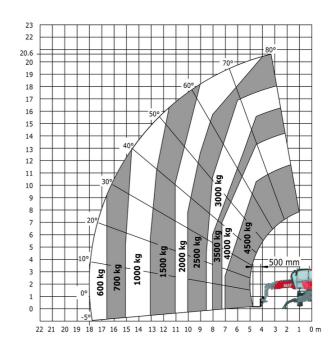
| | Metric |
|-----|--------|
| l14 | 4.97 m |
| у | 2.73 m |
| m4 | 0.37 m |
| a7 | 2.50 m |
| a4 | 10 ° |
| a5 | 107 ° |
| l12 | 4.71 m |
| Wa1 | 4.16 m |
| b7 | 4.98 m |
| h17 | 3.04 m |
| m5 | 0.18 m |

MRT-X 2145 - Load chart

Machine on tyres with forks Metric

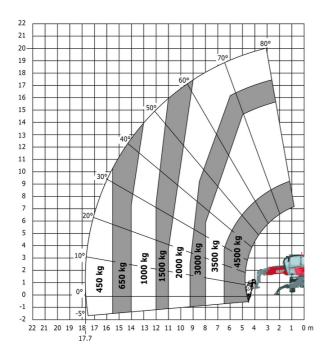


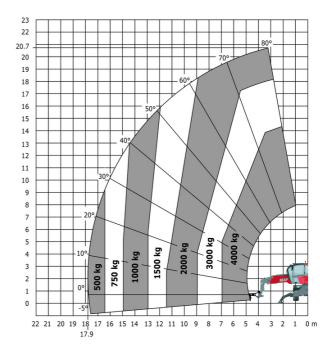
Machine on lowered stabilisers with forks Metric



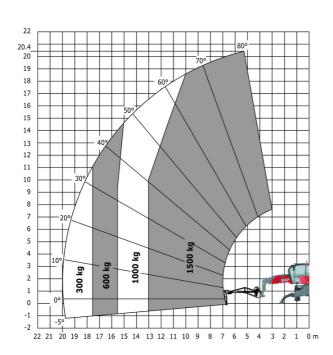
Machine on lowered stabilisers with winch 5000 kg Metric

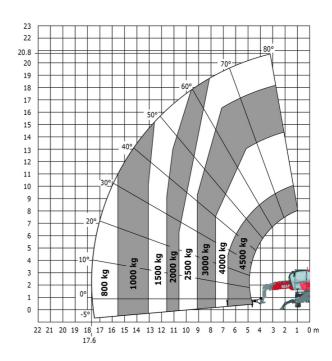
Machine on lowered stabilisers with 4000 kg jib (Metric)



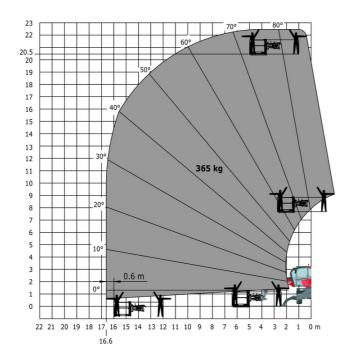


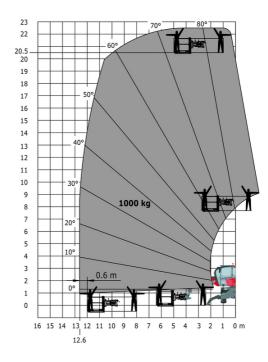
Machine on lowered stabilisers with 1500 kg jib with winch Machine on lowered stabilisers with hook 5000 kg (Metric) (Metric)





Machine on lowered stabilisers with 365 kg platform Metric Machine on lowered stabilisers with 1000 kg platform Metric Metric









Head Office

B.P. 249 - 430 rue de l'Aubinière 44150 Ancenis Cedex - France Tel: +33 (0)2 40 09 10 11 - Fax: +33 (0)2 40 09 10 97 www.manitou.com



This publication provides a description of the configuration versions and options for Manitou products, which may differ for equipment. The equipment presented in this brochure may be part of a series, as an option, or it may not be available, depending on the versions. Manitou reserves the right, at any time and without notice, to amend the specifications described and represented. The specifications provided do not bind the manufacturer. For more details, please contact your Manitou agent. This is not a contractually binding document. The presentation of the products is not contractually binding. List of specifications non-exhaustive. The logos as well as the visual identity of the company are owned by Manitou and cannot be used without authorisation. All rights reserved. The photos and diagrams contained in this brochure are only provided for consultation and information purposes.

MANITOU BF SA - Limited company with board of directors - Share capital: 39,668,399 euros - 857 802 508 RCS Nantes