Technical sheet:

# **MRT-X 2145**

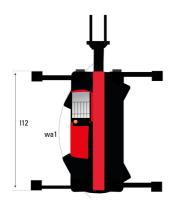
#### **VISION**

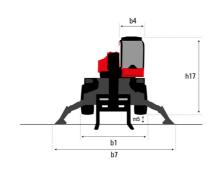


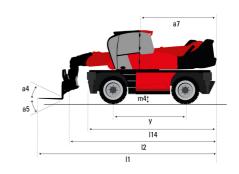


	MRT-X 2145 C	reated on May 3, 2024 at 10:48:14 PM UTC	
Capacities		Metric	
Max. capacity		4500 kg	
Max. lifting height		20.60 m	
Max. outreach		18 m	
Weight and dimensions			
Overall length (with forks)	I1	7.93 m	
Length to face of forks	12	6.73 m	
Overall width	b1	2.48 m	
Overall height	h17	3.04 m	
Overall cab width	b4	0.96 m	
Ground clearance	m4	0.37 m	
Wheelbase		2.73 m	
Tilt-up angle	y a4	10 °	
		107 °	
Till-down angle Turret rotation	a5	400 °	
Overall weight	1/2/2	14900 kg	
Forks length / width / section	l / e / s	1200 mm x 125 mm x 50 mm	
Wheels		10.10.5	
Standard tires		18-19,5	
Drive wheels (front / rear)		2/2	
Steering mode		2 wheel steer, 4 wheel steer, Crab mode	
Stabilisers			
Stabs Type		Spider Type	
Controls with stabs		Stabs Commands Individual or Simultaneous	
Engine			
Engine brand		Deutz	
Engine norm		Stage IIIA	
Engine model		TCD 3.6 L4	
I.C. Engine power rating / Power		116 Hp / 85 kW	
Max. torque / Engine rotation (min)		460 Nm @ 1600 rpm	
Number of cylinders - Capacity of cylinders		4 - 3620 cm³	
Engine cooling system		Water cooled	
Electric circuit			
Number of batteries / Battery voltage		2 x 12 V	
12V Battery capacity		120 Ah	
Battery starting current		(EN)850 A	
Transmission			
Transmission type		Hydrostatic	
Number of gears (forward / reverse)		2 / 2	
Max. travel speed		40 km/h	
Drawbar pull		97000 daN	
Parking brake		Automatic negative parking brake	
Service brake		Oil-immersed multi-discs braking on front & rear	
		axles	
Performances			
Gradeability (laden / unladen)		48.70 % / 49.80 %	
Hydraulics			
Hydraulic pump type		Variable displacement pump	
Hydraulic flow		116 l/min	
Hydraulic Pressure		275 bar	
Tank capacities			
Engine oil		11	
Hydraulic oil		150 I	
Fuel tank		133 I	
Noise and vibration			
Noise at driving position (LpA)		68 dB	
Noise to environment (LwA)		106 dB	
Vibration to whole hand/arm		< 2.50 m/s²	
Miscellaneous			
Steering wheels (front / rear)		2/2	
Controls		2 Joysticks	
Safety cab homologation		ROPS - FOPS level 2 cab	

## MRT-X 2145 - Dimensional drawing





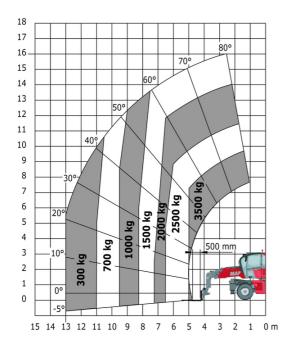


Other data	
Length of frame	
Wheelbase	
Ground clearance	
Counterweight offset (turret at 90°)	
Tilt-up angle	
Tilt-down angle	
Overall length at stabilisers	
External turning radius (over tyres)	
Overall width with stabilisers extended	
Overall height	
Ground clearance under front tires on stabilizers	

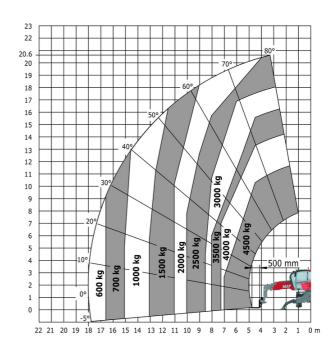
	Metric
l14	4.97 m
у	2.73 m
m4	0.37 m
a7	2.50 m
a4	10 °
a5	107 °
l12	4.71 m
Wa1	4.16 m
b7	4.98 m
h17	3.04 m
m5	0.18 m

### MRT-X 2145 - Load chart

## Machine on tyres with forks Metric

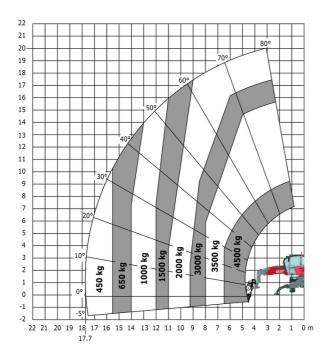


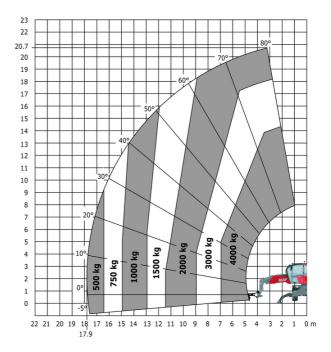
### Machine on lowered stabilisers with forks Metric



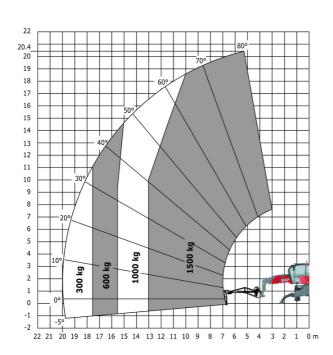
Machine on lowered stabilisers with winch 5000 kg Metric

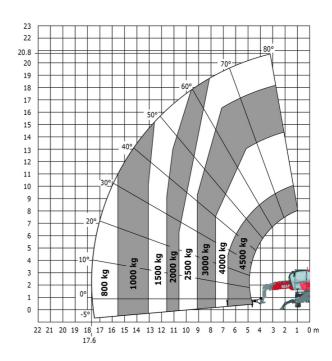
Machine on lowered stabilisers with 4000 kg jib (Metric)



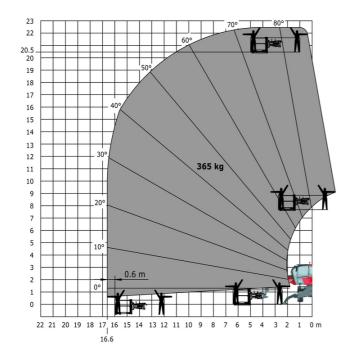


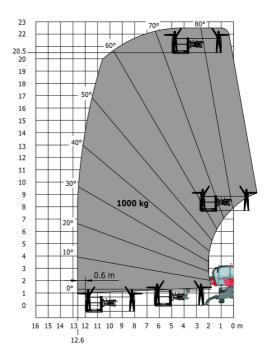
Machine on lowered stabilisers with 1500 kg jib with winch Machine on lowered stabilisers with hook 5000 kg (Metric) (Metric)





# Machine on lowered stabilisers with 365 kg platform Metric Machine on lowered stabilisers with 1000 kg platform Metric Metric









#### **Head Office**

B.P. 249 - 430 rue de l'Aubinière 44150 Ancenis Cedex - France Tel: +33 (0)2 40 09 10 11 - Fax: +33 (0)2 40 09 10 97 www.manitou.com



This publication provides a description of the configuration versions and options for Manitou products, which may differ for equipment. The equipment presented in this brochure may be part of a series, as an option, or it may not be available, depending on the versions. Manitou reserves the right, at any time and without notice, to amend the specifications described and represented. The specifications provided do not bind the manufacturer. For more details, please contact your Manitou agent. This is not a contractually binding document. The presentation of the products is not contractually binding. List of specifications non-exhaustive. The logos as well as the visual identity of the company are owned by Manitou and cannot be used without authorisation. All rights reserved. The photos and diagrams contained in this brochure are only provided for consultation and information purposes.

MANITOU BF SA - Limited company with board of directors - Share capital: 39,668,399 euros - 857 802 508 RCS Nantes