Technical sheet:

MRT-X 2260

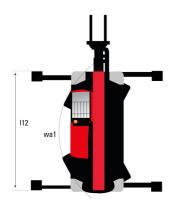
VISION +

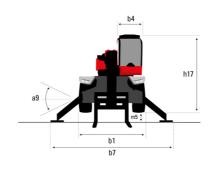


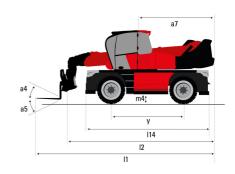


	MRT-X 2260 (27-x 2260 Created on August 1, 2025 at 6:08 PM	
Capacities		Metric	
Max. capacity		6000 kg	
Max. lifting height		21.80 m	
Maximum outreach		18.20 m	
Weight and dimensions			
Overall length (with forks)	l1	8.17 m	
Length to face of forks	12	6.97 m	
Overall width	b1	2.50 m	
Overall height	h17	3.10 m	
Overall cab width	b4	0.96 m	
Ground clearance	m4	0.38 m	
Wheelbase	у	3.05 m	
Tilt-up angle	a4	12 °	
Tilt-down angle	a5	110 °	
Turret rotation		360 °	
Overall weight		18000 kg	
Forks length / width / section	I/e/s	1200 mm x 100 mm x 60 mm	
Wheels			
Standard tires		445/65 R22,5	
Drive wheels (front / rear)		2 / 2	
Steering mode		2 wheel steer, 4 wheel steer, Crab mode	
Stabilisers			
Stabilizers Type		Telescopic Duplex	
Controls with stabs		Stabs Commands Individual or Simultaneous	
Engine			
Engine brand		Yanmar	
Engine norm		Stage IIIA	
Engine model		4TN107FHT-6SMU1	
I.C. Engine power rating / Power		156 Hp / 115 kW	
Max. torque / Engine rotation (min)		602 Nm @ 1500 rpm	
Number of cylinders - Capacity of cylinders		4 - 4567 cm³	
Engine cooling system		Water cooled	
Electric circuit			
Number of batteries / Battery voltage		2 x 12 V	
12V Battery capacity		120 Ah	
Battery starting current		(EN)850 A	
Transmission			
Transmission type		Hydrostatic	
Gearbox / Number of gears (forward) / Number of gears (reverse)		Speedshift / 2 / 2	
Max. travel speed		40 km/h	
Drawbar pull		8600 daN	
Parking brake		Automatic negative parking brake	
Service brake		Oil-immersed multi-discs braking on front & rear	
		axles	
Performances			
Gradeability (laden / unladen)		40.40 % / 45.50 %	
Hydraulics			
Hydraulic pump type		Variable displacement pump	
Hydraulic flow		172 l/min	
Hydraulic Pressure		350 bar	
Tank capacities			
Engine oil		13	
Fuel tank		270 l	
Noise and vibration			
Noise at driving position (LpA)		68 dB	
Noise to environment (LwA)		108 dB	
Vibration on hands/arms		< 2.50 m/s²	
Miscellaneous			
Steering wheels (front / rear)		2 / 2	
Controls		2 Joysticks	
Cab certification		Cabin ROPS - FOPS level 2	
		Standard	

MRT-X 2260 - Dimensional drawing







Other data	
Length of frame	
Wheelbase	
Ground clearance	
Counterweight offset (turret at 90Ű)	
Tilt-up angle	
Tilt-down angle	
Overall length at stabilisers	
External turning radius (over tyres)	
Overall width with stabilisers extended	
Overall height	
Frame leveling corrector	
Ground clearance under front tires on stabilizers	

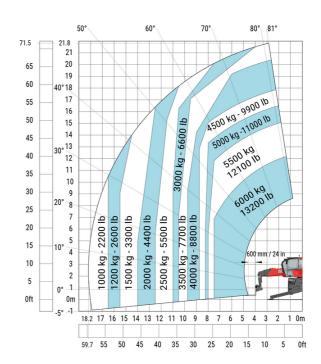
	Metric
l14	5.69 m
у	3.05 m
m4	0.38 m
a7	2.97 m
a4	12 °
a5	110°
l12	5.30 m
Wa1	4.46 m
b7	5.79 m
h17	3.10 m
a9	+/- 7 °
m5	0.38 m

MRT-X 2260 - Load chart

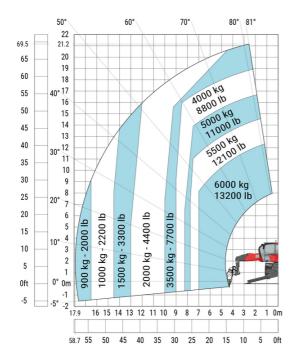
Machine on tires with forks Metric

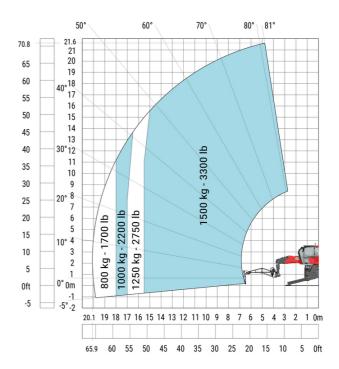
80° 81° 70° 70.2 21.4 50° 20 65 19 60 18 17 55 16 50 15 40° 14 4500 kg - 9900 lb 13 40 12 11 35 10 30 25 20 1500 kg - 3300 lb 2000 kg - 4400 lb 2500 kg - 5500 lb 3000 kg - 6600 lb 4000 kg - 8800 lb 1000 kg - 2200 lb 500 kg - 1100 lb 300 kg - 660 lb 15 10 5 0ft 15 14 13 12 11 10 40 35 30 25 20 15

Machine on lowered stabilisers with forks (CAF) Metric

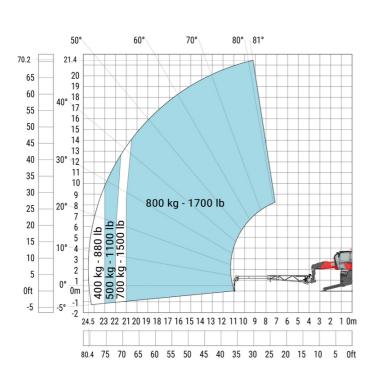


Machine on lowered stabilisers with winch 6000 kg (Metric) Machine on lowered stabilisers with 1500 kg jib with winch (Metric)

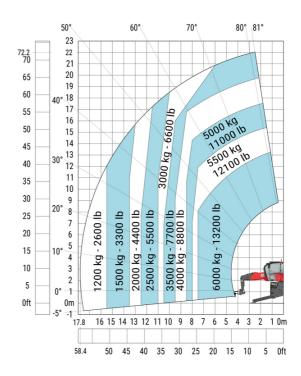




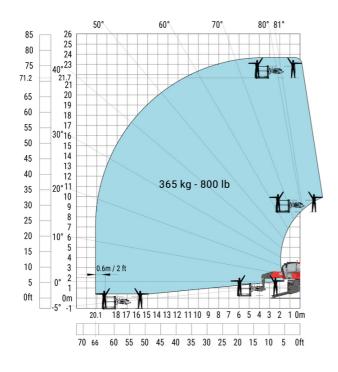
Machine on lowered stabilisers with extensible jib with winch (Metric)

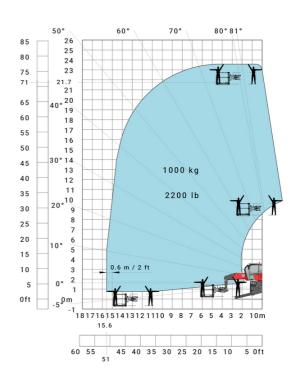


Machine on lowered stabilisers with hook 6000 kg (Metric)



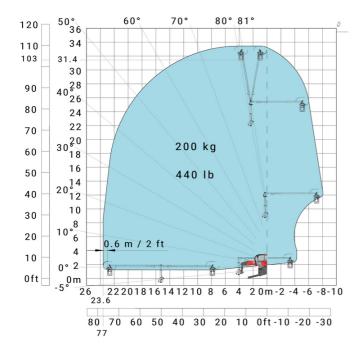
Machine on lowered stabilisers with 365 kg platform Metric Machine on lowered stabilisers with 1000 kg platform Metric

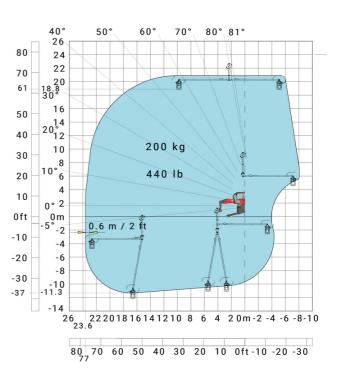




Machine on lowered stabilisers with 3D positive Metric

Machine on lowered stabilisers with 3D positive / negative Metric









Head Office

B.P. 249 - 430 rue de l'Aubinière 44150 Ancenis Cedex - France Tel: +33 (0)2 40 09 10 11 - Fax: +33 (0)2 40 09 10 97 www.manitou.com



This publication provides a description of the configuration versions and options for Manitou products, which may differ for equipment. The equipment presented in this brochure may be part of a series, as an option, or it may not be available, depending on the versions. Manitou reserves the right, at any time and without notice, to amend the specifications described and represented. The specifications provided do not bind the manufacturer. For more details, please contact your Manitou agent. This is not a contractually binding document. The presentation of the products is not contractually binding. List of specifications non-exhaustive. The logos as well as the visual identity of the company are owned by Manitou and cannot be used without authorisation. All rights reserved. The photos and diagrams contained in this brochure are only provided for consultation and information purposes.

MANITOU BF SA - Limited company with board of directors - Share capital: 39,668,399 euros - 857 802 508 RCS Nantes