Technical sheet:

MRT-X 2260

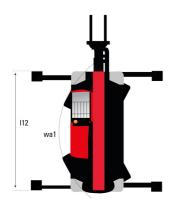
VISION +

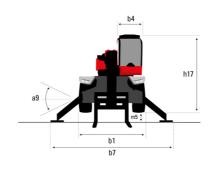


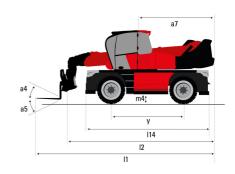


	MRT-X 2260 Created on June 17, 2025 at 8:17 AM
Capacities	Metric
Max. capacity	6000 kg
Max. lifting height	21.80 m
faximum outreach	18.20 m
eight and dimensions	
verall length (with forks)	l1 8.17 m
ength to face of forks	l2 6.97 m
verall width	b1 2.50 m
verall height	h17 3.10 m
verall cab width	b4 0.96 m
round clearance	m4 0.38 m
/heelbase	y 3.05 m
ilt-up angle	a4 12 °
ilt-down angle	a5 110°
urret rotation	360 °
verall weight	18000 kg
orks length / width / section	I / e / s 1200 mm x 100 mm x 60 mm
/heels	
tandard tires	445/65 R22,5
rive wheels (front / rear)	2/2
teering mode	2 wheel steer, 4 wheel steer, Crab mode
tabilisers	
tabilizers Type	Telescopic Duplex
controls with stabs	Stabs Commands Individual or Simultaneou
ingine	
ngine brand	Yanmar
ngine norm	Stage IIIA
ngine model	4TN107FHT-6SMU1
C. Engine power rating / Power	156 Hp / 115 kW
fax. torque / Engine rotation (min)	602 Nm @ 1500 rpm
lumber of cylinders - Capacity of cylinders	4 - 4567 cm³
ingine cooling system	Water cooled
lectric circuit	
lumber of batteries / Battery voltage	2 x 12 V
2V Battery capacity	120 Ah
attery starting current	(EN)850 A
ransmission	(2.7,500)
ransmission type	Hydrostatic
earbox / Number of gears (forward) / Number of gears (reverse)	Speedshift / 2 / 2
fax. travel speed	40 km/h
rawbar pull	8600 daN
arking brake	Automatic negative parking brake
	Oil-immersed multi-discs braking on front & re
ervice brake	axles
erformances	
radeability (laden / unladen)	40.40 % / 45.50 %
ydraulics	
ydraulic pump type	Variable displacement pump
ydraulic flow	172 l/min
ydraulic Pressure	350 bar
ank capacities	
ngine oil	13
uel tank	270 I
oise and vibration	
oise at driving position (LpA)	68 dB
oise to environment (LwA)	108 dB
ibration on hands/arms	< 2.50 m/s²
liscellaneous	· 2.00 mg
teering wheels (front / rear)	2/2
controls	2 / Z 2 Joysticks
ab certification	Cabin ROPS - FOPS level 2
Attachment recognition system (E-Reco)	Standard

MRT-X 2260 - Dimensional drawing







Other data	
Length of frame	
Wheelbase	
Ground clearance	
Counterweight offset (turret at 90°)	
Tilt-up angle	
Tilt-down angle	
Overall length at stabilisers	
External turning radius (over tyres)	
Overall width with stabilisers extended	
Overall height	
Frame leveling corrector	
Ground clearance under front tires on stabilizers	

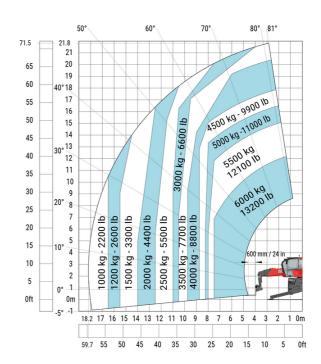
	Metric
l14	5.69 m
у	3.05 m
m4	0.38 m
a7	2.97 m
a4	12 °
a5	110 °
l12	5.30 m
Wa1	4.46 m
b7	5.79 m
h17	3.10 m
a9	+/- 7 °
m5	0.38 m

MRT-X 2260 - Load chart

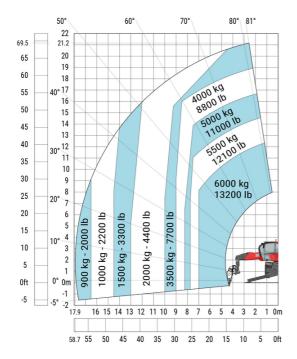
Machine on tires with forks Metric

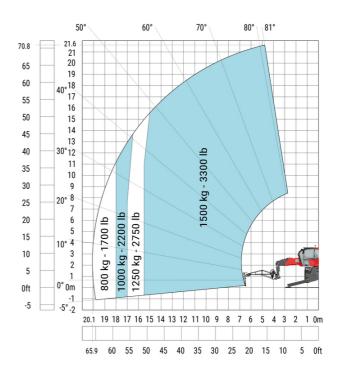
70° 80° 81° 70.2 21.4 50° 20 65 19 60 18 17 55 16 50 15 40° 14 4500 kg - 9900 lb 13 40 12 11 35 10 30 25 20 1500 kg - 3300 lb 2000 kg - 4400 lb 2500 kg - 5500 lb 3000 kg - 6600 lb 4000 kg - 8800 lb 1000 kg - 2200 lb 500 kg - 1100 lb 300 kg - 660 lb 15 10 5 0ft 15 14 13 12 11 10 40 35 30 25 20 15

Machine on lowered stabilisers with forks (CAF) Metric

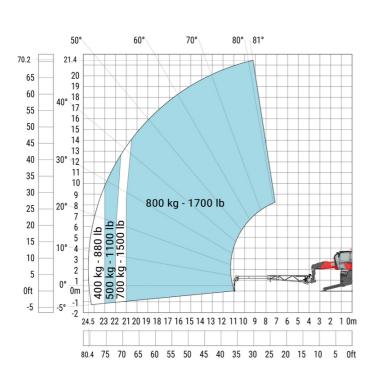


Machine on lowered stabilisers with winch 6000 kg (Metric) Machine on lowered stabilisers with 1500 kg jib with winch (Metric)






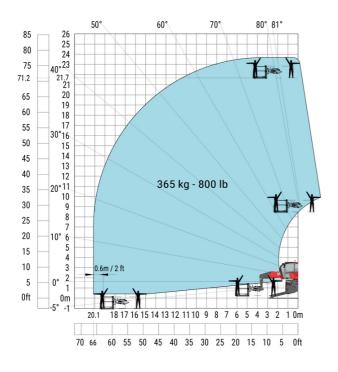
Machine on lowered stabilisers with extensible jib with winch (Metric)

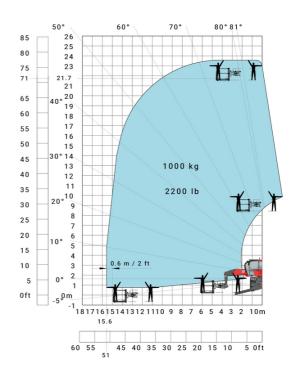


Machine on lowered stabilisers with hook 6000 kg (Metric)



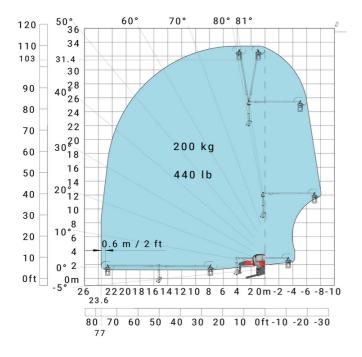
Machine on lowered stabilisers with 365 kg platform Metric Machine on lowered stabilisers with 1000 kg platform Metric

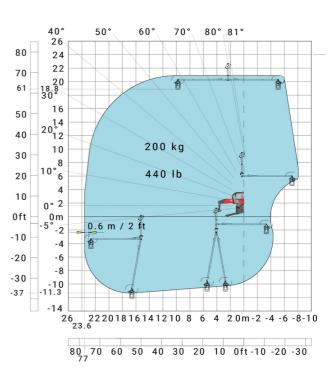





Machine on lowered stabilisers with 3D positive Metric

Machine on lowered stabilisers with 3D positive / negative Metric









Head Office

B.P. 249 - 430 rue de l'Aubinière 44150 Ancenis Cedex - France Tel: +33 (0)2 40 09 10 11 - Fax: +33 (0)2 40 09 10 97 www.manitou.com



This publication provides a description of the configuration versions and options for Manitou products, which may differ for equipment. The equipment presented in this brochure may be part of a series, as an option, or it may not be available, depending on the versions. Manitou reserves the right, at any time and without notice, to amend the specifications described and represented. The specifications provided do not bind the manufacturer. For more details, please contact your Manitou agent. This is not a contractually binding document. The presentation of the products is not contractually binding. List of specifications non-exhaustive. The logos as well as the visual identity of the company are owned by Manitou and cannot be used without authorisation. All rights reserved. The photos and diagrams contained in this brochure are only provided for consultation and information purposes.

MANITOU BF SA - Limited company with board of directors - Share capital: 39,668,399 euros - 857 802 508 RCS Nantes