Technical sheet:

MRT-X 2260

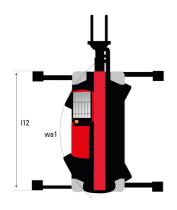
VISION +

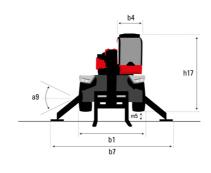


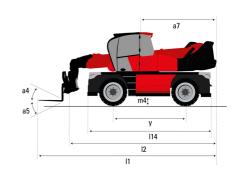


		reated on May 3, 2024 at 7:01:45 AM
Capacities		Metric
fax. capacity		6000 kg
ax. lifting height		21.80 m
lax. outreach		18.20 m
leight and dimensions		
verall length (with forks)	I1	8.17 m
ength to face of forks	12	6.97 m
verall width	b1	2.50 m
verall height	h17	3.10 m
verall cab width	b4	0.96 m
round clearance	m4	0.38 m
heelbase	у	3.05 m
It-up angle	a4	12 °
It-down angle	a5	110 °
urret rotation	uo	360 °
verall weight		18000 kg
•	1/2/2	
orks length / width / section	l/e/s	1200 mm x 100 mm x 60 mm
heels		445/45 P00 5
andard tires		445/65 R22,5
ive wheels (front / rear)		2/2
teering mode		2 wheel steer, 4 wheel steer, Crab mode
abilisers		
abs Type		Telescopic Duplex
ontrols with stabs		Stabs Commands Individual or Simultaneous
ngine		
ngine brand		Yanmar
ngine norm		Stage IIIA
ngine model		4TN107FHT-6SMU1
C. Engine power rating / Power		156 Hp / 115 kW
ax. torque / Engine rotation (min)		602 Nm @ 1500 rpm
umber of cylinders - Capacity of cylinders		4 - 4567 cm ³
ngine cooling system		Water cooled
lectric circuit		
umber of batteries / Battery voltage		2 x 12 V
2V Battery capacity		120 Ah
attery starting current		(EN)850 A
ransmission		(LIV)000 A
		Understatio
ransmission type		Hydrostatic
earbox / Number of gears (forward) / Number of gears (reverse)		Speedshift / 2 / 2
ax. travel speed		40 km/h
rawbar pull		8600 daN
arking brake		Automatic negative parking brake
ervice brake		Oil-immersed multi-discs braking on front & re axles
erformances		dxics
		40.40 % / 45.50 %
radeability (laden / unladen)		40.40 % / 45.50 %
ydraulics		
ydraulic pump type		Variable displacement pump
ydraulic flow		185 l/min
ydraulic Pressure		350 bar
nk capacities		
igine oil		13 l
draulic oil		260 l
el tank		270 I
sise and vibration		
ise at driving position (LpA)		68 dB
oise to environment (LwA)		108 dB
bration to whole hand/arm		< 2.50 m/s²
iscellaneous		
teering wheels (front / rear)		2/2
ontrols		2 Joysticks
afety cab homologation		ROPS - FOPS level 2 cab
ttachment recognition system (E-Reco)		Standard

MRT-X 2260 - Dimensional drawing








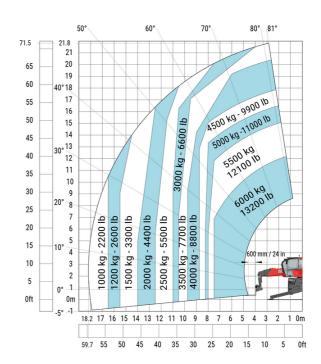
Other data Control of the Control of		Metric
Length of frame	l14	5.69 m
Wheelbase	у	3.05 m
Ground clearance	m4	0.38 m
Counterweight offset (turret at 90°)	a7	2.97 m
Tilt-up angle	a4	12 °
Tilt-down angle	a5	110 °
Overall length at stabilisers	l12	5.30 m
External turning radius (over tyres)	Wa1	4.46 m
Overall width with stabilisers extended	b7	5.79 m
Overall height	h17	3.10 m
Frame leveling corrector	a9	+/- 7 °
Ground clearance under front tires on stabilizers	m5	0.43 m

MRT-X 2260 - Load chart

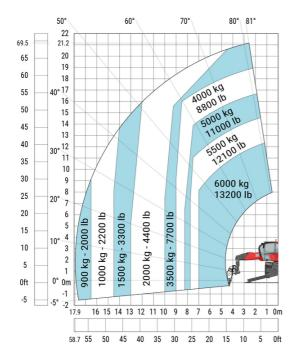
Machine on tyres with forks Metric

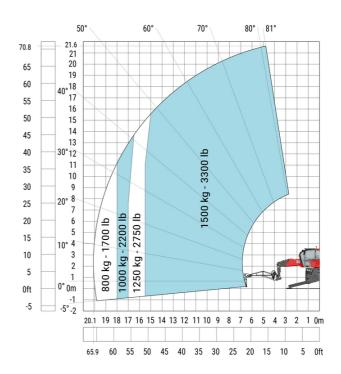


Machine on lowered stabilisers with forks (CAF) Metric



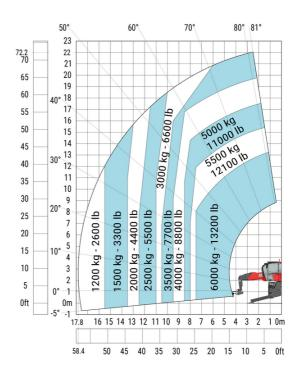
Machine on lowered stabilisers with winch 6000 kg (Metric) Machine on lowered stabilisers with 1500 kg jib with winch (Metric)



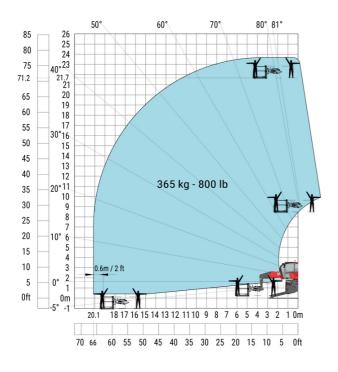


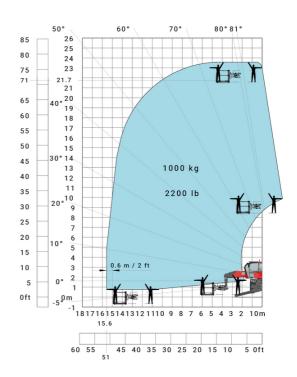
Machine on lowered stabilisers with extensible jib with winch (Metric)

Machine on lowered stabilisers with hook 6000 kg (Metric)



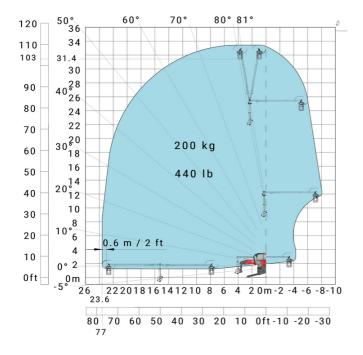
Machine on lowered stabilisers with 365 kg platform Metric Machine on lowered stabilisers with 1000 kg platform Metric

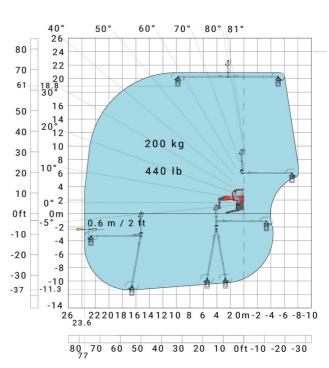




Machine on lowered stabilisers with 3D positive Metric

Machine on lowered stabilisers with 3D positive / negative Metric









Head Office

B.P. 249 - 430 rue de l'Aubinière 44150 Ancenis Cedex - France Tel: +33 (0)2 40 09 10 11 - Fax: +33 (0)2 40 09 10 97 www.manitou.com



This publication provides a description of the configuration versions and options for Manitou products, which may differ for equipment. The equipment presented in this brochure may be part of a series, as an option, or it may not be available, depending on the versions. Manitou reserves the right, at any time and without notice, to amend the specifications described and represented. The specifications provided do not bind the manufacturer. For more details, please contact your Manitou agent. This is not a contractually binding document. The presentation of the products is not contractually binding. List of specifications non-exhaustive. The logos as well as the visual identity of the company are owned by Manitou and cannot be used without authorisation. All rights reserved. The photos and diagrams contained in this brochure are only provided for consultation and information purposes.

MANITOU BF SA - Limited company with board of directors - Share capital: 39,668,399 euros - 857 802 508 RCS Nantes