Technical sheet:

MRT-X 2260

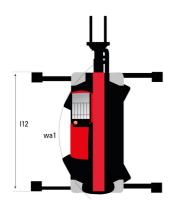
VISION +

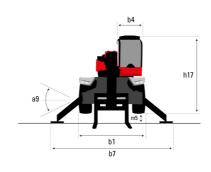


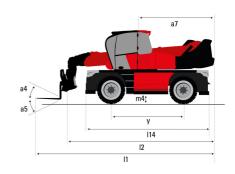


	MRT-X 2260 Created on May 4, 2024 at 3:36:49 A	MRT-X 2260 Created on May 4, 2024 at 3:36:49 AM UTC	
Capacities	Metric		
Max. capacity	6000 kg		
Max. lifting height	21.80 m		
Max. outreach	18.20 m		
Weight and dimensions			
Overall length (with forks)	l1 8.17 m		
Length to face of forks	l2 6.97 m		
Overall width	b1 2.50 m		
Overall height	h17 3.10 m		
Overall cab width	b4 0.96 m		
Ground clearance	m4 0.38 m		
Wheelbase	y 3.05 m		
Tilt-up angle	a4 12 °		
Tilt-down angle	a5 110°		
Turret rotation	360°		
Overall weight	18000 kg		
Forks length / width / section	l / e / s 1200 mm x 100 mm x 60 mm		
Wheels			
Standard tires	445/65 R22,5		
Drive wheels (front / rear)	2/2		
Steering mode	2 wheel steer, 4 wheel steer, Crab mode		
Stabilisers			
Stabs Type	Telescopic Duplex		
Controls with stabs	Stabs Commands Individual or Simultaneo	us	
Engine			
Engine brand	Yanmar		
Engine norm	Stage IIIA		
Engine model	4TN107FHT-6SMU1		
I.C. Engine power rating / Power	156 Hp / 115 kW		
Max. torque / Engine rotation (min)	602 Nm @ 1500 rpm		
Number of cylinders - Capacity of cylinders	4 - 4567 cm ³		
Engine cooling system	Water cooled		
Electric circuit			
Number of batteries / Battery voltage	2 x 12 V		
12V Battery capacity	120 Ah		
Battery starting current	(EN)850 A		
Transmission			
Transmission type	Hydrostatic		
Gearbox / Number of gears (forward) / Number of gears (reverse)	Speedshift / 2 / 2		
Max. travel speed	40 km/h		
Drawbar pull	8600 daN		
Parking brake	Automatic negative parking brake		
Service brake	Oil-immersed multi-discs braking on front &	rear	
	axles		
Performances			
Gradeability (laden / unladen)	40.40 % / 45.50 %		
Hydraulics			
Hydraulic pump type	Variable displacement pump		
Hydraulic flow	185 l/min		
Hydraulic Pressure	350 bar		
Tank capacities			
Engine oil	13		
Hydraulic oil	260		
Fuel tank	270 l		
Noise and vibration			
Noise at driving position (LpA)	68 dB		
Noise to environment (LwA)	108 dB		
Vibration to whole hand/arm	< 2.50 m/s ²		
Miscellaneous			
Steering wheels (front / rear)	2/2		
Controls	2 Joysticks		
Safety cab homologation	ROPS - FOPS level 2 cab		
Attachment recognition system (E-Reco)	Standard		

MRT-X 2260 - Dimensional drawing








5.69 m 3.05 m 0.38 m 2.97 m 12 ° 110 ° 5.30 m 4.46 m 5.79 m 3.10 m +/- 7 ° 0.43 m

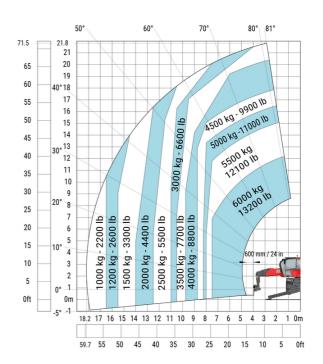
Other data	
Length of frame	I14
Wheelbase	у
Ground clearance	m4
Counterweight offset (turret at 90°)	a7
Tilt-up angle	a4
Tilt-down angle	a5
Overall length at stabilisers	l12
External turning radius (over tyres)	Wa1
Overall width with stabilisers extended	b7
Overall height	h17
Frame leveling corrector	a9
Ground clearance under front tires on stabilizers	m5

MRT-X 2260 - Load chart

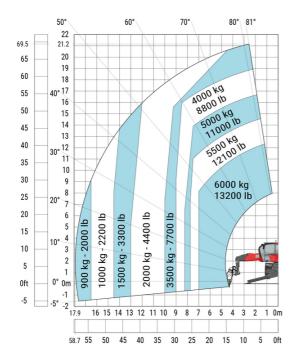
Machine on tyres with forks Metric

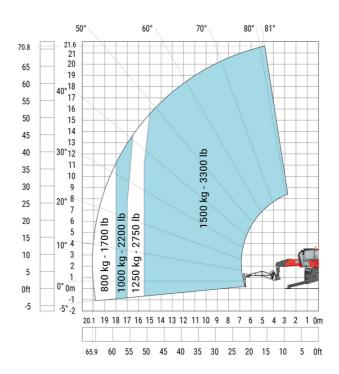


Machine on lowered stabilisers with forks (CAF) Metric




Machine on lowered stabilisers with winch 6000 kg (Metric) Machine on lowered stabilisers with 1500 kg jib with winch (Metric)

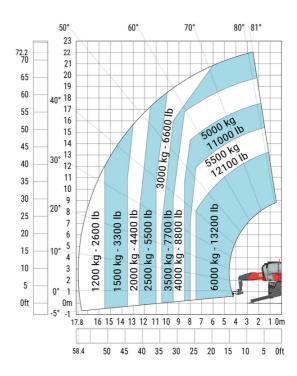




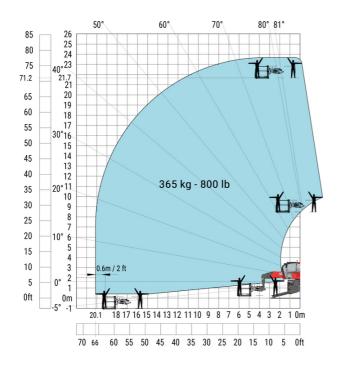
Machine on lowered stabilisers with extensible jib with winch (Metric)

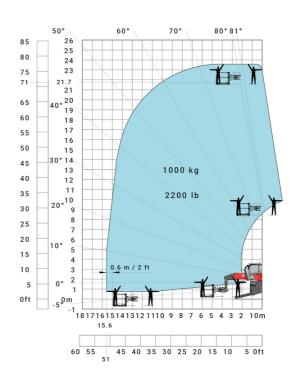


Machine on lowered stabilisers with hook 6000 kg (Metric)



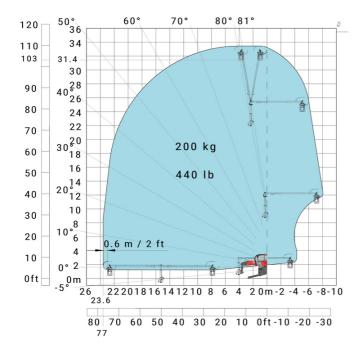
Machine on lowered stabilisers with 365 kg platform Metric Machine on lowered stabilisers with 1000 kg platform Metric

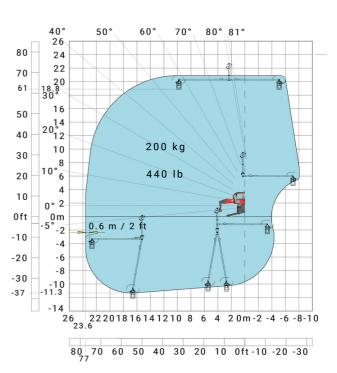




Machine on lowered stabilisers with 3D positive Metric

Machine on lowered stabilisers with 3D positive / negative Metric









Head Office

B.P. 249 - 430 rue de l'Aubinière 44150 Ancenis Cedex - France Tel: +33 (0)2 40 09 10 11 - Fax: +33 (0)2 40 09 10 97 www.manitou.com



This publication provides a description of the configuration versions and options for Manitou products, which may differ for equipment. The equipment presented in this brochure may be part of a series, as an option, or it may not be available, depending on the versions. Manitou reserves the right, at any time and without notice, to amend the specifications described and represented. The specifications provided do not bind the manufacturer. For more details, please contact your Manitou agent. This is not a contractually binding document. The presentation of the products is not contractually binding. List of specifications non-exhaustive. The logos as well as the visual identity of the company are owned by Manitou and cannot be used without authorisation. All rights reserved. The photos and diagrams contained in this brochure are only provided for consultation and information purposes.

MANITOU BF SA - Limited company with board of directors - Share capital: 39,668,399 euros - 857 802 508 RCS Nantes