Technical sheet :

MRT-X 2260

VISION +





мят-х 2260 Created on May 5, 2024 at 2:29:32 AM UT	MRT-X 2260	Created	on May	5,	2024	at	2:29:32	AM	UT	C
--	------------	---------	--------	----	------	----	---------	----	----	---

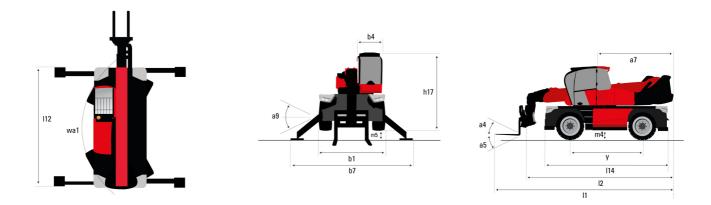
Metric 6000 kg 21.80 m 18.20 m

pacities X. capacity V. Kitop build	
x. lifting height	
x. outreach	
ight and dimensions	
erall length (with forks)	11
ngth to face of forks	12
erall width	b1
erall height	h17
erall cab width	b4
und clearance	m4
eelbase	y
-up angle	a4
-down angle	a5
	dű
ret rotation	
erall weight	
ks length / width / section	l/e/s 1
eels	
ndard tires	
ve wheels (front / rear)	
ering mode	2 whee
bilisers	
bs Type	
ntrols with stabs	Stabs Co
jine	
jine brand	
gine norm	
jine model	
Engine power rating / Power	
x. torque / Engine rotation (min)	
mber of cylinders - Capacity of cylinders	
jine cooling system	
ctric circuit	
mber of batteries / Battery voltage	
/ Battery capacity	
tery starting current	
nsmission	
nsmission type	
arbox / Number of gears (forward) / Number of gears (reverse)	
x. travel speed	
wbar pull	
king brake	Aut
	Oil-immers
vice brake	
formances	
ideability (laden / unladen)	
Iraulics	
Iraulic pump type	v
traulic flow	
draulic Pressure	
ık capacities	
jine oil	
traulic oil	
el tank	
ise and vibration	
ise at driving position (LpA)	
ise to environment (LwA)	
ration to whole hand/arm	
scellaneous	
ering wheels (front / rear)	

0.47
8.17 m
6.97 m
2.50 m
3.10 m
0.96 m
0.38 m
3.05 m
12 °
110 °
360 °
18000 kg
1200 mm x 100 mm x 60 mm
445/65 R22,5
2/2
2 wheel steer, 4 wheel steer, Crab mode
Telescopic Duplex
Stabs Commands Individual or Simultaneous
Yanmar
Stage IIIA
4TN107FHT-6SMU1
156 Hp / 115 kW
602 Nm @ 1500 rpm
4 - 4567 cm ³
Water cooled
2 x 12 V
120 Ah
(EN)850 A
Hudrostatia
Hydrostatic
Speedshift / 2 / 2
40 km/h
8600 daN
Automatic negative parking brake
Oil-immersed multi-discs braking on front & rear axles
40.40 % / 45.50 %
Variable displacement pump
185 l/min
350 bar
13
260 I
270 I
68 dB
00 UD
108 dB
108 dB
108 dB
108 dB < 2.50 m/s²
108 dB < 2.50 m/s² 2 / 2

Standard

MRT-X 2260 - Dimensional drawing




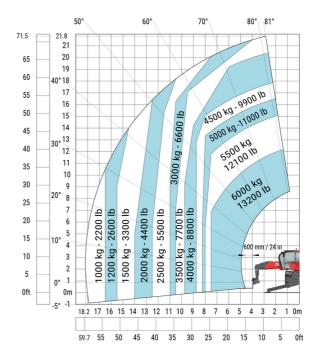
Other data		Metric
Length of frame	114	5.69 m
Wheelbase	у	3.05 m
Ground clearance	m4	0.38 m
Counterweight offset (turret at 90°)	a7	2.97 m
Tilt-up angle	a4	12 °
Tilt-down angle	a5	110 °
Overall length at stabilisers	112	5.30 m
External turning radius (over tyres)	Wa1	4.46 m
Overall width with stabilisers extended	b7	5.79 m
Overall height	h17	3.10 m
Frame leveling corrector	a9	+/- 7 °
Ground clearance under front tires on stabilizers	m5	0.43 m

MRT-X 2260 - Load chart

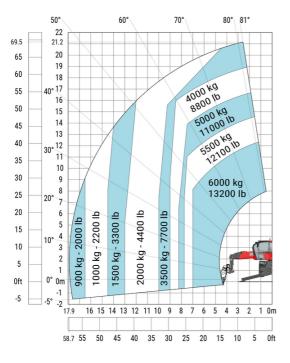
Machine on tyres with forks Metric





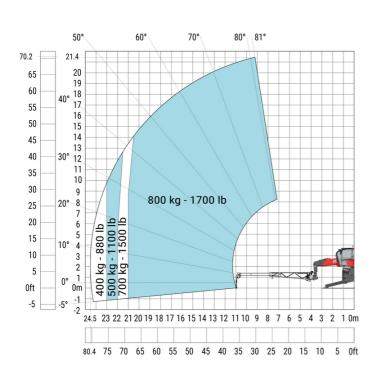



Machine on lowered stabilisers with winch 6000 kg (Metric) Machine on lowered stabilisers with 1500 kg jib with winch (Metric)



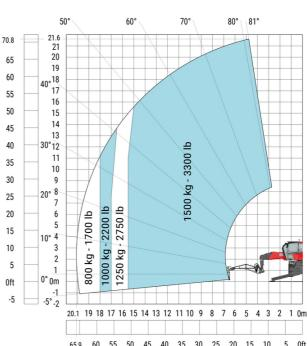
Machine on lowered stabilisers with extensible jib with winch (Metric)

Machine on lowered stabilisers with hook 6000 kg (Metric)






65.9 60 55 50 45 40 35 30 25 20 15 10 5 Oft

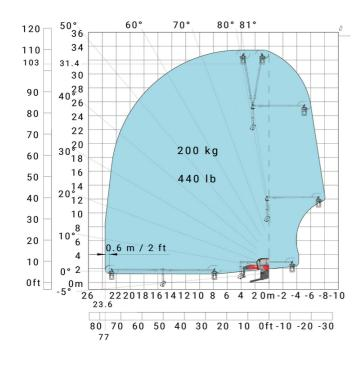


Machine on lowered stabilisers with 365 kg platform Metric Machine on lowered stabilisers with 1000 kg platform Metric

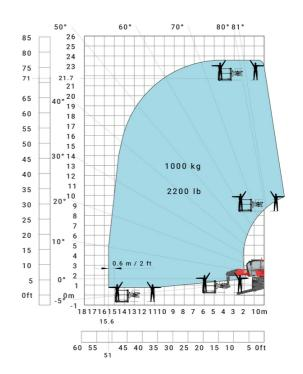


Machine on lowered stabilisers with 3D positive Metric

Machine on lowered stabilisers with 3D positive / negative Metric



40° 50° 60° 70° 80° 81° 26 80 24 22 70 20 18.8 30 f 61 16 50 20¹⁴ 12 40 200 kg 10 30 10°⁸6 440 lb 20 4 10 0° 2 2 0 m 5 * 0 f t 0.6 m / 2 ft Ê -2 -10 f -4 -20 -6 -8 -30 -10 -11.3 -37 -14 26 22201816141210 8 23.6 6 4 20m-2-4-6-8-10 80 77 60 50 40 30 20 10 0ft -10 -20 -30





Head Office B.P. 249 - 430 rue de l'Aubinière 44150 Ancenis Cedex - France Tel: +33 (0)2 40 09 10 11 - Fax: +33 (0)2 40 09 10 97 www.manitou.com



This publication provides a description of the configuration versions and options for Manitou products, which may differ for equipment. The equipment presented in this brochure may be part of a series, as an option, or it may not be available, depending on the versions. Manitou reserves the right, at any time and without notice, to amend the specifications described and represented. The specifications provided do not bind the manufacturer. For more details, please contact your Manitou agent. This is not a contractually binding document. The presentation of the products is not contractually binding. List of specifications non-exhaustive. The logos as well as the visual identity of the company are owned by Manitou and cannot be used without authorisation. All rights reserved. The photos and diagrams contained in this brochure are only provided for consultation and information purposes.

MANITOU BF SA - Limited company with board of directors - Share capital: 39,668,399 euros - 857 802 508 RCS Nantes