Technical sheet:

MRT-X 2260

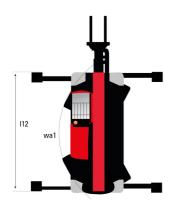
VISION +

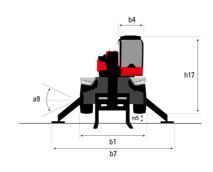


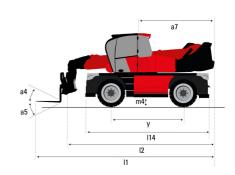


| | MRT-X 2260 Crea | ited on 19 May 2024 at 6:44:04 PM L | |
|--|------------------------|---|--|
| Capacities | | Metric | |
| ax. capacity | | 6000 kg | |
| ax. lifting height | | 21.80 m | |
| ax. outreach | | 18.20 m | |
| eight and dimensions | | | |
| rerall length (with forks) | l1 | 8.17 m | |
| ngth to face of forks | 12 | 6.97 m | |
| erall width | b1 | 2.50 m | |
| rerall height | h17 | 3.10 m | |
| rerall cab width | b4 | 0.96 m | |
| ound clearance | m4 | 0.38 m | |
| heelbase | у | 3.05 m | |
| t-up angle | a4 | 12 ° | |
| t-down angle | a5 | 110 ° | |
| rret rotation | | 360 ° | |
| erall weight | | 18000 kg | |
| rks length / width / section | I/e/s | 1200 mm x 100 mm x 60 mm | |
| neels | | | |
| andard tires | | 445/65 R22,5 | |
| ive wheels (front / rear) | | 2 / 2 | |
| eering mode | | 2 wheel steer, 4 wheel steer, Crab mode | |
| abilisers | | | |
| abs Type | | Telescopic Duplex | |
| ontrols with stabs | | Stabs Commands Individual or Simultaneous | |
| gine | | | |
| gine brand | | Yanmar | |
| gine norm | | Stage IIIA | |
| gine model | | 4TN107FHT-6SMU1 | |
| . Engine power rating / Power | | 156 Hp / 115 kW | |
| ax. torque / Engine rotation (min) | | 602 Nm @ 1500 rpm | |
| umber of cylinders - Capacity of cylinders | | 4 - 4567 cm³ | |
| ngine cooling system | | Water cooled | |
| ectric circuit | | | |
| ımber of batteries / Battery voltage | | 2 x 12 V | |
| V Battery capacity | | 120 Ah | |
| ittery starting current | | (EN)850 A | |
| ansmission | | | |
| ansmission type | | Hydrostatic | |
| earbox / Number of gears (forward) / Number of gears (reverse) | | Speedshift / 2 / 2 | |
| ax. travel speed | | 40 km/h | |
| awbar pull | | 8600 daN | |
| rking brake | | Automatic negative parking brake | |
| | | Oil-immersed multi-discs braking on front & rea | |
| rvice brake | | axles | |
| erformances | | | |
| adeability (laden / unladen) | | 40.40 % / 45.50 % | |
| draulics | | | |
| rdraulic pump type | | Variable displacement pump | |
| draulic flow | | 185 l/min | |
| draulic Pressure | | 350 bar | |
| nk capacities | | | |
| gine oil | | 13 I | |
| el tank | | 270 l | |
| ise and vibration | | | |
| ise at driving position (LpA) | | 68 dB | |
| ise to environment (LwA) | | 108 dB | |
| oration on hands/arms | | < 2.50 m/s² | |
| scellaneous | | | |
| eering wheels (front / rear) | | 2 / 2 | |
| ontrols | | 2 Joysticks | |
| fety cab homologation | | ROPS - FOPS level 2 cab | |
| ttachment recognition system (E-Reco) | | Standard | |

MRT-X 2260 - Dimensional drawing








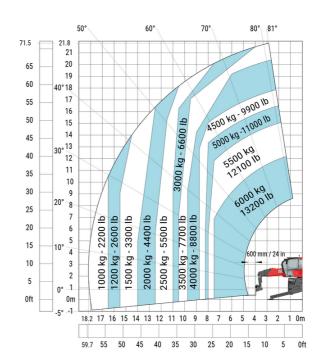
| | Metric |
|-----|--|
| l14 | 5.69 m |
| у | 3.05 m |
| m4 | 0.38 m |
| a7 | 2.97 m |
| a4 | 12 ° |
| a5 | 110 ° |
| l12 | 5.30 m |
| Wa1 | 4.46 m |
| b7 | 5.79 m |
| h17 | 3.10 m |
| a9 | +/- 7 ° |
| m5 | 0.43 m |
| | y m4 a7 a4 a5 I12 Wa1 b7 h17 |

MRT-X 2260 - Load chart

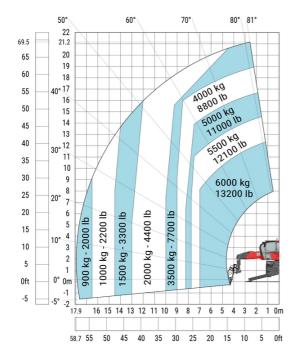
Machine on tyres with forks Metric

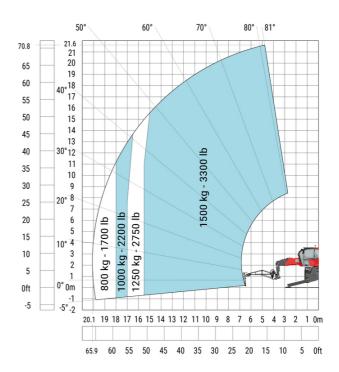


Machine on lowered stabilisers with forks (CAF) Metric



Machine on lowered stabilisers with winch 6000 kg (Metric) Machine on lowered stabilisers with 1500 kg jib with winch (Metric)

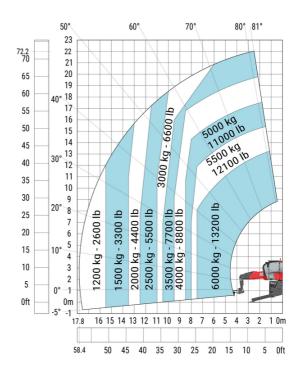




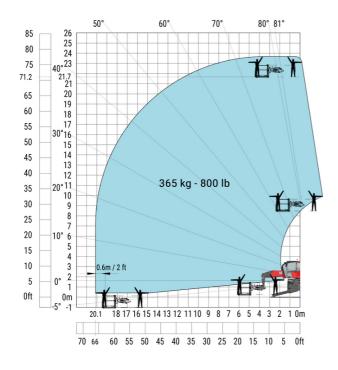
Machine on lowered stabilisers with extensible jib with winch (Metric)

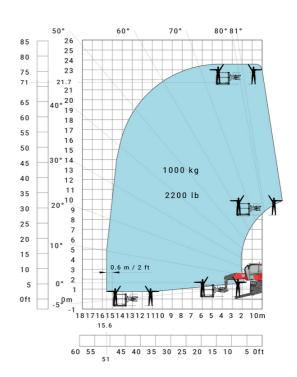
50° 60° 81° 70° 80° 21.4 70.2 20 65 19 40° 18 17 55 16 50 15 14 45 13 40 30° 12 35 10 30 800 kg - 1700 lb 20° 8 25 7 6 5 4) kg - 880 lb) kg - 1100 lb) kg - 1500 lb 20 15 10 3 0ft -5 -2 23 22 21 20 19 18 17 16 15 14 13 12 11 10 9 4 3 8 80.4 75 70 65 60 55 50 45 40 35 30 25 20 15 10

Machine on lowered stabilisers with hook 6000 kg (Metric)



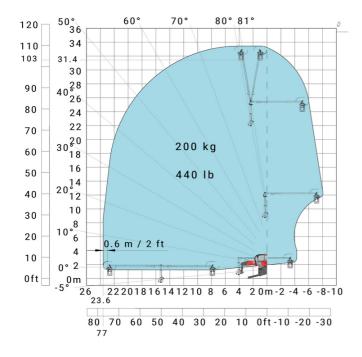
Machine on lowered stabilisers with 365 kg platform Metric Machine on lowered stabilisers with 1000 kg platform Metric

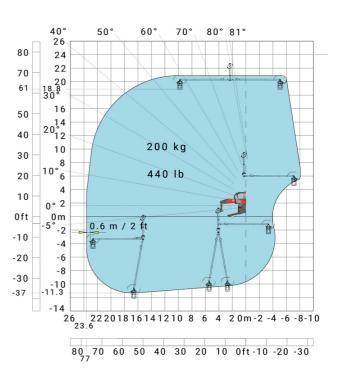




Machine on lowered stabilisers with 3D positive Metric

Machine on lowered stabilisers with 3D positive / negative Metric









Head Office

B.P. 249 - 430 rue de l'Aubinière 44150 Ancenis Cedex - France Tel: +33 (0)2 40 09 10 11 - Fax: +33 (0)2 40 09 10 97 www.manitou.com



This publication provides a description of the configuration versions and options for Manitou products, which may differ for equipment. The equipment presented in this brochure may be part of a series, as an option, or it may not be available, depending on the versions. Manitou reserves the right, at any time and without notice, to amend the specifications described and represented. The specifications provided do not bind the manufacturer. For more details, please contact your Manitou agent. This is not a contractually binding document. The presentation of the products is not contractually binding. List of specifications non-exhaustive. The logos as well as the visual identity of the company are owned by Manitou and cannot be used without authorisation. All rights reserved. The photos and diagrams contained in this brochure are only provided for consultation and information purposes.

MANITOU BF SA - Limited company with board of directors - Share capital: 39,668,399 euros - 857 802 508 RCS Nantes