Technical sheet:

MRT-X 2545

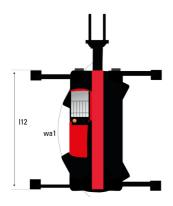
VISION

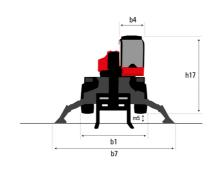


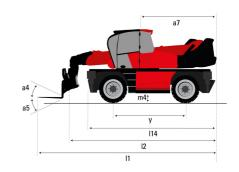


	MRT-X 2545 Created on September 10, 2025 a	L I. IO AM U
Capacities	Metric	
Max. capacity	4500 kg	
Max. lifting height	24.60 m	
Maximum outreach	19.50 m	
Veight and dimensions		
verall length (with forks)	l1 8.92 m	
ength to face of forks	l2 7.72 m	
verall width	b1 2.48 m	
verall height	h17 3.04 m	
verall cab width	b4 0.96 m	
Fround clearance	m4 0.37 m	
/heelbase	y 2.73 m	
ilt-up angle	a4 10 °	
ilt-down angle	a5 107°	
urret rotation	400 °	
verall weight	15910 kg	
orks length / width / section	I / e / s 1200 mm x 125 mm x 5	i0 mm
/heels		
tandard tires	18-19,5	
rive wheels (front / rear)	2/2	
teering mode	2 wheel steer, 4 wheel steer,	Crab mode
Tabilisers	2 meet deetj 1 meet deetj	Oldo Illodo
tabilizers Type	Spider Type	
Controls with stabs	Stabs Commands Individual or	Simultaneous
ngine	Stabs commands individual or	Simultaneous
ngine brand	Deutz	
ngine norm	Stage IIIA	
ngine model	TCD 3.6 L4	
C. Engine power rating / Power	116 Hp / 85 kW	
		~
Aax. torque / Engine rotation (min)	460 Nm @ 1600 rpi 4 - 3620 cm³	11
Number of cylinders - Capacity of cylinders		
ingine cooling system	Water cooled	
	2 v 12 V	
lumber of batteries / Battery voltage	2 x 12 V	
2V Battery capacity	120 Ah	
lattery starting current	(EN)850 A	
Transmission		
ransmission type	Hydrostatic	
lumber of gears (forward / reverse)	2/2	
Max. travel speed	40 km/h	
rawbar pull	9700 daN	
Parking brake	Automatic negative parkir	
Service brake	Oil-immersed multi-discs braking axles	on front & rea
reformances	and and	
Gradeability (laden / unladen)	48.70 % / 49.80 %	
ydraulics	40.70 /0 / 42.00 /0	
lydraulic pump type	Variable displacement	numn
lydraulic flow	116 l/min	pullip
lydraulic Pressure	275 bar	
	Z/3 bdl	
ank capacities	111	
ngine oil		
uel tank	130 l	
loise and vibration		
oise at driving position (LpA)	68 dB	
loise to environment (LwA)	106 dB	
ibration on hands/arms	< 2.50 m/s ²	
teering wheels (front / rear)	2/2	
discellaneous Steering wheels (front / rear) Controls Cab certification	2 / 2 2 Joysticks Cabin ROPS - FOPS lev	

MRT-X 2545 - Dimensional drawing





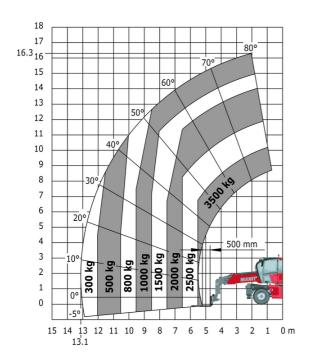


Other data	
Length of frame	
Wheelbase	
Ground clearance	
Counterweight offset (turret at 90°)	
Tilt-up angle	
Tilt-down angle	
Overall length at stabilisers	
External turning radius (over tyres)	
Overall width with stabilisers extended	
Overall height	
Ground clearance under front tires on stabilizers	

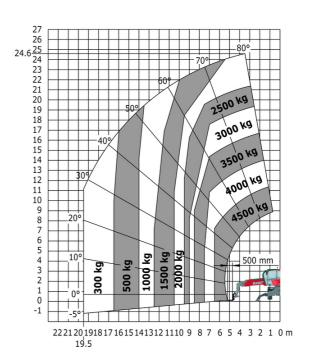
	Metric
l14	4.97 m
у	2.73 m
m4	0.37 m
a7	3.02 m
a4	10 °
a5	107 °
l12	4.71 m
Wa1	4.16 m
b7	4.98 m
h17	3.04 m
m5	0.18 m

MRT-X 2545 - Load chart

Machine on tires with forks Metric

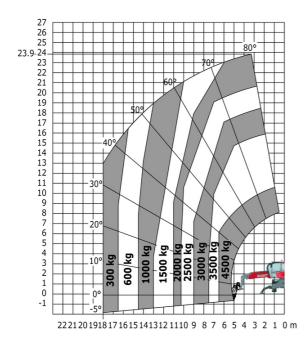


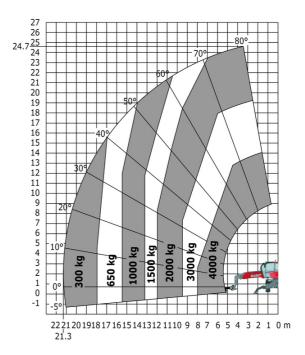
Machine on lowered stabilisers with forks Metric



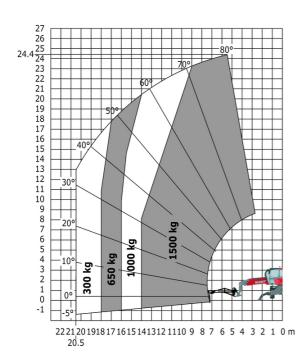
Machine on lowered stabilisers with winch 5000 kg Metric

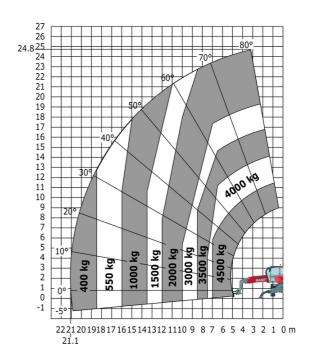
Machine on lowered stabilisers with 4000 kg jib (Metric)



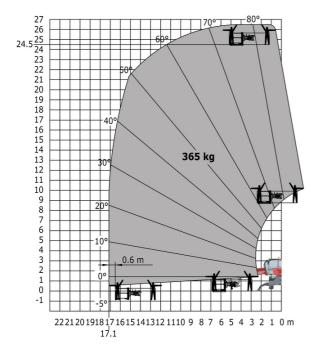


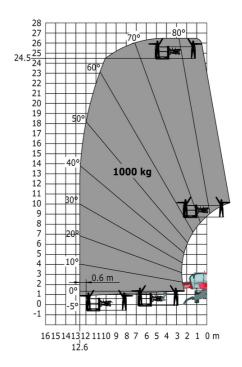
Machine on lowered stabilisers with 1500 kg jib with winch Machine on lowered stabilisers with hook 5000 kg (Metric) (Metric)





Machine on lowered stabilisers with 365 kg platform Metric Machine on lowered stabilisers with 1000 kg platform Metric









Head Office

B.P. 249 - 430 rue de l'Aubinière 44150 Ancenis Cedex - France Tel: +33 (0)2 40 09 10 11 - Fax: +33 (0)2 40 09 10 97 www.manitou.com



This publication provides a description of the configuration versions and options for Manitou products, which may differ for equipment. The equipment presented in this brochure may be part of a series, as an option, or it may not be available, depending on the versions. Manitou reserves the right, at any time and without notice, to amend the specifications described and represented. The specifications provided do not bind the manufacturer. For more details, please contact your Manitou agent. This is not a contractually binding document. The presentation of the products is not contractually binding. List of specifications non-exhaustive. The logos as well as the visual identity of the company are owned by Manitou and cannot be used without authorisation. All rights reserved. The photos and diagrams contained in this brochure are only provided for consultation and information purposes.

MANITOU BF SA - Limited company with board of directors - Share capital: 39,668,399 euros - 857 802 508 RCS Nantes