Technical sheet:

# **MRT-X 2570**

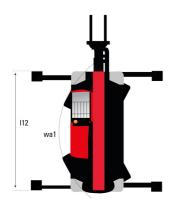
#### **VISION** +

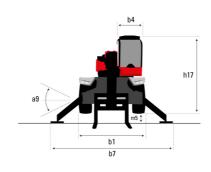


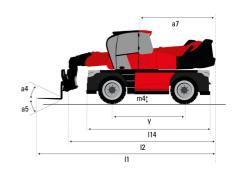


	<b>MRT-X 2570</b> Crea	ated on September 9, 2025 at 9:20 PM U
Capacities		Metric
Max. capacity		7000 kg
Max. lifting height		24.80 m
Maximum outreach		20.50 m
Veight and dimensions		
overall length (with forks)	I1	8.87 m
ength to face of forks	12	7.67 m
verall width	b1	2.50 m
verall height	h17	3.10 m
Overall cab width	b4	0.96 m
round clearance	m4	0.36 m
/heelbase	у	3.25 m
ilt-up angle	a4	12 °
ilt-down angle	a5	110 °
urret rotation	20	360 °
Iverall weight		21300 kg
orks length / width / section	l/e/s	1200 mm x 125 mm x 60 mm
/heels	17673	1200 11111 X 123 11111 X 00 111111
tandard tires		445/65 R22,5
narioard tries  Drive wheels (front / rear)		2 / 2
teering mode		2 / Z 2 wheel steer, 4 wheel steer, Crab mode
tabilisers		2 Wileer Steer, 4 Wileer Steer, Clab Hode
		Telegoppie Dumley
tabilizers Type		Telescopic Duplex
controls with stabs		Stabs Commands Individual or Simultaneous
ngine		V.
ngine brand		Yanmar
ngine norm		Stage IIIA
ngine model		4TN107FTT-6SMU1
C. Engine power rating / Power		173 Hp / 127 kW
Max. torque / Engine rotation (min)		805 Nm @ 1500 rpm
lumber of cylinders - Capacity of cylinders		4 - 4567 cm³
ngine cooling system		Water cooled
lectric circuit		
lumber of batteries / Battery voltage		2 x 12 V
2V Battery capacity		120 Ah
lattery starting current		(EN)850 A
ransmission		
ransmission type		Hydrostatic
earbox / Number of gears (forward) / Number of gears (reverse)		Speedshift / 2 / 2
fax. travel speed		40 km/h
rawbar pull		9200 daN
arking brake		Automatic negative parking brake
ervice brake		Oil-immersed multi-discs braking on front & rea axles
terformances		
Gradeability (laden / unladen)		32.40 % / 41.40 %
lydraulics		32110 107 11110 10
lydraulic pump type		Variable displacement pump
lydraulic flow		172 l/min
lydraulic Pressure		350 bar
ank capacities		
ngine oil		13
uel tank		320
oise and vibration		3201
oise at driving position (LpA)		47 JD
		67 dB
loise to environment (LwA)		108 dB
fibration on hands/arms		< 2.50 m/s²
Aiscellaneous		
teering wheels (front / rear)		2/2
Controls		2 Joysticks
Cab certification		Cabin ROPS - FOPS level 2

## MRT-X 2570 - Dimensional drawing





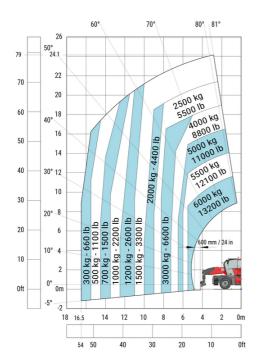


Other data	
Length of frame	
Wheelbase	
Ground clearance	
Counterweight offset (turret at 90Ű)	
Tilt-up angle	
Tilt-down angle	
Overall length at stabilisers	
External turning radius (over tyres)	
Overall width with stabilisers extended	
Overall height	
Frame leveling corrector	
Ground clearance under front tires on stabilizers	


	Metric
l14	5.92 m
у	3.25 m
m4	0.36 m
a7	3.45 m
a4	12 °
a5	110°
l12	5.62 m
Wa1	4.63 m
b7	6.04 m
h17	3.10 m
a9	+/- 7 °
m5	0.40 m

#### MRT-X 2570 - Load chart

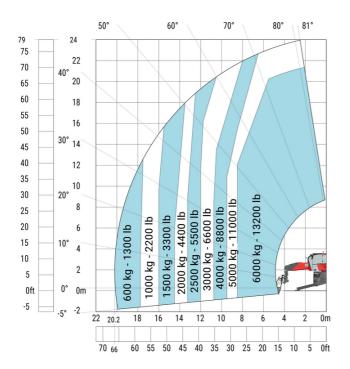
#### Machine on tires with forks Metric

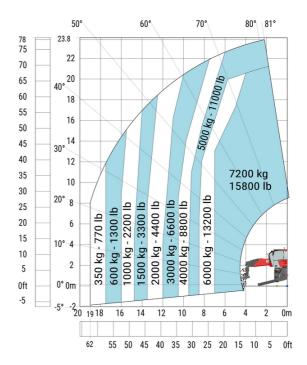


#### Machine on lowered stabilisers with forks Metric



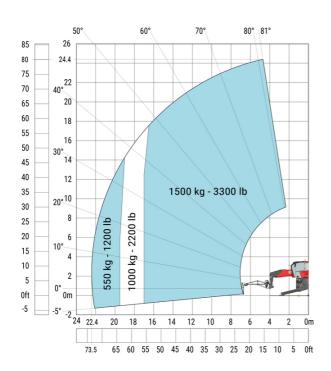
Machine on lowered stabilisers with winch 6000 kg (Metric) Machine on lowered stabilisers with winch 7200 kg (metric)

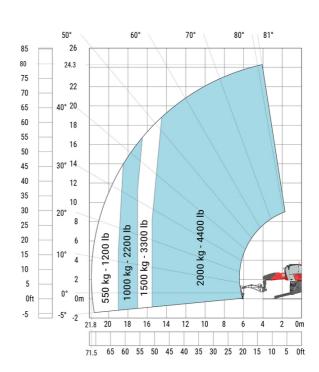




## Machine on lowered stabilisers with 1500 kg jib Metric

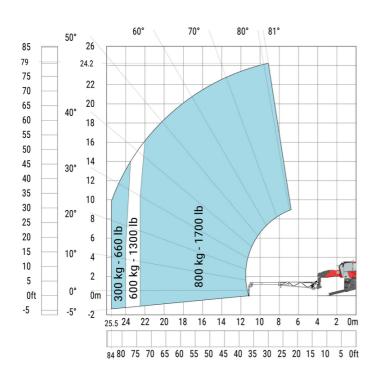
## Machine on lowered stabilisers with 2000 kg jib (Metric)

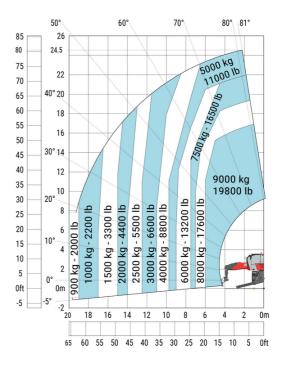




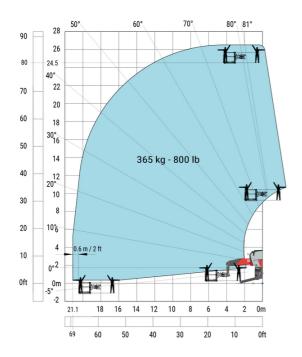
Machine on lowered stabilisers with extensible jib with winch (Metric)

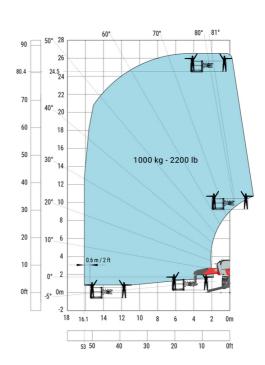
Machine on lowered stabilisers with hook 9000 kg (Metric)





Machine on lowered stabilisers with 365 kg platform Metric Machine on lowered stabilisers with 1000 kg platform Metric









#### **Head Office**

B.P. 249 - 430 rue de l'Aubinière 44150 Ancenis Cedex - France Tel: +33 (0)2 40 09 10 11 - Fax: +33 (0)2 40 09 10 97 www.manitou.com



This publication provides a description of the configuration versions and options for Manitou products, which may differ for equipment. The equipment presented in this brochure may be part of a series, as an option, or it may not be available, depending on the versions. Manitou reserves the right, at any time and without notice, to amend the specifications described and represented. The specifications provided do not bind the manufacturer. For more details, please contact your Manitou agent. This is not a contractually binding document. The presentation of the products is not contractually binding. List of specifications non-exhaustive. The logos as well as the visual identity of the company are owned by Manitou and cannot be used without authorisation. All rights reserved. The photos and diagrams contained in this brochure are only provided for consultation and information purposes.

MANITOU BF SA - Limited company with board of directors - Share capital: 39,668,399 euros - 857 802 508 RCS Nantes