Technical sheet:

MRT-X 2570

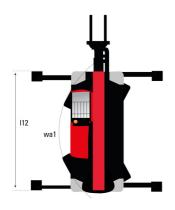
VISION +

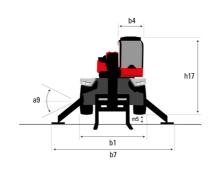


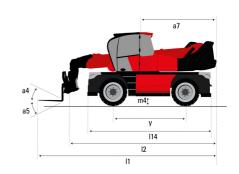


	MRT-X 2570 Created on September 12, 2025 at 10:41	PM UT
Capacities	Metric	
Max. capacity	7000 kg	
Max. lifting height	24.80 m	
Maximum outreach	20.50 m	
Weight and dimensions		
Overall length (with forks)	l1 8.87 m	
Length to face of forks	12 7.67 m	
Overall width	b1 2.50 m	
Overall height	h17 3.10 m	
Overall cab width	b4 0.96 m	
Ground clearance	m4 0.36 m	
Wheelbase	y 3.25 m	
Tilt-up angle	a4 12 °	
Tilt-down angle	a5 110°	
Turret rotation	360°	
Overall weight	21300 kg	
Forks length / width / section	I / e / s 1200 mm x 125 mm x 60 mm	
Wheels	17 67 6	
Standard tires	445/65 R22,5	
Drive wheels (front / rear)	2/2	
Steering mode	2 wheel steer, 4 wheel steer, Crab m	ode
Stabilisers	Z whitel steel, 4 whitel steel, Glab in	Jue
Stabilizers Type	Telescopic Duplex	
Controls with stabs	Stabs Commands Individual or Simultai	2000
Engine	Stabs Commands individual of Simultan	leous
Engine brand	Yanmar	
•		
Engine norm	Stage IIIA 4TN107FTT-6SMU1	
Engine model		
I.C. Engine power rating / Power	173 Hp / 127 kW	
Max. torque / Engine rotation (min)	805 Nm @ 1500 rpm 4 - 4567 cm³	
Number of cylinders - Capacity of cylinders		
Engine cooling system	Water cooled	
Electric circuit	0 v 10 V	
Number of batteries / Battery voltage	2 x 12 V	
12V Battery capacity	120 Ah	
Battery starting current	(EN)850 A	
Transmission	Holos Artis	
Transmission type	Hydrostatic	
Gearbox / Number of gears (forward) / Number of gears (reverse)	Speedshift / 2 / 2	
Max. travel speed	40 km/h	
Drawbar pull	9200 daN	
Parking brake	Automatic negative parking brake	
Service brake	Oil-immersed multi-discs braking on fror axles	ıt & rear
Performances		
Gradeability (laden / unladen)	32.40 % / 41.40 %	
Hydraulics	02.40 % / T1.40 %	
Hydraulic pump type	Variable displacement pump	
Hydraulic flow	172 l/min	
Hydraulic now	350 bar	
Tank capacities	300 bai	
Engine oil	13	
Fuel tank	320 I	
Noise and vibration	3201	
Noise at driving position (LpA)	67 dB	
Noise at anying position (LpA) Noise to environment (LwA)	67 dB 108 dB	
• *		
Vibration on hands/arms	< 2.50 m/s²	
Miscellaneous Charles wheels (front (ross)		
Steering wheels (front / rear)	2/2	
Controls	2 Joysticks	
Cab certification (7.2 a)	Cabin ROPS - FOPS level 2	
Attachment recognition system (E-Reco)	Standard	

MRT-X 2570 - Dimensional drawing





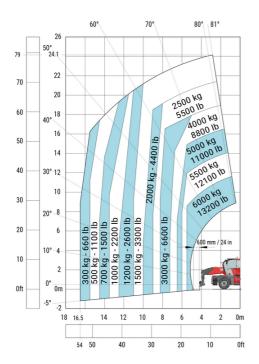


Other data	
Length of frame	
Wheelbase	
Ground clearance	
Counterweight offset (turret at 90°)	
Tilt-up angle	
Tilt-down angle	
Overall length at stabilisers	
External turning radius (over tyres)	
Overall width with stabilisers extended	
Overall height	
Frame leveling corrector	
Ground clearance under front tires on stabilizers	

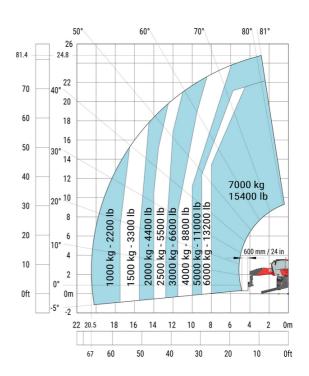
	Metric
l14	5.92 m
у	3.25 m
m4	0.36 m
a7	3.45 m
a4	12 °
a5	110 °
l12	5.62 m
Wa1	4.63 m
b7	6.04 m
h17	3.10 m
a9	+/- 7 °
m5	0.40 m

MRT-X 2570 - Load chart

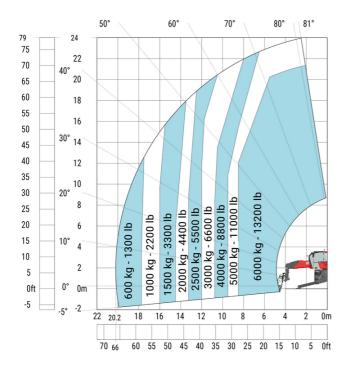
Machine on tires with forks Metric

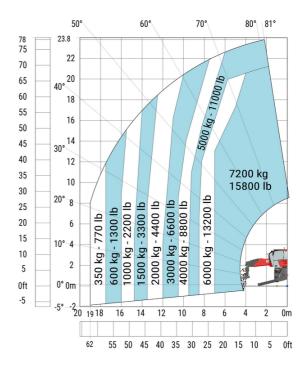


Machine on lowered stabilisers with forks Metric



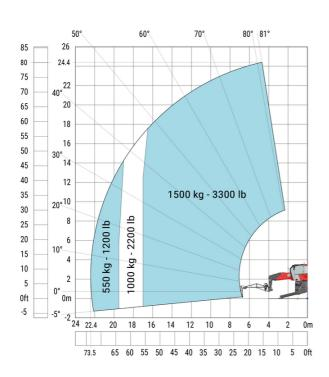
Machine on lowered stabilisers with winch 6000 kg (Metric) Machine on lowered stabilisers with winch 7200 kg (metric)

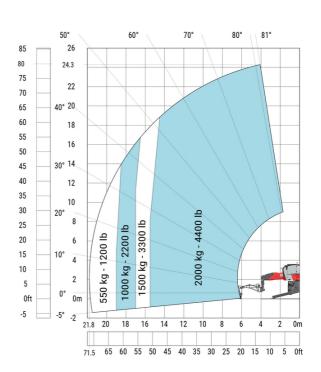




Machine on lowered stabilisers with 1500 kg jib Metric

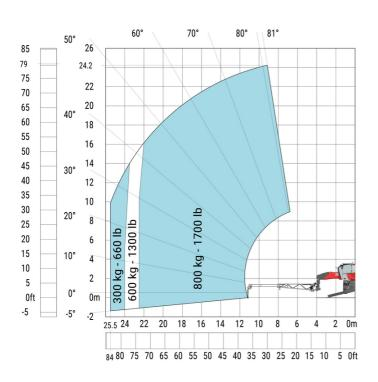
Machine on lowered stabilisers with 2000 kg jib (Metric)

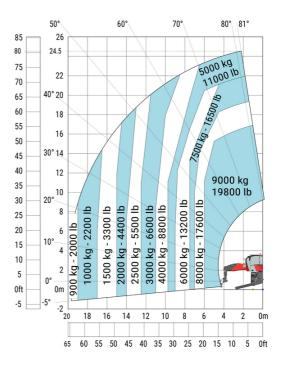




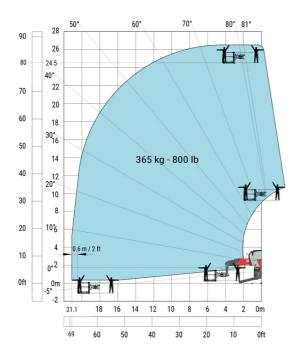
Machine on lowered stabilisers with extensible jib with winch (Metric)

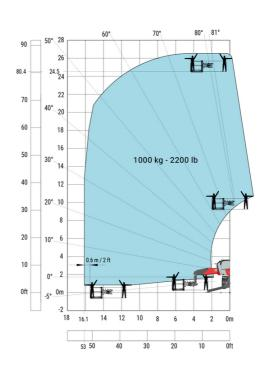
Machine on lowered stabilisers with hook 9000 kg (Metric)





Machine on lowered stabilisers with 365 kg platform Metric Machine on lowered stabilisers with 1000 kg platform Metric









Head Office

B.P. 249 - 430 rue de l'Aubinière 44150 Ancenis Cedex - France Tel: +33 (0)2 40 09 10 11 - Fax: +33 (0)2 40 09 10 97 www.manitou.com



This publication provides a description of the configuration versions and options for Manitou products, which may differ for equipment. The equipment presented in this brochure may be part of a series, as an option, or it may not be available, depending on the versions. Manitou reserves the right, at any time and without notice, to amend the specifications described and represented. The specifications provided do not bind the manufacturer. For more details, please contact your Manitou agent. This is not a contractually binding document. The presentation of the products is not contractually binding. List of specifications non-exhaustive. The logos as well as the visual identity of the company are owned by Manitou and cannot be used without authorisation. All rights reserved. The photos and diagrams contained in this brochure are only provided for consultation and information purposes.

MANITOU BF SA - Limited company with board of directors - Share capital: 39,668,399 euros - 857 802 508 RCS Nantes