Technical sheet:

MRT-X 2570

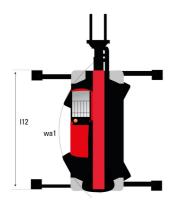
VISION +

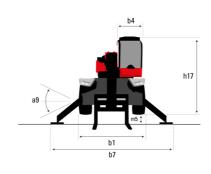


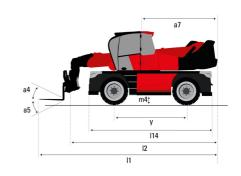


	MRT-X 2570 Created	□ Created on September 14, 2025 at 6:08 AM	
Capacities		Metric	
lax. capacity		7000 kg	
lax. lifting height		24.80 m	
aximum outreach		20.50 m	
eight and dimensions			
verall length (with forks)	l1	8.87 m	
ength to face of forks	12	7.67 m	
verall width	b1	2.50 m	
verall height	h17	3.10 m	
verall cab width	b4	0.96 m	
round clearance	m4	0.36 m	
heelbase	у	3.25 m	
It-up angle	a4	12 °	
It-down angle	a5	110 °	
urret rotation	uo	360 °	
verall weight		21300 kg	
orks length / width / section	l/e/s	1200 mm x 125 mm x 60 mm	
heels	17 6 / 5	1200 11111 X 123 11111 X 00 111111	
tandard tires		445/65 R22,5	
		2 / 2	
rive wheels (front / rear)			
leering mode		2 wheel steer, 4 wheel steer, Crab mode	
tabilisers		T	
labilizers Type		Telescopic Duplex	
ontrols with stabs		Stabs Commands Individual or Simultaneous	
ngine		.,	
ngine brand		Yanmar	
ngine norm		Stage IIIA	
ngine model		4TN107FTT-6SMU1	
C. Engine power rating / Power		173 Hp / 127 kW	
ax. torque / Engine rotation (min)		805 Nm @ 1500 rpm	
umber of cylinders - Capacity of cylinders		4 - 4567 cm³	
ngine cooling system		Water cooled	
lectric circuit			
umber of batteries / Battery voltage		2 x 12 V	
2V Battery capacity		120 Ah	
attery starting current		(EN)850 A	
ransmission			
ransmission type		Hydrostatic	
earbox / Number of gears (forward) / Number of gears (reverse)		Speedshift / 2 / 2	
ax. travel speed		40 km/h	
rawbar pull		9200 daN	
arking brake		Automatic negative parking brake	
ervice brake		Oil-immersed multi-discs braking on front & re-	
erformances		axles	
radeability (laden / unladen)		32.40 % / 41.40 %	
ydraulics		02.40 %/ 41.40 %	
ydraulic pump type		Variable displacement pump	
ydraulic flow		172 l/min	
ydraulic now ydraulic Pressure		350 bar	
		330 ngi	
ank capacities		10.1	
ngine oil		13	
uel tank		320 l	
oise and vibration		67.15	
oise at driving position (LpA)		67 dB	
oise to environment (LwA)		108 dB	
bration on hands/arms		< 2.50 m/s²	
iscellaneous			
teering wheels (front / rear)		2/2	
ontrols		2 Joysticks	
ab certification		Cabin ROPS - FOPS level 2	

MRT-X 2570 - Dimensional drawing





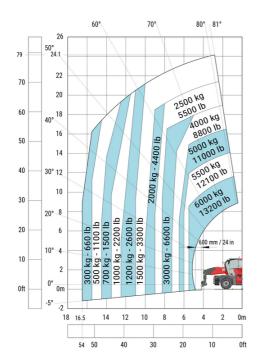


Other data	
Length of frame	
Wheelbase	
Ground clearance	
Counterweight offset (turret at 90°)	
Tilt-up angle	
Tilt-down angle	
Overall length at stabilisers	
External turning radius (over tyres)	
Overall width with stabilisers extended	
Overall height	
Frame leveling corrector	
Ground clearance under front tires on stabilizers	

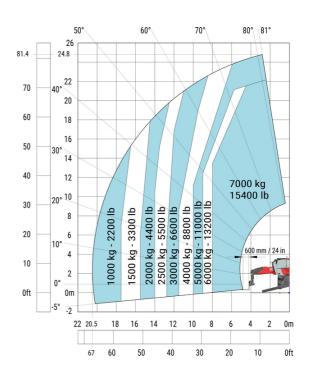
	Metric
l14	5.92 m
у	3.25 m
m4	0.36 m
a7	3.45 m
a4	12 °
a5	110°
l12	5.62 m
Wa1	4.63 m
b7	6.04 m
h17	3.10 m
a9	+/- 7 °
m5	0.40 m

MRT-X 2570 - Load chart

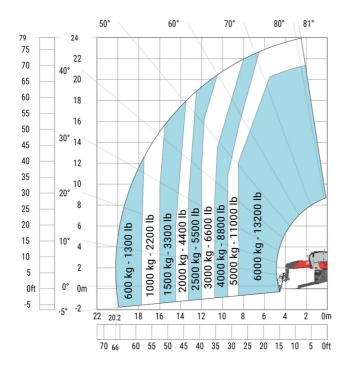
Machine on tires with forks Metric

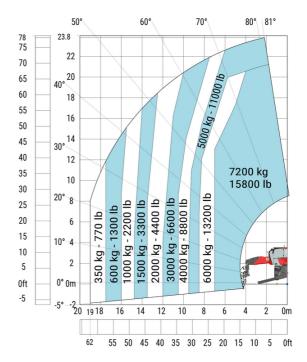


Machine on lowered stabilisers with forks Metric



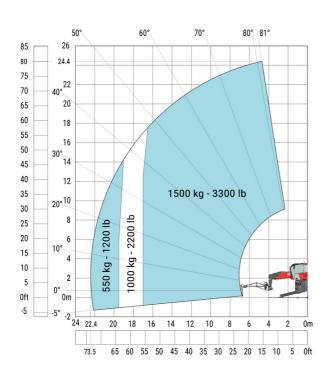
Machine on lowered stabilisers with winch 6000 kg (Metric) Machine on lowered stabilisers with winch 7200 kg (metric)

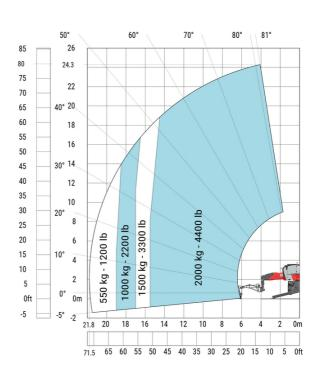




Machine on lowered stabilisers with 1500 kg jib Metric

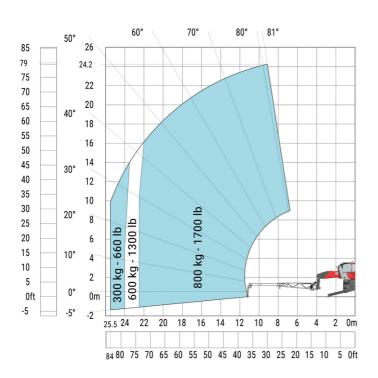
Machine on lowered stabilisers with 2000 kg jib (Metric)

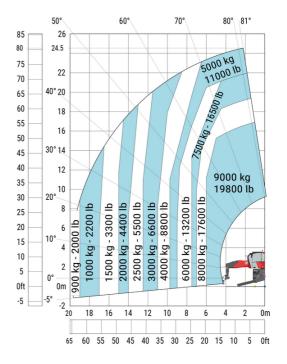




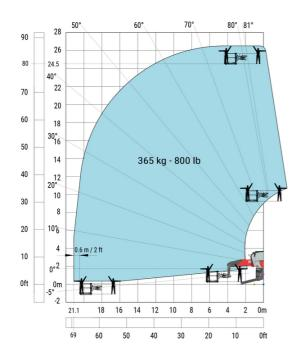
Machine on lowered stabilisers with extensible jib with winch (Metric)

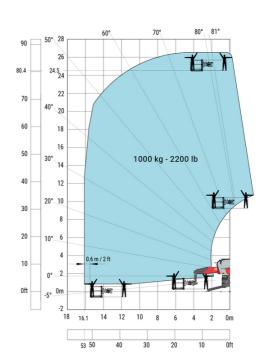
Machine on lowered stabilisers with hook 9000 kg (Metric)





Machine on lowered stabilisers with 365 kg platform Metric Machine on lowered stabilisers with 1000 kg platform Metric









Head Office

B.P. 249 - 430 rue de l'Aubinière 44150 Ancenis Cedex - France Tel: +33 (0)2 40 09 10 11 - Fax: +33 (0)2 40 09 10 97 www.manitou.com



This publication provides a description of the configuration versions and options for Manitou products, which may differ for equipment. The equipment presented in this brochure may be part of a series, as an option, or it may not be available, depending on the versions. Manitou reserves the right, at any time and without notice, to amend the specifications described and represented. The specifications provided do not bind the manufacturer. For more details, please contact your Manitou agent. This is not a contractually binding document. The presentation of the products is not contractually binding. List of specifications non-exhaustive. The logos as well as the visual identity of the company are owned by Manitou and cannot be used without authorisation. All rights reserved. The photos and diagrams contained in this brochure are only provided for consultation and information purposes.

MANITOU BF SA - Limited company with board of directors - Share capital: 39,668,399 euros - 857 802 508 RCS Nantes