Technical sheet:

MRT-X 2570

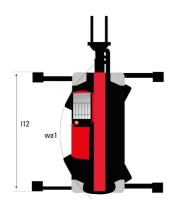
VISION +

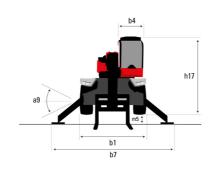


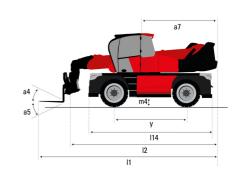


	MRT-x 2570 Created on May 1	, 2024 at 11:36:58 PM UTC
Capacities		Metric
Max. capacity		7000 kg
Max. lifting height		24.80 m
Max. outreach		20.50 m
Weight and dimensions		
Overall length (with forks)	l1	8.87 m
Length to face of forks	12	7.67 m
Overall width	b1	2.50 m
Overall height	h17	3.10 m
Overall cab width	b4	0.96 m
Ground clearance	m4	0.36 m
Wheelbase	у	3.25 m
Tilt-up angle	a4	12 °
Tilt-down angle	a5	110°
Turret rotation		360°
Overall weight		21300 kg
Forks length / width / section	I / e / s 1200 m	m x 125 mm x 60 mm
Wheels		
Standard tires		445/65 R22,5
Drive wheels (front / rear)		2/2
Steering mode	2 wheel stee	r, 4 wheel steer, Crab mode
Stabilisers		
Stabs Type	Te	lescopic Duplex
Controls with stabs	Stabs Comman	ds Individual or Simultaneous
Engine		
Engine brand		Yanmar
Engine norm		Stage IIIA
Engine model	41	N107FTT-6SMU1
I.C. Engine power rating / Power	1	73 Hp / 127 kW
Max. torque / Engine rotation (min)	80	5 Nm @ 1500 rpm
Number of cylinders - Capacity of cylinders		4 - 4567 cm ³
Engine cooling system		Water cooled
Electric circuit		
Number of batteries / Battery voltage		2 x 12 V
12V Battery capacity		120 Ah
Battery starting current		(EN)850 A
Transmission		
Transmission type		Hydrostatic
Gearbox / Number of gears (forward) / Number of gears (reverse)	S	peedshift / 2 / 2
Max. travel speed		40 km/h
Drawbar pull		9200 daN
Parking brake	Automatic	negative parking brake
Service brake	Oil-immersed mu	Ilti-discs braking on front & rear
		axles
Performances On the hill to (unless or unless		2.40.0/ / 41.40.0/
Gradeability (laden / unladen)	3.	2.40 % / 41.40 %
Hydraulics	Verial II	- disalessantana
Hydraulic pump type	vaпарі	e displacement pump
Hydraulic flow		185 I/min
Hydraulic Pressure		350 bar
Tank capacities		10.1
Engine oil		13
Hydraulic oil		300 I
Fuel tank Notice and vibration		320 l
Noise and vibration		67.40
Noise at driving position (LpA)		67 dB
Noise to environment (LwA)		108 dB
Vibration to whole hand/arm		< 2.50 m/s ²
Miscellaneous Stocian whole (front (see))		2/2
Steering wheels (front / rear)		2 / 2
Controls Out to the house to rectain		2 Joysticks
Safety cab homologation	ROPS	S - FOPS level 2 cab
Attachment recognition system (E-Reco)		Standard

MRT-X 2570 - Dimensional drawing





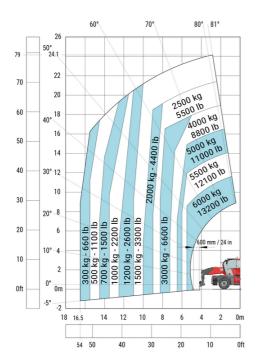


Other data	
Length of frame	
Wheelbase	
Ground clearance	
Counterweight offset (turret at 90°)	
Tilt-up angle	
Tilt-down angle	
Overall length at stabilisers	
External turning radius (over tyres)	
Overall width with stabilisers extended	
Overall height	
Frame leveling corrector	
Ground clearance under front tires on stabilizers	


l14
у
m4
a7
a4
a5
l12
Wa1
b7
h17
a9
m5

MRT-X 2570 - Load chart

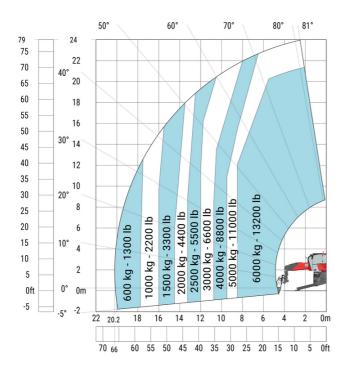
Machine on tyres with forks Metric




Machine on lowered stabilisers with forks Metric



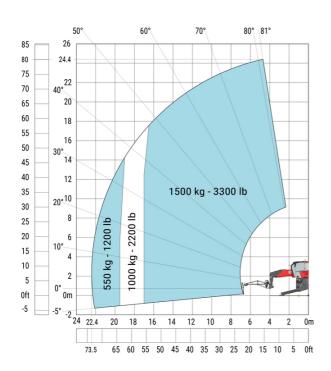
Machine on lowered stabilisers with winch 6000 kg (Metric) Machine on lowered stabilisers with winch 7200 kg (metric)

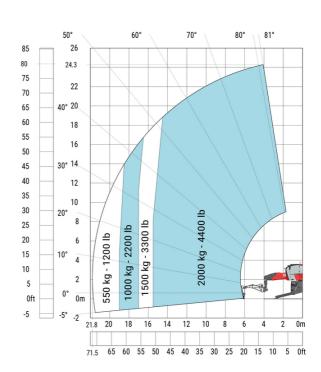




Machine on lowered stabilisers with 1500 kg jib Metric

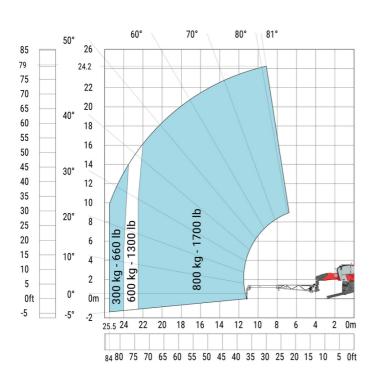
Machine on lowered stabilisers with 2000 kg jib (Metric)

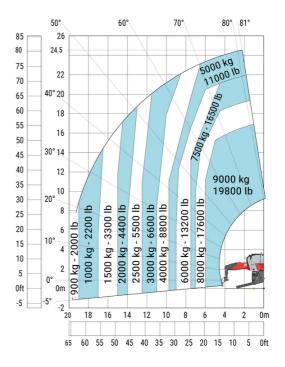




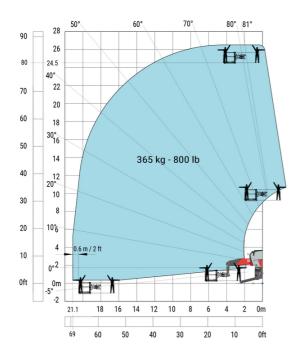
Machine on lowered stabilisers with extensible jib with winch (Metric)

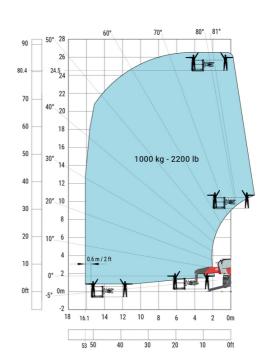
Machine on lowered stabilisers with hook 9000 kg (Metric)





Machine on lowered stabilisers with 365 kg platform Metric Machine on lowered stabilisers with 1000 kg platform Metric









Head Office

B.P. 249 - 430 rue de l'Aubinière 44150 Ancenis Cedex - France Tel: +33 (0)2 40 09 10 11 - Fax: +33 (0)2 40 09 10 97 www.manitou.com



This publication provides a description of the configuration versions and options for Manitou products, which may differ for equipment. The equipment presented in this brochure may be part of a series, as an option, or it may not be available, depending on the versions. Manitou reserves the right, at any time and without notice, to amend the specifications described and represented. The specifications provided do not bind the manufacturer. For more details, please contact your Manitou agent. This is not a contractually binding document. The presentation of the products is not contractually binding. List of specifications non-exhaustive. The logos as well as the visual identity of the company are owned by Manitou and cannot be used without authorisation. All rights reserved. The photos and diagrams contained in this brochure are only provided for consultation and information purposes.

MANITOU BF SA - Limited company with board of directors - Share capital: 39,668,399 euros - 857 802 508 RCS Nantes