Technical sheet:

MRT-X 2570

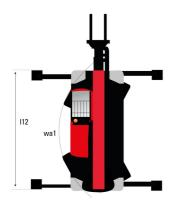
VISION +

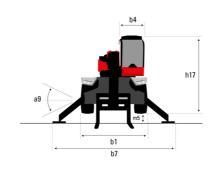


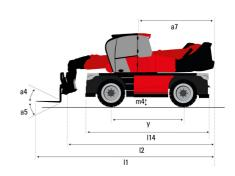


| | MRT-X 2570 Created on May 2, 2024 at 6:46:40 AM |
|---|---|
| Capacities | Metric |
| Max. capacity | 7000 kg |
| Max. lifting height | 24.80 m |
| Max. outreach | 20.50 m |
| Weight and dimensions | |
| Overall length (with forks) | l1 8.87 m |
| Length to face of forks | l2 7.67 m |
| Overall width | b1 2.50 m |
| Overall height | h17 3.10 m |
| Overall cab width | b4 0.96 m |
| Ground clearance | m4 0.36 m |
| Wheelbase | y 3.25 m |
| Tilt-up angle | a4 12 ° |
| Tilt-down angle | a5 110° |
| Turret rotation | 360 ° |
| Overall weight | 21300 kg |
| Forks length / width / section | I / e / s 1200 mm x 125 mm x 60 mm |
| Wheels | |
| Standard tires | 445/65 R22,5 |
| Drive wheels (front / rear) | 2/2 |
| Steering mode | 2 wheel steer, 4 wheel steer, Crab mode |
| Stabilisers | |
| Stabs Type | Telescopic Duplex |
| Controls with stabs | Stabs Commands Individual or Simultaneous |
| Engine | |
| Engine brand | Yanmar |
| Engine norm | Stage IIIA |
| Engine model | 4TN107FTT-6SMU1 |
| I.C. Engine power rating / Power | 173 Hp / 127 kW |
| Max. torque / Engine rotation (min) | 805 Nm @ 1500 rpm |
| Number of cylinders - Capacity of cylinders | 4 - 4567 cm ³ |
| Engine cooling system | Water cooled |
| Electric circuit | |
| Number of batteries / Battery voltage | 2 x 12 V |
| 12V Battery capacity | 120 Ah |
| Battery starting current | (EN)850 A |
| Transmission | (-1/)-11 |
| Transmission type | Hydrostatic |
| Gearbox / Number of gears (forward) / Number of gears (reverse) | Speedshift / 2 / 2 |
| Max. travel speed | 40 km/h |
| Drawbar pull | 9200 daN |
| Parking brake | Automatic negative parking brake |
| • | Oil-immersed multi-discs braking on front & rea |
| Service brake | axles |
| Performances | |
| Gradeability (laden / unladen) | 32.40 % / 41.40 % |
| Hydraulics | |
| Hydraulic pump type | Variable displacement pump |
| Hydraulic flow | 185 l/min |
| Hydraulic Pressure | 350 bar |
| Tank capacities | |
| Engine oil | 13 I |
| Hydraulic oil | 300 I |
| Fuel tank | 320 I |
| Noise and vibration | |
| Noise at driving position (LpA) | 67 dB |
| Noise to environment (LwA) | 108 dB |
| Vibration to whole hand/arm | < 2.50 m/s² |
| Miscellaneous | |
| Steering wheels (front / rear) | 2/2 |
| Controls | 2 Joysticks |
| Safety cab homologation | ROPS - FOPS level 2 cab |
| Attachment recognition system (E-Reco) | Standard |

MRT-X 2570 - Dimensional drawing





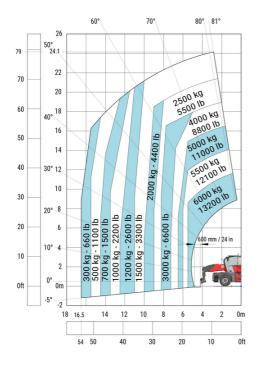


| Other data | |
|---|--|
| Length of frame | |
| Wheelbase | |
| Ground clearance | |
| Counterweight offset (turret at 90°) | |
| Tilt-up angle | |
| Tilt-down angle | |
| Overall length at stabilisers | |
| External turning radius (over tyres) | |
| Overall width with stabilisers extended | |
| Overall height | |
| Frame leveling corrector | |
| Ground clearance under front tires on stabilizers | |

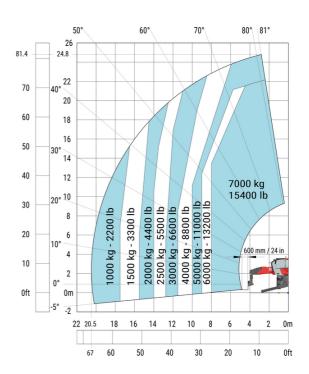
| | Metric |
|-----|---------|
| | Metric |
| l14 | 5.92 m |
| у | 3.25 m |
| m4 | 0.36 m |
| a7 | 3.45 m |
| a4 | 12 ° |
| a5 | 110° |
| l12 | 5.62 m |
| Wa1 | 4.63 m |
| b7 | 6.04 m |
| h17 | 3.10 m |
| a9 | +/- 7 ° |
| m5 | 0.38 m |

MRT-X 2570 - Load chart

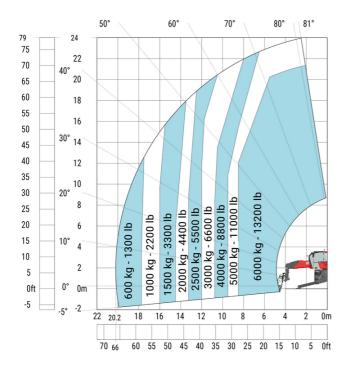
Machine on tyres with forks Metric

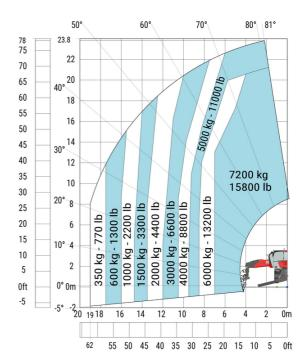


Machine on lowered stabilisers with forks Metric



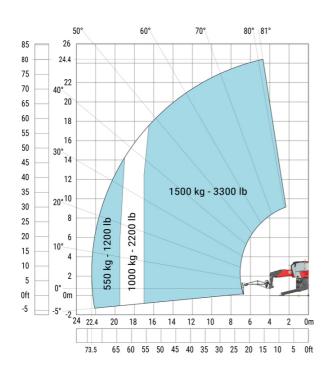
Machine on lowered stabilisers with winch 6000 kg (Metric) Machine on lowered stabilisers with winch 7200 kg (metric)

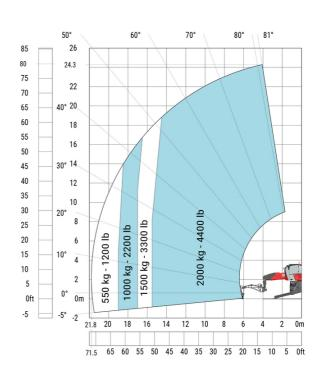




Machine on lowered stabilisers with 1500 kg jib Metric

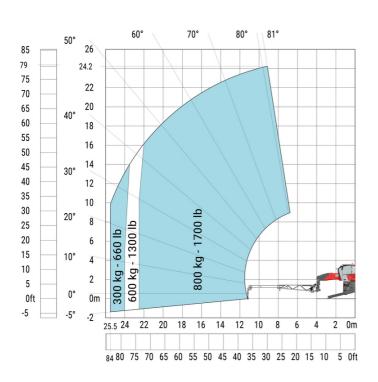
Machine on lowered stabilisers with 2000 kg jib (Metric)

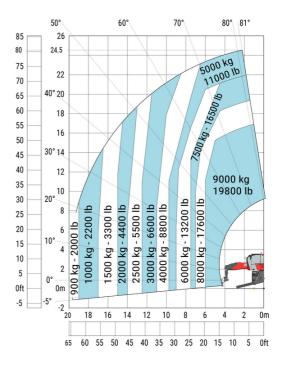




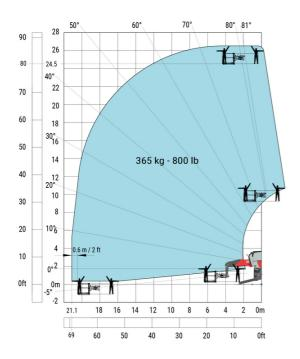
Machine on lowered stabilisers with extensible jib with winch (Metric)

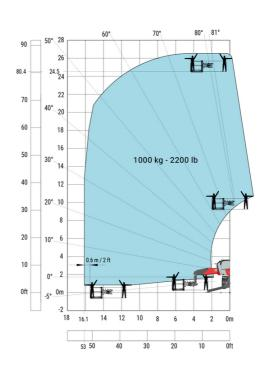
Machine on lowered stabilisers with hook 9000 kg (Metric)





Machine on lowered stabilisers with 365 kg platform Metric Machine on lowered stabilisers with 1000 kg platform Metric









Head Office

B.P. 249 - 430 rue de l'Aubinière 44150 Ancenis Cedex - France Tel: +33 (0)2 40 09 10 11 - Fax: +33 (0)2 40 09 10 97 www.manitou.com



This publication provides a description of the configuration versions and options for Manitou products, which may differ for equipment. The equipment presented in this brochure may be part of a series, as an option, or it may not be available, depending on the versions. Manitou reserves the right, at any time and without notice, to amend the specifications described and represented. The specifications provided do not bind the manufacturer. For more details, please contact your Manitou agent. This is not a contractually binding document. The presentation of the products is not contractually binding. List of specifications non-exhaustive. The logos as well as the visual identity of the company are owned by Manitou and cannot be used without authorisation. All rights reserved. The photos and diagrams contained in this brochure are only provided for consultation and information purposes.

MANITOU BF SA - Limited company with board of directors - Share capital: 39,668,399 euros - 857 802 508 RCS Nantes