Technical sheet:

MRT-X 2570

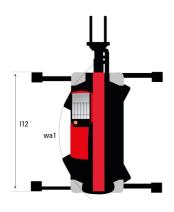
VISION +

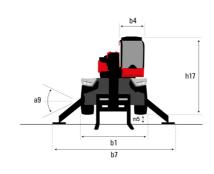


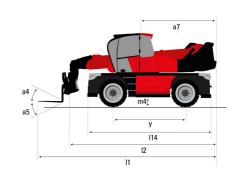


	MRT-x 2570 Cr	MRT-X 2570 Created on May 6, 2024 at 12:54:29 AM UT	
Capacities		Metric	
Max. capacity		7000 kg	
Max. lifting height		24.80 m	
Max. outreach		20.50 m	
Weight and dimensions			
Overall length (with forks)	l1	8.87 m	
Length to face of forks	12	7.67 m	
Overall width	b1	2.50 m	
	h17		
Overall height Overall cab width		3.10 m	
	b4	0.96 m	
Ground clearance	m4	0.36 m	
Wheelbase	у	3.25 m	
Tilt-up angle	a4	12 °	
Tilt-down angle	a5	110°	
Turret rotation		360 °	
Overall weight		21300 kg	
Forks length / width / section	l / e / s	1200 mm x 125 mm x 60 mm	
Wheels			
Standard tires		445/65 R22,5	
Drive wheels (front / rear)		2 / 2	
Steering mode		2 wheel steer, 4 wheel steer, Crab mode	
Stabilisers			
Stabs Type		Telescopic Duplex	
Controls with stabs		Stabs Commands Individual or Simultaneous	
Engine Engine		otabo communaci marriadar or ormanancous	
Engine brand		Yanmar	
•			
Engine norm Engine model		Stage IIIA 4TN107FTT-6SMU1	
I.C. Engine power rating / Power		173 Hp / 127 kW	
Max. torque / Engine rotation (min)		805 Nm @ 1500 rpm	
Number of cylinders - Capacity of cylinders		4 - 4567 cm³	
Engine cooling system		Water cooled	
Electric circuit			
Number of batteries / Battery voltage		2 x 12 V	
12V Battery capacity		120 Ah	
Battery starting current		(EN)850 A	
Transmission			
Transmission type		Hydrostatic	
Gearbox / Number of gears (forward) / Number of gears (reverse)		Speedshift / 2 / 2	
Max. travel speed		40 km/h	
Drawbar pull		9200 daN	
Parking brake		Automatic negative parking brake	
•		Oil-immersed multi-discs braking on front & rear	
Service brake		axles	
Performances			
Gradeability (laden / unladen)		32.40 % / 41.40 %	
Hydraulics			
Hydraulic pump type		Variable displacement pump	
Hydraulic flow		185 l/min	
Hydraulic Pressure		350 bar	
Tank capacities		330 bai	
		10.1	
Engine oil		13	
Hydraulic oil		300 I	
Fuel tank		320 l	
Noise and vibration			
Naise at driving position (LpA)		67 dB	
Noise at driving position (LpA)			
Noise to environment (LwA)		108 dB	
		108 dB < 2.50 m/s²	
Noise to environment (LwA)			
Noise to environment (LwA) Vibration to whole hand/arm			
Noise to environment (LwA) Vibration to whole hand/arm Miscellaneous		< 2.50 m/s²	
Noise to environment (LwA) Vibration to whole hand/arm Miscellaneous Steering wheels (front / rear)		< 2.50 m/s²	

MRT-X 2570 - Dimensional drawing





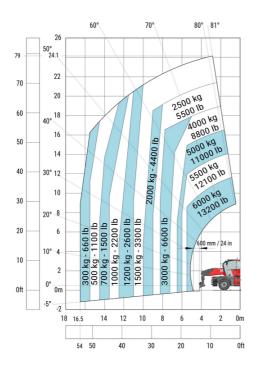


Other data	
Length of frame	114
Wheelbase	у
Ground clearance	m4
Counterweight offset (turret at 90°)	a7
Tilt-up angle	a4
Tilt-down angle	a5
Overall length at stabilisers	l12
External turning radius (over tyres)	Wa1
Overall width with stabilisers extended	b7
Overall height	h17
Frame leveling corrector	a9
Ground clearance under front tires on stabilizers	m5


	Metric
l14	5.92 m
у	3.25 m
m4	0.36 m
a7	3.45 m
a4	12 °
a5	110 °
l12	5.62 m
Wa1	4.63 m
b7	6.04 m
h17	3.10 m
a9	+/- 7 °
m5	0.38 m

MRT-X 2570 - Load chart

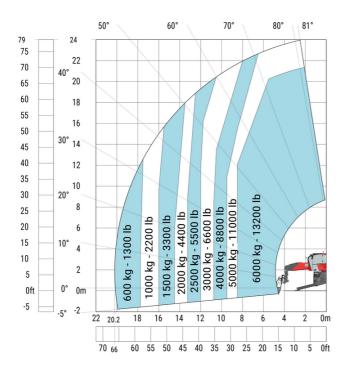
Machine on tyres with forks Metric

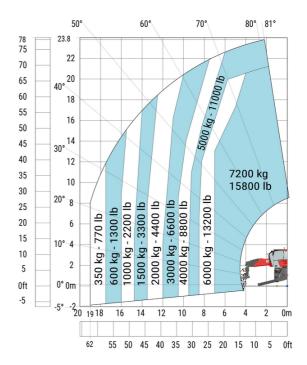


Machine on lowered stabilisers with forks Metric



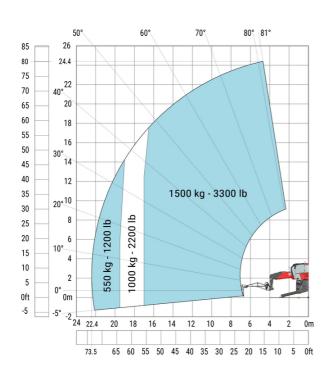
Machine on lowered stabilisers with winch 6000 kg (Metric) Machine on lowered stabilisers with winch 7200 kg (metric)

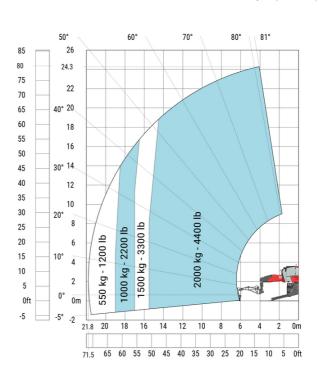




Machine on lowered stabilisers with 1500 kg jib Metric

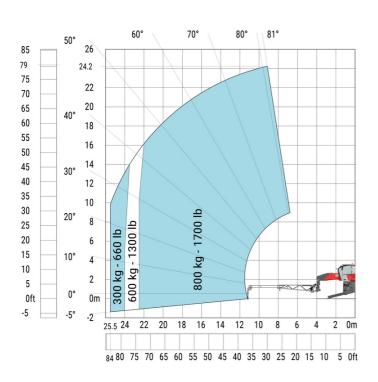
Machine on lowered stabilisers with 2000 kg jib (Metric)

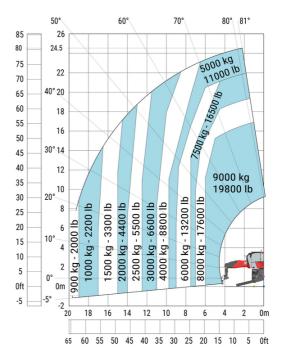




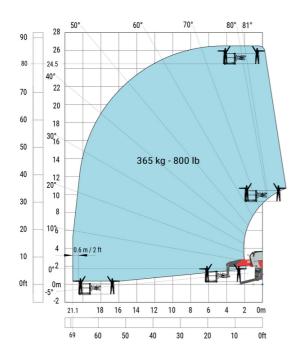
Machine on lowered stabilisers with extensible jib with winch (Metric)

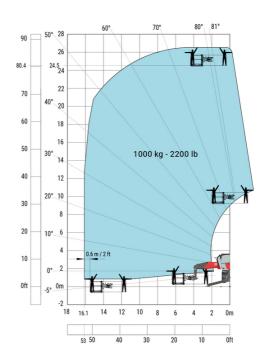
Machine on lowered stabilisers with hook 9000 kg (Metric)





Machine on lowered stabilisers with 365 kg platform Metric Machine on lowered stabilisers with 1000 kg platform Metric









Head Office

B.P. 249 - 430 rue de l'Aubinière 44150 Ancenis Cedex - France Tel: +33 (0)2 40 09 10 11 - Fax: +33 (0)2 40 09 10 97 www.manitou.com



This publication provides a description of the configuration versions and options for Manitou products, which may differ for equipment. The equipment presented in this brochure may be part of a series, as an option, or it may not be available, depending on the versions. Manitou reserves the right, at any time and without notice, to amend the specifications described and represented. The specifications provided do not bind the manufacturer. For more details, please contact your Manitou agent. This is not a contractually binding document. The presentation of the products is not contractually binding. List of specifications non-exhaustive. The logos as well as the visual identity of the company are owned by Manitou and cannot be used without authorisation. All rights reserved. The photos and diagrams contained in this brochure are only provided for consultation and information purposes.

MANITOU BF SA - Limited company with board of directors - Share capital: 39,668,399 euros - 857 802 508 RCS Nantes