Technical sheet :

MRT-X 2570

VISION +





mrt-x 2570 Cr	eated on May 6, 2024 at 10:42:32 PM UTC
	Metric
	7000 kg

24.80 m 20.50 m 8.87 m 7.67 m 2.50 m

3.10 m

0.96 m 0.36 m 3.25 m

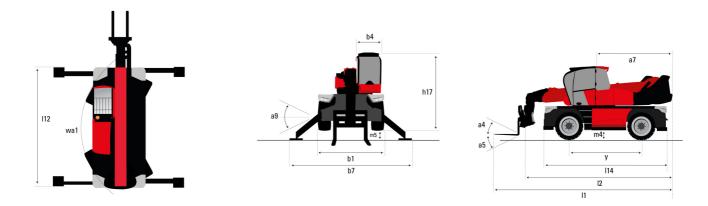
12 °

110°

	MR1-2237	D Olcut
Capacities		
Max. capacity		
Max. lifting height		
Max. outreach		
Weight and dimensions		
Overall length (with forks)	l1	
Length to face of forks	12	
Overall width	b1	
Overall height	h17	
Overall cab width	b4	
Ground clearance	m4	
Wheelbase	у	
Tilt-up angle	a4	
Tilt-down angle	a5	
Turret rotation	40	
Overall weight		
Forks length / width / section	l/e/s	
Wheels	1/0/3	
Standard tires		
Drive wheels (front / rear)		
Steering mode		
Stabilisers		
Stabs Type		
Controls with stabs		
Engine		
Engine brand		
Engine nom		
Engine model		
I.C. Engine power rating / Power		
Max. torque / Engine rotation (min)		
Number of cylinders - Capacity of cylinders		
Engine cooling system		
Electric circuit		
Number of batteries / Battery voltage		
12V Battery capacity		
Battery starting current		
Transmission		
Transmission type		
Gearbox / Number of gears (forward) / Number of gears (reverse)		
Max. travel speed		
Drawbar pull		
Parking brake		
		(
Service brake		
Performances		
Gradeability (laden / unladen)		
Hydraulics		
Hydraulic pump type		
Hydraulic flow		
Hydraulic Pressure		
Tank capacities		
Engine oil		
Hydraulic oil		
Fuel tank		
Noise and vibration		
Noise at driving position (LpA)		
Noise to environment (LwA)		
Vibration to whole hand/arm		
Vibration to whole hand/arm		
Vibration to whole hand/arm Miscellaneous		
Vibration to whole hand/arm Miscellaneous Steering wheels (front / rear)		
Vibration to whole hand/arm Miscellaneous		

110 °			
360 °			
21300 kg			
1200 mm x 125 mm x 60 mm			
445/65 R22,5			
2 / 2			
2 wheel steer, 4 wheel steer, Crab mode			
Telescopic Duplex			
Stabs Commands Individual or Simultaneous			
Yanmar			
Stage IIIA			
4TN107FTT-6SMU1			
173 Hp / 127 kW			
805 Nm @ 1500 rpm			
4 - 4567 cm ³			
Water cooled			
2 x 12 V			
120 Ah			
(EN)850 A			
Hydrostatic			
Speedshift / 2 / 2			
40 km/h			
9200 daN			
Automatic negative parking brake			
Oil-immersed multi-discs braking on front & rear			
axles			
32.40 % / 41.40 %			
Variable displacement pump			
185 l/min			
350 bar			
13 I			
300 I			
320			
67 dB			
108 dB			
108 UB			
< 2.50 m/s ²			
< 2.50 m/s²			
< 2.50 m/s² 2 / 2			
< 2.50 m/s² 2 / 2 2 Joysticks			

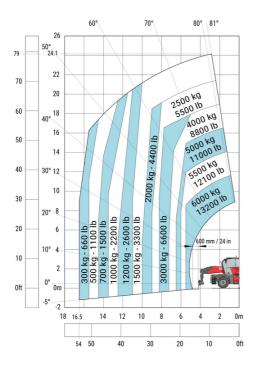
MRT-X 2570 - Dimensional drawing



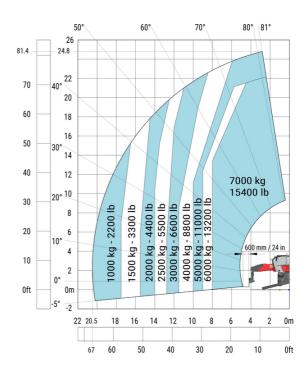
Other data		Metric
Length of frame	114	5.92 m
Wheelbase	у	3.25 m
Ground clearance	m4	0.36 m
Counterweight offset (turret at 90°)	a7	3.45 m
Tilt-up angle	a4	12 °
Tilt-down angle	a5	110 °
Overall length at stabilisers	112	5.62 m
External turning radius (over tyres)	Wa1	4.63 m
Overall width with stabilisers extended	b7	6.04 m
Overall height	h17	3.10 m
Frame leveling corrector	a9	+/- 7 °
Ground clearance under front tires on stabilizers	m5	0.38 m

MRT-X 2570 - Load chart

Machine on tyres with forks Metric



Machine on lowered stabilisers with forks Metric



70°

5000 kg - 11000 lb

6000 kg - 13200 lb

8 6 4 2 0m

55 50 45 40 35 30 25 20 15 10 5

3000 kg - 6600 lb 4000 kg - 8800 lb 80° 81°

7200 kg 15800 lb

0ft

60°

600 kg - 1300 lb 1000 kg - 2200 lb 1500 kg - 3300 lb 2000 kg - 4400 lb

16 14 12 10

350 kg - 770 lb

Machine on lowered stabilisers with winch 6000 kg (Metric) Machine on lowered stabilisers with winch 7200 kg (metric)

78 75

70

65

60

55

50

45

40

35

30

25

20

15

10

5

0ft

-5

50°

23.8

40°

18

16

12

10

6

2

-2 20 1918

62

0° 0m

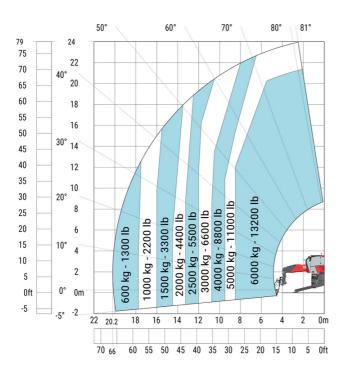
-5°

20° 8

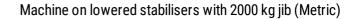
10° 4

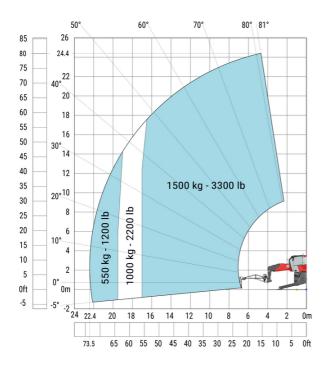
14 30°

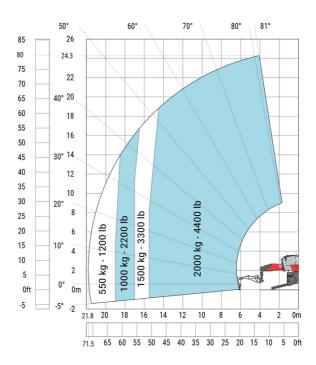
22



Machine on lowered stabilisers with 1500 kg jib Metric

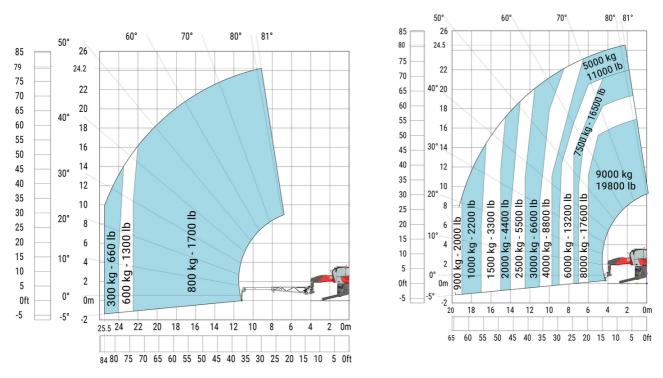




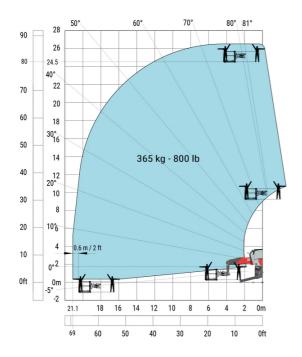


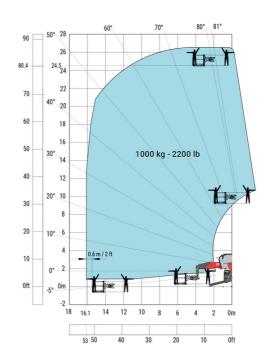
Machine on lowered stabilisers with extensible jib with winch (Metric)

Machine on lowered stabilisers with hook 9000 kg (Metric)



Machine on lowered stabilisers with 365 kg platform Metric Machine on lowered stabilisers with 1000 kg platform Metric







Head Office B.P. 249 - 430 rue de l'Aubinière 44150 Ancenis Cedex - France Tel: +33 (0)2 40 09 10 11 - Fax: +33 (0)2 40 09 10 97 www.manitou.com



This publication provides a description of the configuration versions and options for Manitou products, which may differ for equipment. The equipment presented in this brochure may be part of a series, as an option, or it may not be available, depending on the versions. Manitou reserves the right, at any time and without notice, to amend the specifications described and represented. The specifications provided do not bind the manufacturer. For more details, please contact your Manitou agent. This is not a contractually binding document. The presentation of the products is not contractually binding. List of specifications non-exhaustive. The logos as well as the visual identity of the company are owned by Manitou and cannot be used without authorisation. All rights reserved. The photos and diagrams contained in this brochure are only provided for consultation and information purposes.

MANITOU BF SA - Limited company with board of directors - Share capital: 39,668,399 euros - 857 802 508 RCS Nantes