Technical sheet:

# **MRT-X 2570**

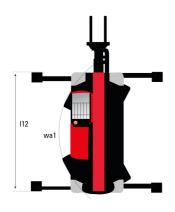
#### **VISION** +

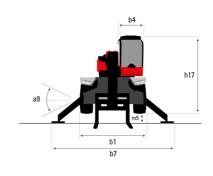


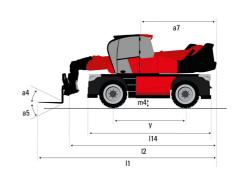


	MRT-x 2570 Created on 4 May 2024 at 14:29:12 UTC	
pacities		Metric
x. capacity		7000 kg
x. lifting height		24.80 m
x. outreach		20.50 m
ight and dimensions		25.55
rall length (with forks)	l1	8.87 m
opth to face of forks	12	7.67 m
rall width	b1	2.50 m
rall height	h17	3.10 m
rall cab width	b4	0.96 m
und clearance	m4	0.36 m
eelbase	у	3.25 m
up angle	a4	12 °
down angle	a5	110 °
ret rotation		360 °
rall weight		21300 kg
ks length / width / section	l/e/s	1200 mm x 125 mm x 60 mm
eels		
ndard tires		445/65 R22,5
ve wheels (front / rear)		2 / 2
ering mode		2 wheel steer, 4 wheel steer, Crab mode
bilisers		
bs Type		Telescopic Duplex
ntrols with stabs		Stabs Commands Individual or Simultaneous
ine		
ine brand		Yanmar
ine nom		Stage IIIA
ine model		4TN107FTT-6SMU1
Engine power rating / Power		173 Hp / 127 kW
x. torque / Engine rotation (min)		805 Nm @ 1500 rpm
nber of cylinders - Capacity of cylinders		4 - 4567 cm <sup>3</sup>
ine cooling system		Water cooled
ctric circuit		Hatel booled
mber of batteries / Battery voltage		2 x 12 V
/ Battery capacity		120 Ah
tery starting current		(EN)850 A
nsmission		(EN)030 A
		Hudrostotio
nsmission type		Hydrostatic
arbox / Number of gears (forward) / Number of gears (reverse)		Speedshift / 2 / 2
x. travel speed		40 km/h
wbar pull		9200 daN
king brake		Automatic negative parking brake
vice brake		Oil-immersed multi-discs braking on front & rear axles
formances		uxico
deability (laden / unladen)		32.40 % / 41.40 %
Inaulics		02.40 % 41.40 %
Iraulic pump type		Variable displacement pump
Iraulic flow		185 l/min
Iraulic Pressure		350 bar
ık capacities		10.1
ine oil		13
Iraulic oil		300
el tank		320
se and vibration		
se at driving position (LpA)		67 dB
se to environment (LwA)		100 JD
		108 dB
ration to whole hand/arm		< 2.50 m/s <sup>2</sup>
		< 2.50 m/s <sup>2</sup>
ration to whole hand/arm		
ration to whole hand/arm		< 2.50 m/s <sup>2</sup>
ration to whole hand/arm scellaneous ering wheels (front / rear)		< 2.50 m/s² 2 / 2

## MRT-X 2570 - Dimensional drawing





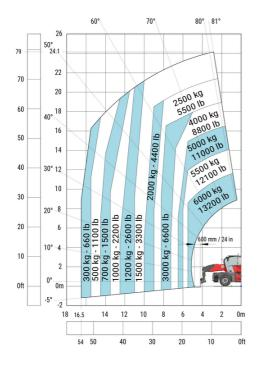


Other data	
Length of frame	
Wheelbase	
Ground clearance	
Counterweight offset (turret at 90°)	
Tilt-up angle	
Tilt-down angle	
Overall length at stabilisers	
External turning radius (over tyres)	
Overall width with stabilisers extended	
Overall height	
Frame leveling corrector	
Ground clearance under front tires on stabilizers	

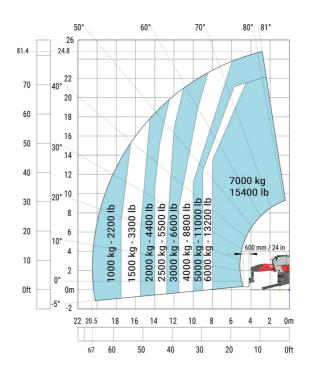
	Metric
114	5.92 m
у	3.25 m
m4	0.36 m
a7	3.45 m
a4	12 °
a5	110 °
l12	5.62 m
Wa1	4.63 m
b7	6.04 m
h17	3.10 m
a9	+/- 7 °
m5	0.38 m

#### MRT-X 2570 - Load chart

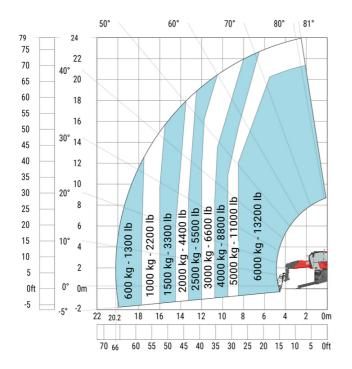
## Machine on tyres with forks Metric




#### Machine on lowered stabilisers with forks Metric



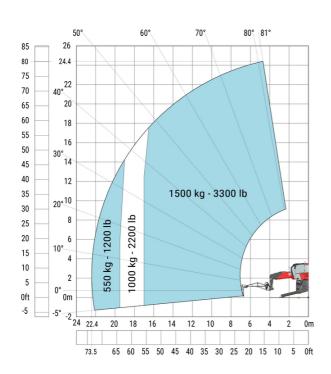
Machine on lowered stabilisers with winch 6000 kg (Metric) Machine on lowered stabilisers with winch 7200 kg (metric)

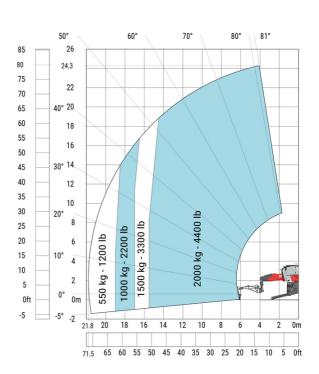




## Machine on lowered stabilisers with 1500 kg jib Metric

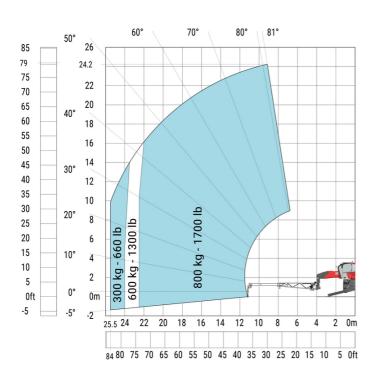
## Machine on lowered stabilisers with 2000 kg jib (Metric)

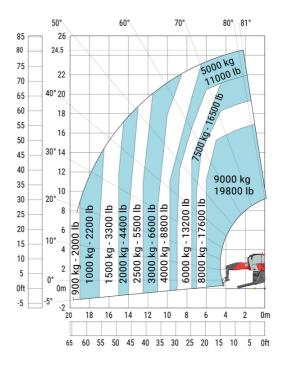




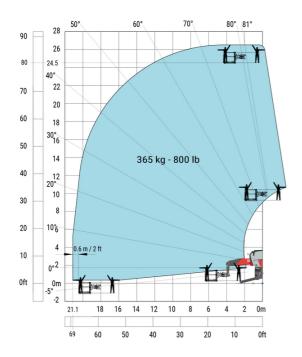
Machine on lowered stabilisers with extensible jib with winch (Metric)

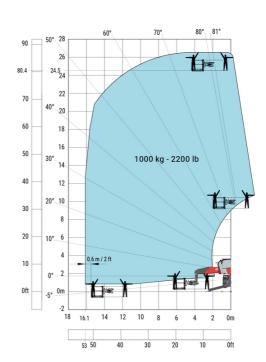
Machine on lowered stabilisers with hook 9000 kg (Metric)





Machine on lowered stabilisers with 365 kg platform Metric Machine on lowered stabilisers with 1000 kg platform Metric









#### **Head Office**

B.P. 249 - 430 rue de l'Aubinière 44150 Ancenis Cedex - France Tel: +33 (0)2 40 09 10 11 - Fax: +33 (0)2 40 09 10 97 www.manitou.com



This publication provides a description of the configuration versions and options for Manitou products, which may differ for equipment. The equipment presented in this brochure may be part of a series, as an option, or it may not be available, depending on the versions. Manitou reserves the right, at any time and without notice, to amend the specifications described and represented. The specifications provided do not bind the manufacturer. For more details, please contact your Manitou agent. This is not a contractually binding document. The presentation of the products is not contractually binding. List of specifications non-exhaustive. The logos as well as the visual identity of the company are owned by Manitou and cannot be used without authorisation. All rights reserved. The photos and diagrams contained in this brochure are only provided for consultation and information purposes.

MANITOU BF SA - Limited company with board of directors - Share capital: 39,668,399 euros - 857 802 508 RCS Nantes