Technical sheet:

MRT-X 2660

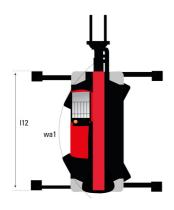
VISION +

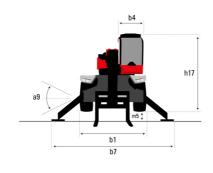


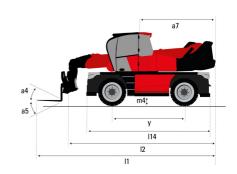


	Metric
	6000 kg
	25.90 m
	21.70 m
	21.70 III
11	9.28 m
	8.08 m
	2.50 m
	3.10 m
	0.96 m
	0.38 m
	3.05 m
	12 °
	110 °
uo	360 °
	18000 kg
1/9/9	1200 mm x 100 mm x 60 mm
17 67 5	1200 11111 X 100 11111 X 00 11111
	445/65 R22,5
	2 / 2
	2 wheel steer, 4 wheel steer, Crab mode
	2 wheel steel, 4 wheel steel, Clab mode
	Telescopic Duplex
	Stabs Commands Individual or Simultaneous
	Stabs Commands individual of Simultaneous
	Yanmar
	Stage IIIA
	4TN107FHT-6SMU1
	156 Hp / 115 kW
	602 Nm @ 1500 rpm
	4 - 4567 cm³
	Water cooled
	Water cooled
	2 x 12 V
	120 Ah
	(EN)850 A
	(LN)030 A
	Hydrostatic
	Speedshift / 2 / 2
	40 km/h
	8600 daN
	Automatic negative parking brake
	Oil-immersed multi-discs braking on front & rea
	axles
	40.40 % / 45.50 %
	Variable displacement pump
	172 l/min
	350 bar
	13 l
	270 l
	68 dB
	108 dB
	< 2.50 m/s²
	2 / 2
	2 Joysticks
	2 Juysucks
	I1

MRT-X 2660 - Dimensional drawing



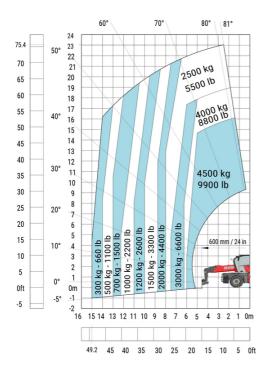




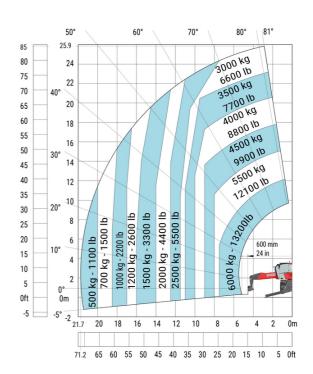
Other data		Metric
Length of frame	l14	5.69 m
Wheelbase	у	3.05 m
Ground clearance	m4	0.38 m
Counterweight offset (turret at 90°)	a7	3.37 m
Tilt-up angle	a4	12 °
Tilt-down angle	a5	110°
Overall length at stabilisers	I12	5.30 m
External turning radius (over tyres)	Wa1	4.46 m
Overall width with stabilisers extended	b7	5.79 m
Overall height	h17	3.10 m
Frame leveling corrector	a9	+/- 7 °
Ground clearance under front tires on stabilizers	m5	0.38 m

MRT-X 2660 - Load chart

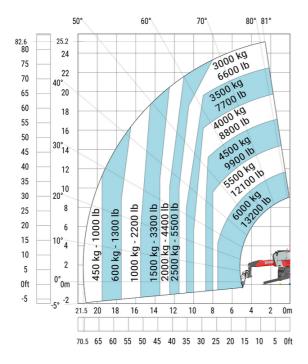
Machine on tires with forks Metric

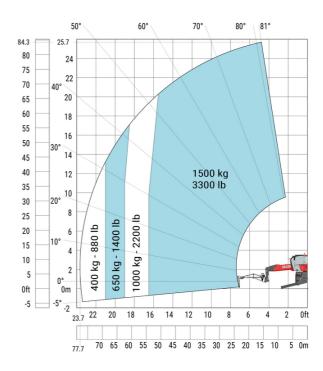


Machine on lowered stabilisers with forks (CAF) Metric



Machine on lowered stabilisers with winch 6000 kg (Metric) Machine on lowered stabilisers with 1500 kg jib with winch (Metric)



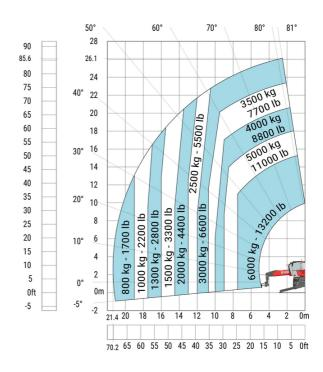


Machine on lowered stabilisers with extensible jib with winch (Metric)

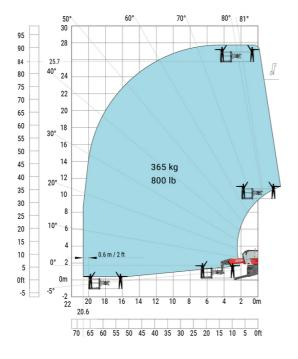
80° 81° 60° 70° 50° 83.6 25.5 80 24 75 22 70 20 65 40° 60 18 55 50 45 309 40 12 35 10 30 800 kg - 1700 lb 20° 8 500 kg - 1100 lb 25 dl 099 20 6 15 10° 4 300 kg - (10 2 5 0° 0m 0ft -5 -2 24 22 12 20 18 16 14 10 8 0m 25.5

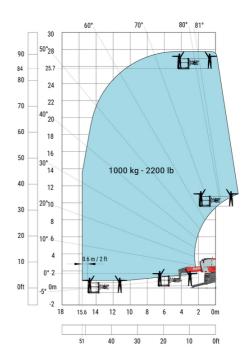
65 60 55 50 45 40 35 30 25 20

Machine on lowered stabilisers with hook 6000 kg (Metric)

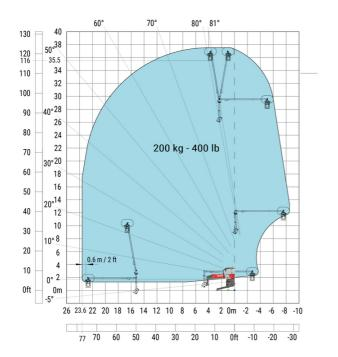


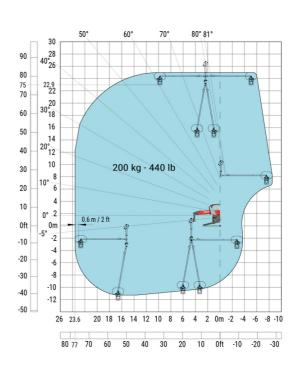
Machine on lowered stabilisers with 365 kg platform Metric Machine on lowered stabilisers with 1000 kg platform Metric





Machine on lowered stabilisers with 3D positive Metric Machine on lowered stabilisers with 3D positive / negative Metric









Head Office

B.P. 249 - 430 rue de l'Aubinière 44150 Ancenis Cedex - France Tel: +33 (0)2 40 09 10 11 - Fax: +33 (0)2 40 09 10 97 www.manitou.com



This publication provides a description of the configuration versions and options for Manitou products, which may differ for equipment. The equipment presented in this brochure may be part of a series, as an option, or it may not be available, depending on the versions. Manitou reserves the right, at any time and without notice, to amend the specifications described and represented. The specifications provided do not bind the manufacturer. For more details, please contact your Manitou agent. This is not a contractually binding document. The presentation of the products is not contractually binding. List of specifications non-exhaustive. The logos as well as the visual identity of the company are owned by Manitou and cannot be used without authorisation. All rights reserved. The photos and diagrams contained in this brochure are only provided for consultation and information purposes.

MANITOU BF SA - Limited company with board of directors - Share capital: 39,668,399 euros - 857 802 508 RCS Nantes