Technical sheet:

MRT-X 2660

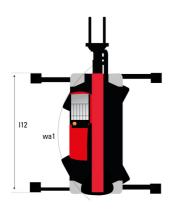
VISION +

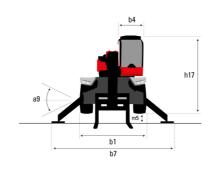


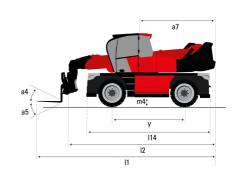


l on July 30, 2025 at 9:37 AM L
Metric
6000 kg
25.90 m
21.70 m
9.28 m
8.08 m
2.50 m
3.10 m
0.96 m
0.38 m
3.05 m
12 °
110 °
360 °
18000 kg
1200 mm x 100 mm x 60 mm
1200 11111 X 100 11111 X 00 11111
445/65 R22,5
2 / 2
heel steer, 4 wheel steer, Crab mode
neer steer, 4 wheer steer, crab mode
Telescopic Duplex
Commands Individual or Simultaneous
Commands individual of Simultaneous
Venmer
Yanmar
Stage IIIA
4TN107FHT-6SMU1
156 Hp / 115 kW
602 Nm @ 1500 rpm
4 - 4567 cm ³
Water cooled
2 x 12 V
120 Ah
(EN)850 A
Hydrostatic
Speedshift / 2 / 2
40 km/h
8600 daN
Automatic negative parking brake
nersed multi-discs braking on front & rea
axles
40.40 % / 45.50 %
40.40 % / 45.50 %
Variable displacement pump
172 l/min
350 bar
13 I
270 l
68 dB
108 dB
< 2.50 m/s ²
2/2
2 Joysticks
Cabin ROPS - FOPS level 2

MRT-X 2660 - Dimensional drawing



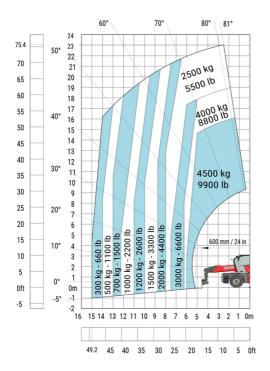




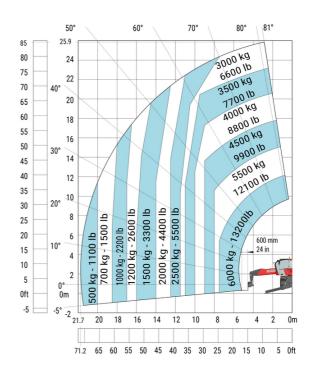
Other data		Metric
Length of frame	l14	5.69 m
Wheelbase	у	3.05 m
Ground clearance	m4	0.38 m
Counterweight offset (turret at 90Ű)	a7	3.37 m
Tilt-up angle	a4	12 °
Tilt-down angle	a5	110 °
Overall length at stabilisers	l12	5.30 m
External turning radius (over tyres)	Wa1	4.46 m
Overall width with stabilisers extended	b7	5.79 m
Overall height	h17	3.10 m
Frame leveling corrector	a9	+/- 7 °
Ground clearance under front tires on stabilizers	m5	0.38 m

MRT-X 2660 - Load chart

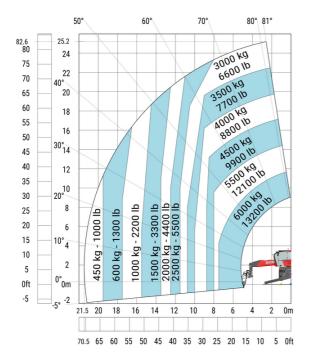
Machine on tires with forks Metric

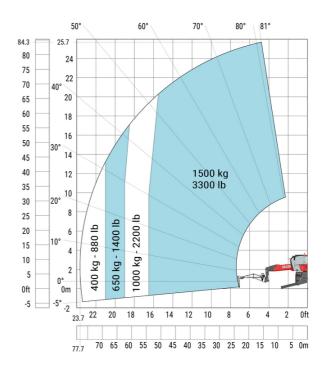


Machine on lowered stabilisers with forks (CAF) Metric




Machine on lowered stabilisers with winch 6000 kg (Metric) Machine on lowered stabilisers with 1500 kg jib with winch (Metric)






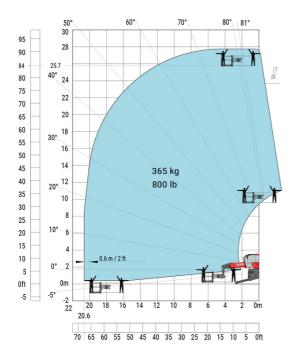
Machine on lowered stabilisers with extensible jib with winch (Metric)

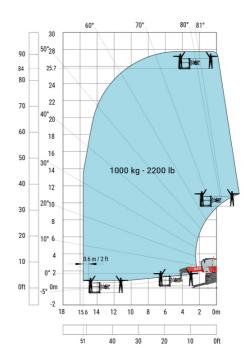


Machine on lowered stabilisers with hook 6000 kg (Metric)

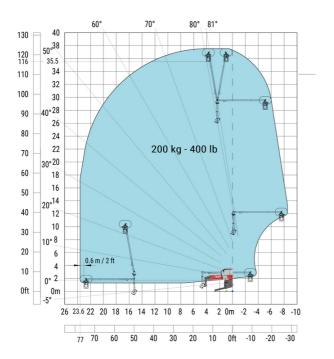


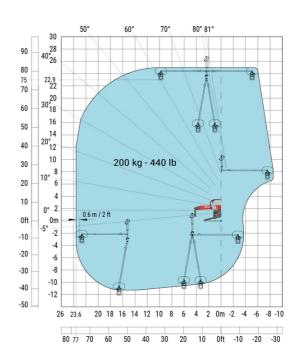
Machine on lowered stabilisers with 365 kg platform Metric Machine on lowered stabilisers with 1000 kg platform Metric





Machine on lowered stabilisers with 3D positive Metric Machine on lowered stabilisers with 3D positive / negative Metric









Head Office

B.P. 249 - 430 rue de l'Aubinière 44150 Ancenis Cedex - France Tel: +33 (0)2 40 09 10 11 - Fax: +33 (0)2 40 09 10 97 www.manitou.com



This publication provides a description of the configuration versions and options for Manitou products, which may differ for equipment. The equipment presented in this brochure may be part of a series, as an option, or it may not be available, depending on the versions. Manitou reserves the right, at any time and without notice, to amend the specifications described and represented. The specifications provided do not bind the manufacturer. For more details, please contact your Manitou agent. This is not a contractually binding document. The presentation of the products is not contractually binding. List of specifications non-exhaustive. The logos as well as the visual identity of the company are owned by Manitou and cannot be used without authorisation. All rights reserved. The photos and diagrams contained in this brochure are only provided for consultation and information purposes.

MANITOU BF SA - Limited company with board of directors - Share capital: 39,668,399 euros - 857 802 508 RCS Nantes