Technical sheet:

# **MRT-X 2660**

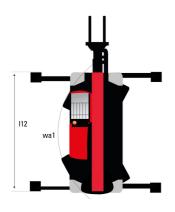
#### **VISION** +

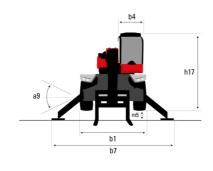


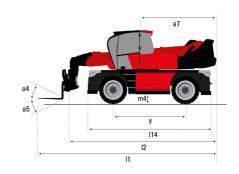


	MRT-X 2660 Created on July 29, 2025 at 2:55 AN
Capacities	Metric
Max. capacity	6000 kg
Max. lifting height	25.90 m
Maximum outreach	21.70 m
Veight and dimensions	
verall length (with forks)	l1 9.28 m
ength to face of forks	12 8.08 m
verall width	b1 2.50 m
verall height	h17 3.10 m
verall cab width	b4 0.96 m
round clearance	m4 0.38 m
/heelbase	y 3.05 m
ilt-up angle	a4 12 °
ilt-down angle	a5 110°
urret rotation	360°
verall weight	18000 kg
orks length / width / section	I / e / s 1200 mm x 100 mm x 60 mm
/heels	
tandard tires	445/65 R22,5
rive wheels (front / rear)	2/2
teering mode	2 wheel steer, 4 wheel steer, Crab mode
tabilisers	
tabilizers Type	Telescopic Duplex
Controls with stabs	Stabs Commands Individual or Simultaneou
ingine	
ngine brand	Yanmar
ngine norm	Stage IIIA
ngine model	4TN107FHT-6SMU1
C. Engine power rating / Power	156 Hp / 115 kW
fax. torque / Engine rotation (min)	602 Nm @ 1500 rpm
lumber of cylinders - Capacity of cylinders	4 - 4567 cm <sup>3</sup>
ingine cooling system	Water cooled
Electric circuit	
lumber of batteries / Battery voltage	2 x 12 V
2V Battery capacity	120 Ah
lattery starting current	(EN)850 A
ransmission	(21)
ransmission type	Hydrostatic
earbox / Number of gears (forward) / Number of gears (reverse)	Speedshift / 2 / 2
fax. travel speed	40 km/h
rawbar pull	8600 daN
arking brake	Automatic negative parking brake
	Oil-immersed multi-discs braking on front &
ervice brake	axles
Performances	
radeability (laden / unladen)	40.40 % / 45.50 %
lydraulics	
lydraulic pump type	Variable displacement pump
lydraulic flow	172 l/min
ydraulic Pressure	350 bar
ank capacities	
ngine oil	13
uel tank	270
oise and vibration	
oise at driving position (LpA)	68 dB
oise to environment (LwA)	108 dB
ibration on hands/arms	< 2.50 m/s <sup>2</sup>
discellaneous	
teering wheels (front / rear)	2/2
Controls	2 Joysticks
Cab certification	Cabin ROPS - FOPS level 2
Attachment recognition system (E-Reco)	Standard

# MRT-X 2660 - Dimensional drawing



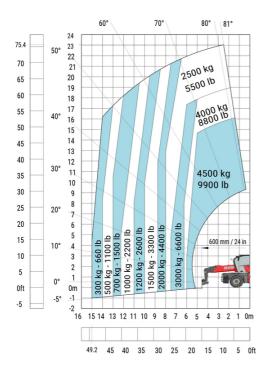




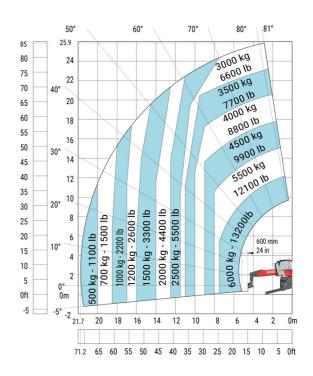
Other data		Metric
Length of frame	l14	5.69 m
Wheelbase	у	3.05 m
Ground clearance	m4	0.38 m
Counterweight offset (turret at 90Ű)	a7	3.37 m
Tilt-up angle	a4	12 °
Tilt-down angle	a5	110 °
Overall length at stabilisers	l12	5.30 m
External turning radius (over tyres)	Wa1	4.46 m
Overall width with stabilisers extended	b7	5.79 m
Overall height	h17	3.10 m
Frame leveling corrector	a9	+/- 7 °
Ground clearance under front tires on stabilizers	m5	0.38 m

#### MRT-X 2660 - Load chart

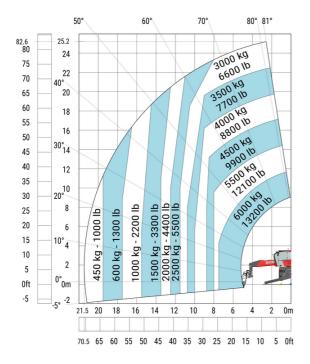
#### Machine on tires with forks Metric

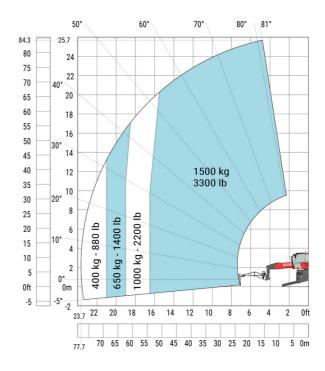


### Machine on lowered stabilisers with forks (CAF) Metric




Machine on lowered stabilisers with winch 6000 kg (Metric) Machine on lowered stabilisers with 1500 kg jib with winch (Metric)

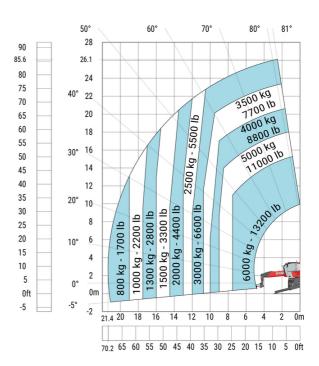




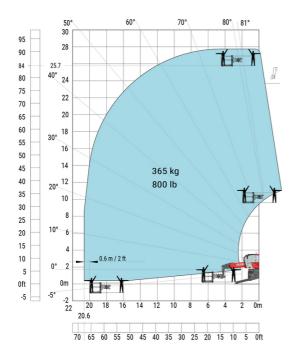
Machine on lowered stabilisers with extensible jib with winch (Metric)

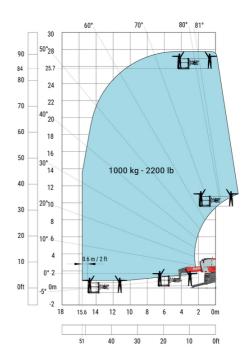
Machine on lowered stabilisers with hook 6000 kg (Metric)



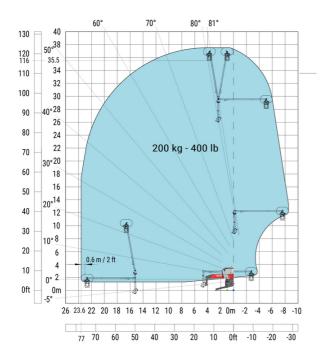


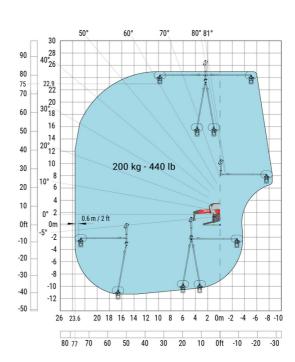
## Machine on lowered stabilisers with 365 kg platform Metric Machine on lowered stabilisers with 1000 kg platform Metric





Machine on lowered stabilisers with 3D positive Metric Machine on lowered stabilisers with 3D positive / negative Metric









#### **Head Office**

B.P. 249 - 430 rue de l'Aubinière 44150 Ancenis Cedex - France Tel: +33 (0)2 40 09 10 11 - Fax: +33 (0)2 40 09 10 97 www.manitou.com



This publication provides a description of the configuration versions and options for Manitou products, which may differ for equipment. The equipment presented in this brochure may be part of a series, as an option, or it may not be available, depending on the versions. Manitou reserves the right, at any time and without notice, to amend the specifications described and represented. The specifications provided do not bind the manufacturer. For more details, please contact your Manitou agent. This is not a contractually binding document. The presentation of the products is not contractually binding. List of specifications non-exhaustive. The logos as well as the visual identity of the company are owned by Manitou and cannot be used without authorisation. All rights reserved. The photos and diagrams contained in this brochure are only provided for consultation and information purposes.

MANITOU BF SA - Limited company with board of directors - Share capital: 39,668,399 euros - 857 802 508 RCS Nantes