Technical sheet:

MRT-X 2660

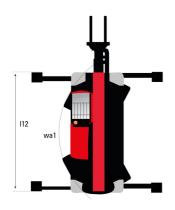
VISION +

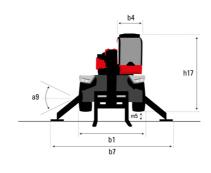


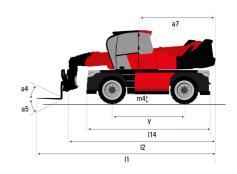


	mrt-x 2660 Created on Septemb	oer 9, 2025 at 9:26 PM U	
Capacities		Metric	
Max. capacity		6000 kg	
Aax. lifting height		25.90 m	
Maximum outreach		21.70 m	
/eight and dimensions			
verall length (with forks)	I1	9.28 m	
ength to face of forks	12	8.08 m	
verall width	b1	2.50 m	
verall height	h17	3.10 m	
verall cab width	b4	0.96 m	
round clearance			
/heelbase	m4	0.38 m	
	у	3.05 m 12 °	
ilt-up angle	a4		
ilt-down angle	a5	110°	
urret rotation		360 °	
verall weight		18000 kg	
orks length / width / section	I / e / s 1200 m	m x 100 mm x 60 mm	
/heels			
tandard tires		445/65 R22,5	
rive wheels (front / rear)		2 / 2	
teering mode	2 wheel stee	r, 4 wheel steer, Crab mode	
tabilisers			
tabilizers Type	Te	lescopic Duplex	
controls with stabs	Stabs Comman	ds Individual or Simultaneous	
ingine			
ngine brand		Yanmar	
ngine norm		Stage IIIA	
ngine model	47	N107FHT-6SMU1	
C. Engine power rating / Power	1	56 Hp / 115 kW	
fax. torque / Engine rotation (min)	60	2 Nm @ 1500 rpm	
lumber of cylinders - Capacity of cylinders		4 - 4567 cm ³	
ingine cooling system		Water cooled	
lectric circuit			
lumber of batteries / Battery voltage		2 x 12 V	
2V Battery capacity		120 Ah	
attery starting current		(EN)850 A	
ransmission		(211)00071	
ransmission type		Hydrostatic	
earbox / Number of gears (forward) / Number of gears (reverse)	9	peedshift / 2 / 2	
fax. travel speed		40 km/h	
rawbar pull		8600 daN	
arking brake	Automati		
arking drake		negative parking brake	
ervice brake	UII-IMMersed mi	ulti-discs braking on front & rea axles	
Performances			
radeability (laden / unladen)	Α	0.40 % / 45.50 %	
ydraulics			
lydraulic pump type	Variabl	e displacement pump	
lydraulic flow	Valiabi	172 I/min	
ydraulic Pressure		350 bar	
,		330 Dai	
ank capacities		10	
ngine oil		13	
uel tank		270 l	
oise and vibration			
oise at driving position (LpA)		68 dB	
oise to environment (LwA)		108 dB	
ibration on hands/arms		< 2.50 m/s ²	
Aiscellaneous			
teering wheels (front / rear)		2 / 2	
Controls		2 Joysticks	
Cab certification	Cabin	ROPS - FOPS level 2	
attachment recognition system (E-Reco)		Standard	

MRT-X 2660 - Dimensional drawing



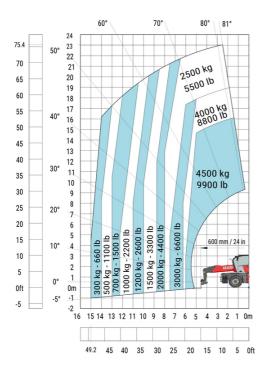




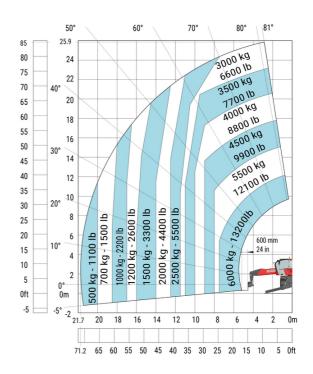
Other data		Metric
Length of frame	l14	5.69 m
Wheelbase	у	3.05 m
Ground clearance	m4	0.38 m
Counterweight offset (turret at 90°)	a7	3.37 m
Tilt-up angle	a4	12 °
Tilt-down angle	a5	110 °
Overall length at stabilisers	l12	5.30 m
External turning radius (over tyres)	Wa1	4.46 m
Overall width with stabilisers extended	b7	5.79 m
Overall height	h17	3.10 m
Frame leveling corrector	a9	+/- 7 °
Ground clearance under front tires on stabilizers	m5	0.38 m

MRT-X 2660 - Load chart

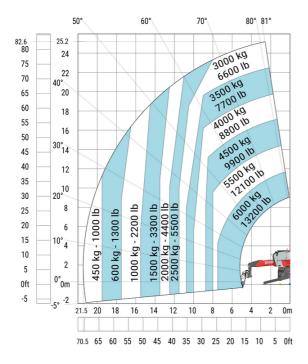
Machine on tires with forks Metric




Machine on lowered stabilisers with forks (CAF) Metric

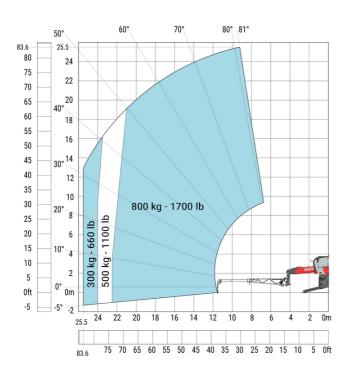


Machine on lowered stabilisers with winch 6000 kg (Metric) Machine on lowered stabilisers with 1500 kg jib with winch (Metric)

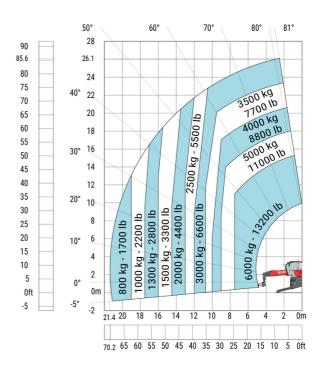




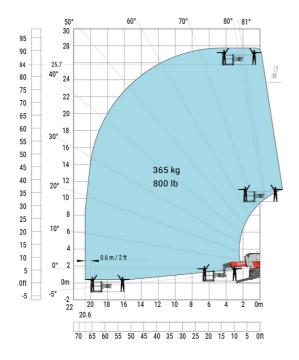
Machine on lowered stabilisers with extensible jib with winch (Metric)

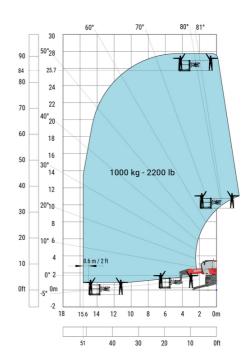


Machine on lowered stabilisers with hook 6000 kg (Metric)




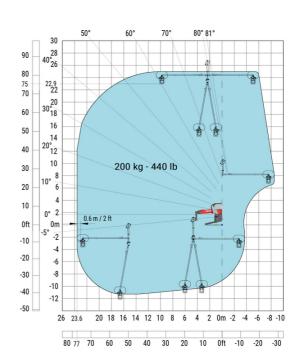
Machine on lowered stabilisers with 365 kg platform Metric Machine on lowered stabilisers with 1000 kg platform Metric





Machine on lowered stabilisers with 3D positive Metric Machine on lowered stabilisers with 3D positive / negative Metric









Head Office

B.P. 249 - 430 rue de l'Aubinière 44150 Ancenis Cedex - France Tel: +33 (0)2 40 09 10 11 - Fax: +33 (0)2 40 09 10 97 www.manitou.com



This publication provides a description of the configuration versions and options for Manitou products, which may differ for equipment. The equipment presented in this brochure may be part of a series, as an option, or it may not be available, depending on the versions. Manitou reserves the right, at any time and without notice, to amend the specifications described and represented. The specifications provided do not bind the manufacturer. For more details, please contact your Manitou agent. This is not a contractually binding document. The presentation of the products is not contractually binding. List of specifications non-exhaustive. The logos as well as the visual identity of the company are owned by Manitou and cannot be used without authorisation. All rights reserved. The photos and diagrams contained in this brochure are only provided for consultation and information purposes.

MANITOU BF SA - Limited company with board of directors - Share capital: 39,668,399 euros - 857 802 508 RCS Nantes