Technical sheet:

# **MRT-X 2660**

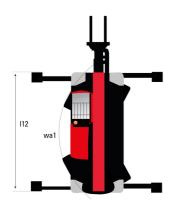
#### **VISION** +

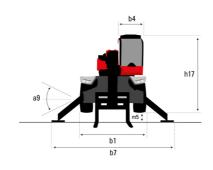




	MRT-X 2660	Created on May 4, 2024 at 8:23:32 AM UTC	
Capacities		Metric	
Max. capacity		6000 kg	
Max. lifting height		25.90 m	
Max. outreach		21.70 m	
Weight and dimensions			
Overall length (with forks)	I1	9.28 m	
Length to face of forks	12	8.08 m	
Overall width	b1	2.50 m	
Overall height	h17	3.10 m	
Overall cab width	b4	0.96 m	
Ground clearance	m4	0.38 m	
Wheelbase	у	3.05 m	
Tilt-up angle	a4	12 °	
Tilt-down angle	a5	110 °	
Turret rotation	80	360 °	
Overall weight		18000 kg	
Forks length / width / section	I/e/s	1200 mm x 100 mm x 60 mm	
	17 67 5	1200 11111 X 100 11111 X 00 111111	
Wheels		445 (CE DOO E	
Standard tires		445/65 R22,5	
Drive wheels (front / rear)		2/2	
Steering mode		2 wheel steer, 4 wheel steer, Crab mode	
Stabilisers			
Stabs Type		Telescopic Duplex	
Controls with stabs		Stabs Commands Individual or Simultaneous	
Engine			
Engine brand		Yanmar	
Engine norm		Stage IIIA	
Engine model		4TN107FHT-6SMU1	
I.C. Engine power rating / Power		156 Hp / 115 kW	
Max. torque / Engine rotation (min)		602 Nm @ 1500 rpm	
Number of cylinders - Capacity of cylinders		4 - 4567 cm³	
Engine cooling system		Water cooled	
Electric circuit			
Number of batteries / Battery voltage		2 x 12 V	
12V Battery capacity		120 Ah	
Battery starting current		(EN)850 A	
Transmission			
Transmission type		Hydrostatic	
Gearbox / Number of gears (forward) / Number of gears (reverse)		Speedshift / 2 / 2	
Max. travel speed		40 km/h	
Drawbar pull		8600 daN	
Parking brake		Automatic negative parking brake	
Service brake		Oil-immersed multi-discs braking on front & rear	
		axles	
Performances			
Gradeability (laden / unladen)		40.40 % / 45.50 %	
Hydraulics			
Hydraulic pump type		Variable displacement pump	
Hydraulic flow		185 l/min	
Hydraulic Pressure		350 bar	
Tank capacities			
Engine oil		13 I	
Hydraulic oil		260 I	
Fuel tank		270 I	
Noise and vibration			
Noise at driving position (LpA)		68 dB	
Noise to environment (LwA)		108 dB	
Vibration to whole hand/arm		< 2.50 m/s²	
Miscellaneous			
Steering wheels (front / rear)		2/2	
Controls		2 Joysticks	
Safety cab homologation		ROPS - FOPS level 2 cab	
Attachment recognition system (E-Reco)		Standard	

## MRT-X 2660 - Dimensional drawing



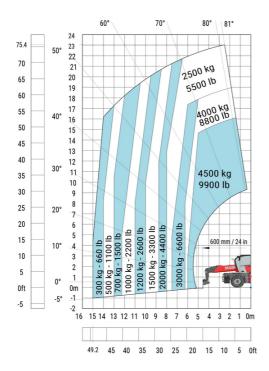




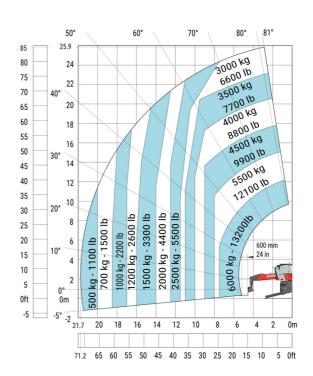
Other data		Metric
Length of frame	114	5.69 m
Wheelbase	у	3.05 m
Ground clearance	m4	0.38 m
Counterweight offset (turret at 90°)	a7	3.37 m
Tilt-up angle	a4	12 °
Tilt-down angle	a5	110 °
Overall length at stabilisers	l12	5.30 m
External turning radius (over tyres)	Wa1	4.46 m
Overall width with stabilisers extended	b7	5.79 m
Overall height	h17	3.10 m
Frame leveling corrector	a9	+/- 7 °
Ground clearance under front tires on stabilizers	m5	0.43 m

#### MRT-X 2660 - Load chart

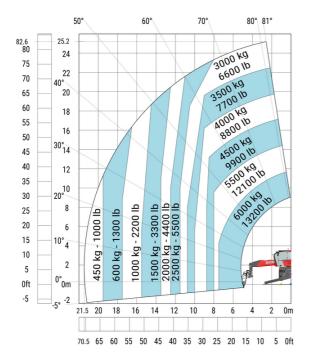
### Machine on tyres with forks Metric

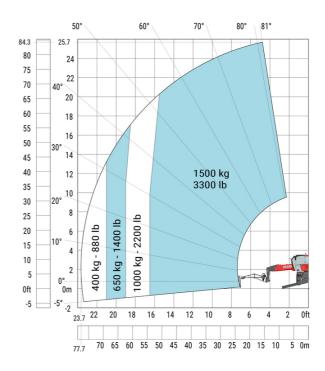


### Machine on lowered stabilisers with forks (CAF) Metric



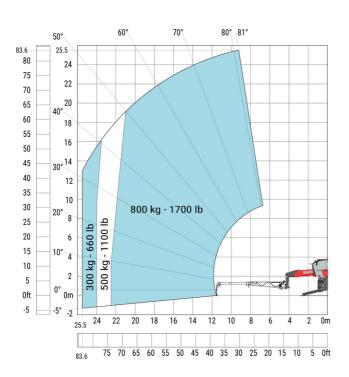
Machine on lowered stabilisers with winch 6000 kg (Metric) Machine on lowered stabilisers with 1500 kg jib with winch (Metric)

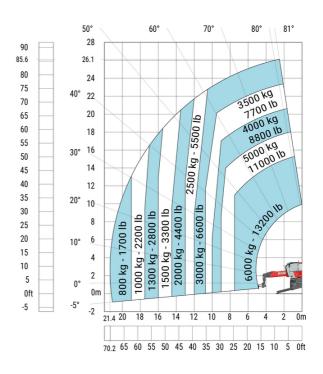





Machine on lowered stabilisers with extensible jib with winch (Metric)

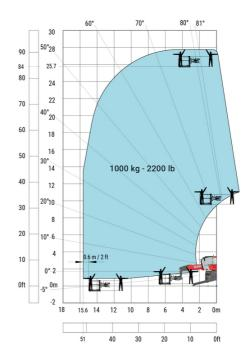
Machine on lowered stabilisers with hook 6000 kg (Metric)






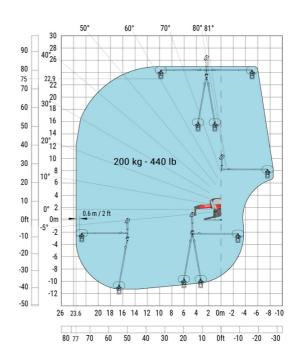
## Machine on lowered stabilisers with 365 kg platform Metric Machine on lowered stabilisers with 1000 kg platform Metric





Machine on lowered stabilisers with 3D positive Metric Machine on lowered stabilisers with 3D positive / negative Metric









#### **Head Office**

B.P. 249 - 430 rue de l'Aubinière 44150 Ancenis Cedex - France Tel: +33 (0)2 40 09 10 11 - Fax: +33 (0)2 40 09 10 97 www.manitou.com



This publication provides a description of the configuration versions and options for Manitou products, which may differ for equipment. The equipment presented in this brochure may be part of a series, as an option, or it may not be available, depending on the versions. Manitou reserves the right, at any time and without notice, to amend the specifications described and represented. The specifications provided do not bind the manufacturer. For more details, please contact your Manitou agent. This is not a contractually binding document. The presentation of the products is not contractually binding. List of specifications non-exhaustive. The logos as well as the visual identity of the company are owned by Manitou and cannot be used without authorisation. All rights reserved. The photos and diagrams contained in this brochure are only provided for consultation and information purposes.

MANITOU BF SA - Limited company with board of directors - Share capital: 39,668,399 euros - 857 802 508 RCS Nantes