Technical sheet:

MRT-X 3570

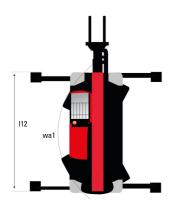
VISION +

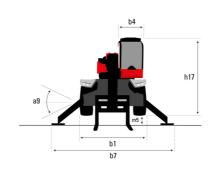


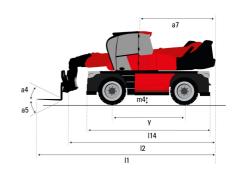


	Metric
	7000 kg
	34.70 m
	28 m
I1	10.06 m
12	8.86 m
b1	2.50 m
h17	3.26 m
b4	0.96 m
m4	0.44 m
у	3.75 m
a4	13 °
a5	108 °
	360 °
	23800 kg
l/e/s	1200 mm x 125 mm x 60 mm
	17,5-R25
	2/2
	2 wheel steer, 4 wheel steer, Crab mode
	2 micel dicel, 4 micel dicel, diab fillude
	Telescopic Triplex
	Stabs Commands Individual or Simultaneous
	Stabs Commands individual of Simultaneous
	Yanmar
	Stage IIIA
	4TN107FTT-6SMU2
	211 Hp / 155 kW
	805 Nm @ 1500 rpm
	4 - 4567 cm³
	Water cooled
	0. 40 //
	2 x 12 V
	120 Ah
	(EN)850 A
	Hydrostatic with CVT
	Speedshift
	40 km/h
	9300 daN
	Automatic negative parking brake
	Oil-immersed multi-discs braking on front & rea
	uxies
	29 % / 38.70 %
_	25 % / 30.70 %
	Veriable displacement numn
	Variable displacement pump 172 l/min
	350 bar
	101
	13
	320 l
	68 dB
	109 dB
	< 2.60 m/s²
	2/2
	2 / 2 2 Joysticks Cabin ROPS - FOPS level 2
	12 b1 h17 b4 m4 y

MRT-X 3570 - Dimensional drawing



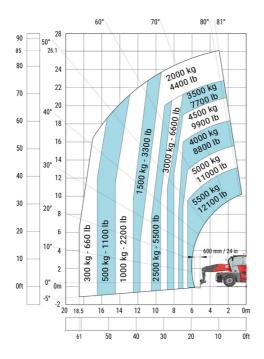




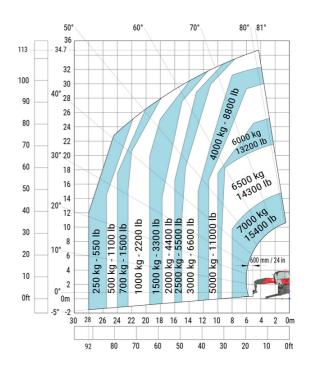
Other data		Metric
Length of frame	l14	6.80 m
Wheelbase	у	3.75 m
Ground clearance	m4	0.44 m
Counterweight offset (turret at 90°)	a7	3.75 m
Tilt-up angle	a4	13 °
Tilt-down angle	a5	108 °
Overall length at stabilisers	l12	6.50 m
External turning radius (over tyres)	Wa1	5.06 m
Overall width with stabilisers extended	b7	7.42 m
Overall height	h17	3.26 m
Frame leveling corrector	a9	+/- 8 °
Ground clearance under front tires on stabilizers	m5	0.40 m

MRT-X 3570 - Load chart

Machine on tires with forks Metric

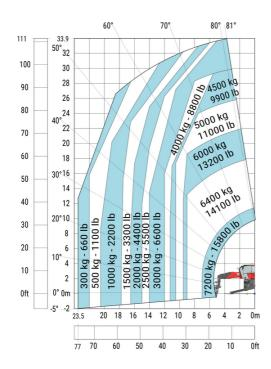


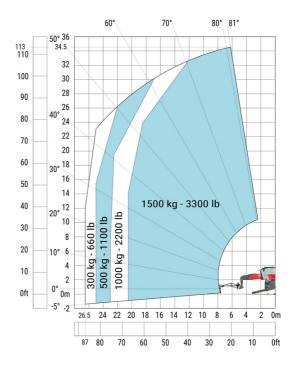
Machine on lowered stabilisers with forks Metric



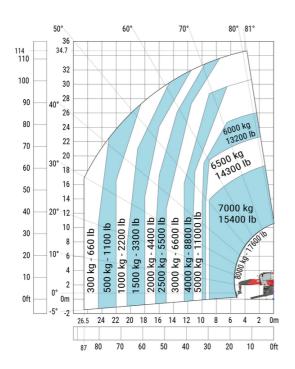
Machine on lowered stabilisers with winch 7200 kg (metric)

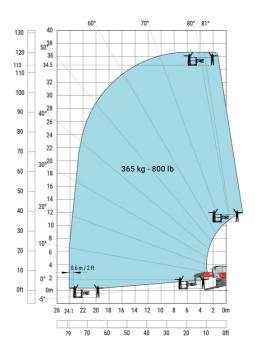
Machine on lowered stabilisers with 1500 kg jib Metric



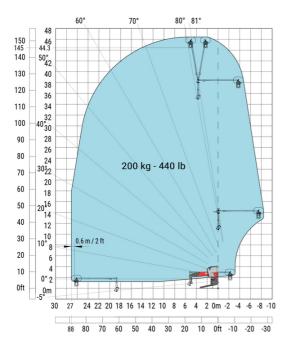


Machine on lowered stabilisers with hook 9000 kg (Metric) Machine on lowered stabilisers with 365 kg platform Metric





Machine on lowered stabilisers with 3D positive Metric







Head Office

B.P. 249 - 430 rue de l'Aubinière 44150 Ancenis Cedex - France Tel: +33 (0)2 40 09 10 11 - Fax: +33 (0)2 40 09 10 97 www.manitou.com



This publication provides a description of the configuration versions and options for Manitou products, which may differ for equipment. The equipment presented in this brochure may be part of a series, as an option, or it may not be available, depending on the versions. Manitou reserves the right, at any time and without notice, to amend the specifications described and represented. The specifications provided do not bind the manufacturer. For more details, please contact your Manitou agent. This is not a contractually binding document. The presentation of the products is not contractually binding. List of specifications non-exhaustive. The logos as well as the visual identity of the company are owned by Manitou and cannot be used without authorisation. All rights reserved. The photos and diagrams contained in this brochure are only provided for consultation and information purposes.

MANITOU BF SA - Limited company with board of directors - Share capital: 39,668,399 euros - 857 802 508 RCS Nantes