Technical sheet:

MRT-X 3570

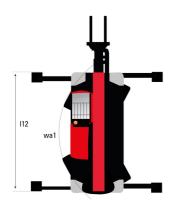
VISION +

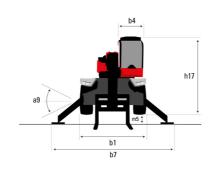


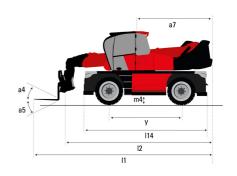


| | MRT-X 3570 Created on August 1, 2025 at 6:10 PM |
|--|---|
| Capacities | Metric |
| Max. capacity | 7000 kg |
| Max. lifting height | 34.70 m |
| Maximum outreach | 28 m |
| Veight and dimensions | |
| verall length (with forks) | l1 10.06 m |
| ength to face of forks | l2 8.86 m |
| Overall width | b1 2.50 m |
| Overall height | h17 3.26 m |
| Overall cab width | b4 0.96 m |
| Ground clearance | m4 0.44 m |
| Vheelbase | y 3.75 m |
| "ilt-up angle | a4 13 ° |
| ilt-down angle | a5 108° |
| rurret rotation | 360 ° |
| Overall weight | 23800 kg |
| orks length / width / section | I / e / s 1200 mm x 125 mm x 60 mm |
| Yheels | |
| Standard tires | 17,5-R25 |
| Orive wheels (front / rear) | 2/2 |
| Steering mode | 2 wheel steer, 4 wheel steer, Crab mode |
| Stabilisers | |
| Stabilizers Type | Telescopic Triplex |
| Controls with stabs | Stabs Commands Individual or Simultaneous |
| ingine in the second se | |
| ingine brand | Yanmar |
| ngine norm | Stage IIIA |
| ngine model | 4TN107FTT-6SMU2 |
| C. Engine power rating / Power | 211 Hp / 155 kW |
| Max. torque / Engine rotation (min) | 805 Nm @ 1500 rpm |
| lumber of cylinders - Capacity of cylinders | 4 - 4567 cm³ |
| Engine cooling system | Water cooled |
| lectric circuit | |
| lumber of batteries / Battery voltage | 2 x 12 V |
| 2V Battery capacity | 120 Ah |
| Battery starting current | (EN)850 A |
| ransmission | |
| ransmission type | Hydrostatic with CVT |
| earbox | Speedshift |
| Max. travel speed | 40 km/h |
| rawbar pull | 9300 daN |
| arking brake | Automatic negative parking brake |
| Service brake | Oil-immersed multi-discs braking on front & re |
| erformances | axles |
| | 20 % / 20 70 % |
| radeability (laden / unladen) lydraulics | 29 % / 38.70 % |
| | Variable displacement pump |
| lydraulic pump type lydraulic flow | vanable displacement pump 172 l/min |
| lydraulic now | 172 i/min 350 bar |
| ank capacities | 200 nql |
| ngine oil | 13 |
| | |
| uel tank oise and vibration | 3201 |
| oise and violation oise at driving position (LpA) | 68 dB |
| | |
| oise to environment (LwA) | 109 dB |
| ibration on hands/arms | < 2.60 m/s² |
| liscellaneous | |
| teering wheels (front / rear) | 2/2 |
| Controls | 2 Joysticks |
| Cab certification | Cabin ROPS - FOPS level 2 |

MRT-X 3570 - Dimensional drawing





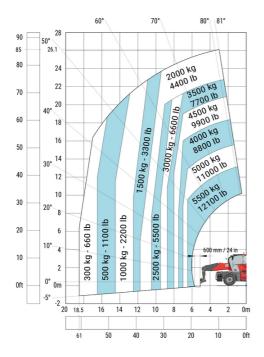


| Other data | |
|---|--|
| Length of frame | |
| Wheelbase | |
| Ground clearance | |
| Counterweight offset (turret at 90°) | |
| Tilt-up angle | |
| Tilt-down angle | |
| Overall length at stabilisers | |
| External turning radius (over tyres) | |
| Overall width with stabilisers extended | |
| Overall height | |
| Frame leveling corrector | |
| Ground clearance under front tires on stabilizers | |

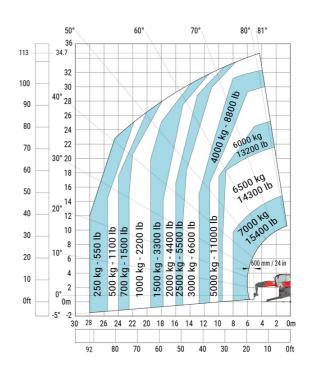
| | Metric |
|-----|---------|
| l14 | 6.80 m |
| у | 3.75 m |
| m4 | 0.44 m |
| a7 | 3.75 m |
| a4 | 13 ° |
| a5 | 108 ° |
| l12 | 6.50 m |
| Wa1 | 5.06 m |
| b7 | 7.42 m |
| h17 | 3.26 m |
| a9 | +/- 8 ° |
| m5 | 0.40 m |

MRT-X 3570 - Load chart

Machine on tires with forks Metric

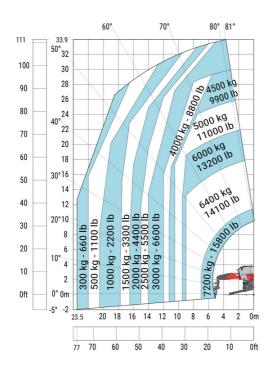


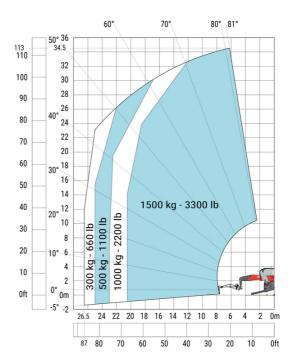
Machine on lowered stabilisers with forks Metric



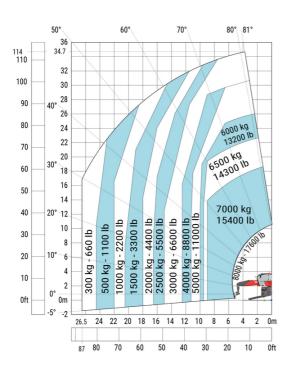
Machine on lowered stabilisers with winch 7200 kg (metric)

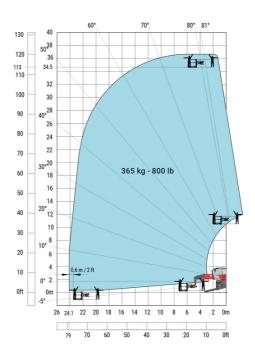
Machine on lowered stabilisers with 1500 kg jib Metric



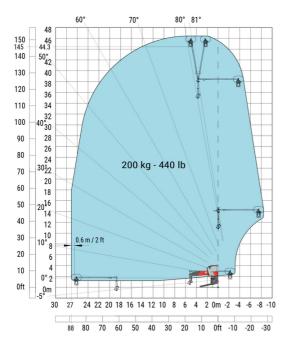


Machine on lowered stabilisers with hook 9000 kg (Metric) Machine on lowered stabilisers with 365 kg platform Metric





Machine on lowered stabilisers with 3D positive Metric







Head Office

B.P. 249 - 430 rue de l'Aubinière 44150 Ancenis Cedex - France Tel: +33 (0)2 40 09 10 11 - Fax: +33 (0)2 40 09 10 97 www.manitou.com



This publication provides a description of the configuration versions and options for Manitou products, which may differ for equipment. The equipment presented in this brochure may be part of a series, as an option, or it may not be available, depending on the versions. Manitou reserves the right, at any time and without notice, to amend the specifications described and represented. The specifications provided do not bind the manufacturer. For more details, please contact your Manitou agent. This is not a contractually binding document. The presentation of the products is not contractually binding. List of specifications non-exhaustive. The logos as well as the visual identity of the company are owned by Manitou and cannot be used without authorisation. All rights reserved. The photos and diagrams contained in this brochure are only provided for consultation and information purposes.

MANITOU BF SA - Limited company with board of directors - Share capital: 39,668,399 euros - 857 802 508 RCS Nantes