Technical sheet:

MRT-X 3570 ES

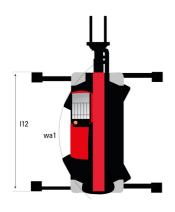
VISION +

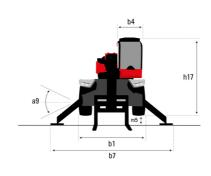


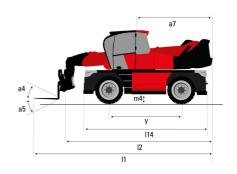


	MRT-X 3570 ES Cre	vo es Created on August 13, 2025 at 1:47 AM U	
Capacities		Metric	
Max. capacity		7000 kg	
Max. lifting height		34.60 m	
Maximum outreach		28 m	
Weight and dimensions			
Overall length (with forks)	11	10.06 m	
Length to face of forks	12	8.86 m	
Overall width	b1	2.50 m	
Overall height	h17	3.26 m	
Overall cab width	b4	0.96 m	
		0.39 m	
Ground clearance	m4		
Wheelbase	у	3.75 m	
Frame leveling longitudinal +/-		3 °	
Tilt-up angle	a4	13 °	
Tilt-down angle	a5	108 °	
Turret rotation		360 °	
Overall weight		24000 kg	
Forks length / width / section	I / e / s	1200 mm x 125 mm x 60 mm	
Wheels			
Standard tires		17,5-R25	
Drive wheels (front / rear)		2/2	
Steering mode		2 wheel steer, 4 wheel steer, Crab mode	
Stabilisers			
Stabilizers Type		Telescopic Triplex	
Controls with stabs		Stabs Commands Individual or Simultaneous	
Engine			
Engine brand		Yanmar	
Engine norm		Stage IIIA	
Engine model		4TN107FTT-6SMU2	
•			
I.C. Engine power rating / Power		211 Hp / 155 kW	
Max. torque / Engine rotation (min)		805 Nm @ 1500 rpm	
Number of cylinders - Capacity of cylinders		4 - 4567 cm³	
Engine cooling system	_	Water cooled	
Electric circuit			
Number of batteries / Battery voltage		2 x 12 V	
12V Battery capacity		120 Ah	
Battery starting current		(EN)850 A	
Transmission			
Transmission type		Hydrostatic with CVT	
Gearbox		Speedshift	
Max. travel speed		40 km/h	
Drawbar pull		9300 daN	
Parking brake		Automatic negative parking brake	
Service brake		Oil-immersed multi-discs braking on front & rear	
Service diake	<u> </u>	axles	
Performances			
Gradeability (laden / unladen)		29 % / 38.70 %	
Hydraulics			
Hydraulic pump type		Variable displacement pump	
Hydraulic flow		172 l/min	
Hydraulic Pressure		350 bar	
Tank capacities			
Engine oil		13 I	
Fuel tank		320 I	
Noise and vibration		2201	
Noise at driving position (LpA)		68 dB	
** ***			
Noise to environment (LwA)		109 dB	
Vibration on hands/arms		< 2.60 m/s²	
Miscellaneous			
Steering wheels (front / rear)		2/2	
Controls		2 Joysticks	
Cab certification		Cabin ROPS - FOPS level 2	
Attachment recognition system (E-Reco)		Standard	

MRT-X 3570 ES - Dimensional drawing





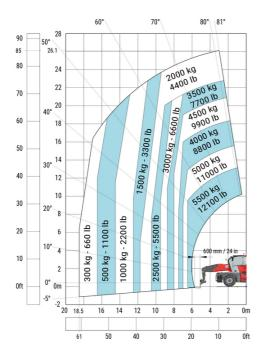


Other data		
Length of frame	l14	
Wheelbase	у	
Ground clearance	m4	
Counterweight offset (turret at 90°)	a7	
Tilt-up angle	a4	
Tilt-down angle	a5	
Overall length at stabilisers	l12	
External turning radius (over tyres)	Wa1	
Overall width with stabilisers extended	b7	
Overall height	h17	
Frame leveling corrector	a9	
Ground clearance under front tires on stabilizers	m5	

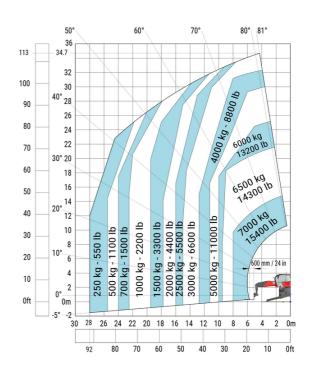
	Metric
l14	6.80 m
у	3.75 m
m4	0.39 m
a7	3.75 m
a4	13 °
a5	108 °
l12	6.50 m
Wa1	5.16 m
b7	7.42 m
h17	3.26 m
a9	+/- 8 °
m5	0.37 m

MRT-X 3570 ES - Load chart

Machine on tires with forks Metric

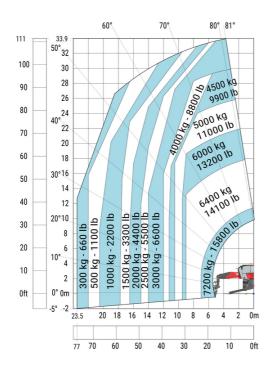


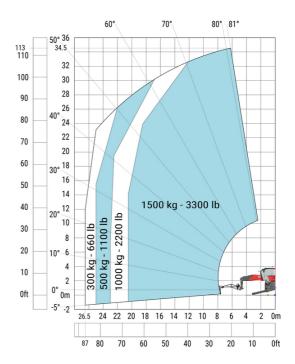
Machine on lowered stabilisers with forks Metric



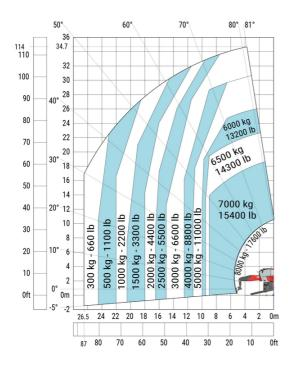
Machine on lowered stabilisers with winch 7200 kg (metric)

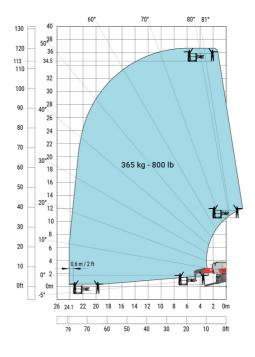
Machine on lowered stabilisers with 1500 kg jib Metric



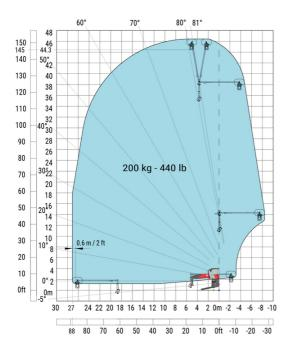


Machine on lowered stabilisers with hook 9000 kg (Metric) Machine on lowered stabilisers with 365 kg platform Metric





Machine on lowered stabilisers with 3D positive Metric







Head Office

B.P. 249 - 430 rue de l'Aubinière 44150 Ancenis Cedex - France Tel: +33 (0)2 40 09 10 11 - Fax: +33 (0)2 40 09 10 97 www.manitou.com



This publication provides a description of the configuration versions and options for Manitou products, which may differ for equipment. The equipment presented in this brochure may be part of a series, as an option, or it may not be available, depending on the versions. Manitou reserves the right, at any time and without notice, to amend the specifications described and represented. The specifications provided do not bind the manufacturer. For more details, please contact your Manitou agent. This is not a contractually binding document. The presentation of the products is not contractually binding. List of specifications non-exhaustive. The logos as well as the visual identity of the company are owned by Manitou and cannot be used without authorisation. All rights reserved. The photos and diagrams contained in this brochure are only provided for consultation and information purposes.

MANITOU BF SA - Limited company with board of directors - Share capital: 39,668,399 euros - 857 802 508 RCS Nantes