Technical sheet:

# **MRT-X 3570 ES**

#### **VISION +**

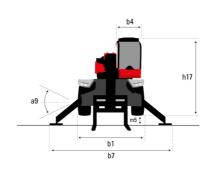


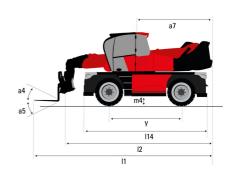


MRT-x 3570 ES Created on August 12, 202			
Capacities		Metric	
Max. capacity		7000 kg	
Max. lifting height		34.60 m	
Maximum outreach		28 m	
Weight and dimensions		-	
Overall length (with forks)	l1	10.06 m	
Length to face of forks	12	8.86 m	
Overall width	b1	2.50 m	
	h17	3.26 m	
Overall height			
Overall cab width	b4	0.96 m	
Ground clearance	m4	0.39 m	
Wheelbase	у	3.75 m	
Frame leveling longitudinal +/-		3 °	
Tilt-up angle	a4	13 °	
Tilt-down angle	a5	108 °	
Turret rotation		360 °	
Overall weight		24000 kg	
Forks length / width / section	l / e / s	1200 mm x 125 mm x 60 mm	
Wheels			
Standard tires		17,5-R25	
Drive wheels (front / rear)		2/2	
Steering mode		2 wheel steer, 4 wheel steer, Crab mode	
Stabilisers			
Stabilizers Type		Telescopic Triplex	
Controls with stabs		Stabs Commands Individual or Simultaneous	
Engine Engine		Stabs Commands individual of Simultaneous	
Engine brand		Vanmar	
•		Yanmar	
Engine norm		Stage IIIA	
Engine model		4TN107FTT-6SMU2	
I.C. Engine power rating / Power		211 Hp / 155 kW	
Max. torque / Engine rotation (min)		805 Nm @ 1500 rpm	
Number of cylinders - Capacity of cylinders		4 - 4567 cm³	
Engine cooling system		Water cooled	
Electric circuit			
Number of batteries / Battery voltage		2 x 12 V	
12V Battery capacity		120 Ah	
Battery starting current		(EN)850 A	
Transmission			
Transmission type		Hydrostatic with CVT	
Gearbox		Speedshift	
Max. travel speed		40 km/h	
Drawbar pull		9300 daN	
Parking brake		Automatic negative parking brake	
		Oil-immersed multi-discs braking on front & rear	
Service brake		axles	
Performances			
Gradeability (laden / unladen)		29 % / 38.70 %	
Hydraulics			
Hydraulic pump type			
Hydraulic flow		Variable displacement numn	
Hydraulic Pressure		Variable displacement pump	
nyulaulic riessule		172 l/min	
Tank canacities			
Tank capacities		172 l/min 350 bar	
Engine oil		172 I/min 350 bar 13 I	
Engine oil Fuel tank		172 l/min 350 bar	
Engine oil Fuel tank Noise and vibration		172 I/min 350 bar 13 I 320 I	
Engine oil Fuel tank Noise and vibration Noise at driving position (LpA)		172 I/min 350 bar 13 I 320 I 68 dB	
Engine oil Fuel tank Noise and vibration		172 I/min 350 bar 13 I 320 I	
Engine oil Fuel tank Noise and vibration Noise at driving position (LpA)		172 I/min 350 bar 13 I 320 I 68 dB	
Engine oil Fuel tank Noise and vibration Noise at driving position (LpA) Noise to environment (LwA)		172 I/min 350 bar 13 I 320 I 68 dB 109 dB	
Engine oil Fuel tank  Noise and vibration  Noise at driving position (LpA)  Noise to environment (LwA)  Vibration on hands/arms		172 l/min 350 bar 13 l 320 l 68 dB 109 dB	
Engine oil Fuel tank Noise and vibration Noise at driving position (LpA) Noise to environment (LwA) Vibration on hands/arms Miscellaneous		172 l/min 350 bar 13 l 320 l 68 dB 109 dB < 2.60 m/s²	
Engine oil Fuel tank  Noise and vibration  Noise at driving position (LpA)  Noise to environment (LwA)  Vibration on hands/arms  Miscellaneous  Steering wheels (front / rear)		172 l/min 350 bar 13 l 320 l 68 dB 109 dB < 2.60 m/s <sup>2</sup>	

## MRT-X 3570 ES - Dimensional drawing



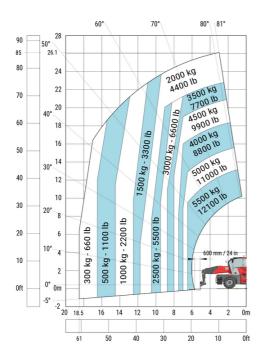




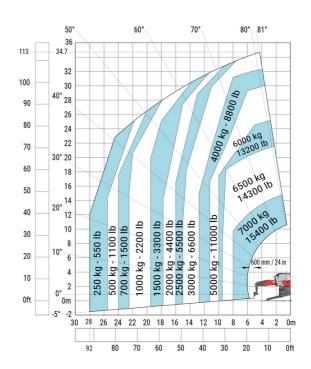
Other data		Metric
Length of frame	l14	6.80 m
Wheelbase	у	3.75 m
Ground clearance	m4	0.39 m
Counterweight offset (turret at 90Ű)	a7	3.75 m
Tilt-up angle	a4	13 °
Tilt-down angle	a5	108 °
Overall length at stabilisers	l12	6.50 m
External turning radius (over tyres)	Wa1	5.16 m
Overall width with stabilisers extended	b7	7.42 m
Overall height	h17	3.26 m
Frame leveling corrector	a9	+/- 8 °
Ground clearance under front tires on stabilizers	m5	0.37 m

### MRT-X 3570 ES - Load chart

### Machine on tires with forks Metric

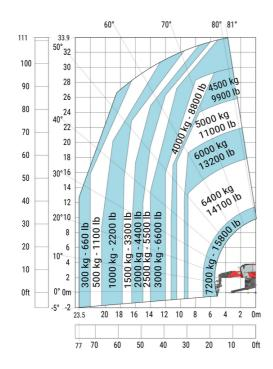


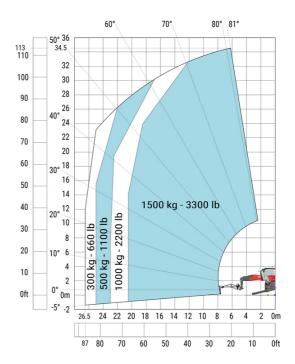
### Machine on lowered stabilisers with forks Metric



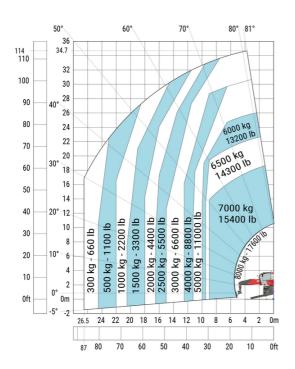
Machine on lowered stabilisers with winch 7200 kg (metric)

Machine on lowered stabilisers with 1500 kg jib Metric



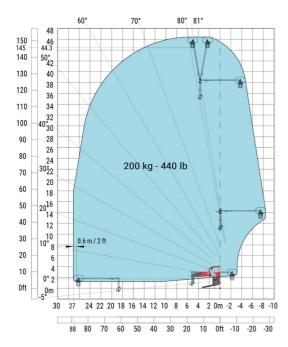


Machine on lowered stabilisers with hook 9000 kg (Metric) Machine on lowered stabilisers with 365 kg platform Metric





# Machine on lowered stabilisers with 3D positive Metric







#### **Head Office**

B.P. 249 - 430 rue de l'Aubinière 44150 Ancenis Cedex - France Tel: +33 (0)2 40 09 10 11 - Fax: +33 (0)2 40 09 10 97 www.manitou.com



This publication provides a description of the configuration versions and options for Manitou products, which may differ for equipment. The equipment presented in this brochure may be part of a series, as an option, or it may not be available, depending on the versions. Manitou reserves the right, at any time and without notice, to amend the specifications described and represented. The specifications provided do not bind the manufacturer. For more details, please contact your Manitou agent. This is not a contractually binding document. The presentation of the products is not contractually binding. List of specifications non-exhaustive. The logos as well as the visual identity of the company are owned by Manitou and cannot be used without authorisation. All rights reserved. The photos and diagrams contained in this brochure are only provided for consultation and information purposes.

MANITOU BF SA - Limited company with board of directors - Share capital: 39,668,399 euros - 857 802 508 RCS Nantes