Technical sheet:

MRT-X 3570 ES

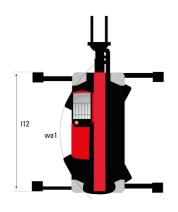
VISION +

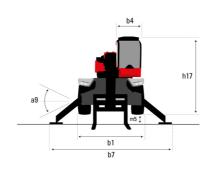


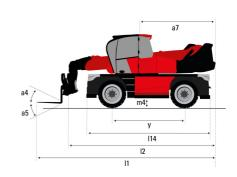


	MRT-X 3570 ES Created on 3 May 2024 at 1:26:34 PM L
Capacities	Metric
Max. capacity	7000 kg
Max. lifting height	34.60 m
Max. outreach	28 m
Veight and dimensions	
verall length (with forks)	l1 10.06 m
ength to face of forks	12 8.86 m
lverall width	b1 2.50 m
lverall height	h17 3.26 m
verall cab width	b4 0.96 m
round clearance	m4 0.39 m
/heelbase	y 3.75 m
rame leveling longitudinal +/-	3 °
ilt-up angle	a4 13 °
ilt-down angle	a5 108°
urret rotation	360°
verall weight	24000 kg
orks length / width / section	I / e / s 1200 mm x 125 mm x 60 mm
/heels	17 6 7 3
	17.5.005
tandard tires	17,5-R25
rive wheels (front / rear)	2/2
teering mode	2 wheel steer, 4 wheel steer, Crab mode
tabilisers	
tabs Type	Telescopic Triplex
ontrols with stabs	Stabs Commands Individual or Simultaneous
ngine	
ngine brand	Yanmar
ngine norm	Stage IIIA
•	
ngine model	4TN107FTT-6SMU2
C. Engine power rating / Power	211 Hp / 155 kW
Max. torque / Engine rotation (min)	805 Nm @ 1500 rpm
lumber of cylinders - Capacity of cylinders	4 - 4567 cm³
ngine cooling system	Water cooled
lectric circuit	
lumber of batteries / Battery voltage	2 x 12 V
2V Battery capacity	120 Ah
lattery starting current	(EN)850 A
ransmission	(21)00071
	Lindrodotic mith CVT
ransmission type	Hydrostatic with CVT
earbox	Speedshift
lax. travel speed	40 km/h
rawbar pull	9300 daN
arking brake	Automatic negative parking brake
ervice brake	Oil-immersed multi-discs braking on front & rea
ervice diake	axles
erformances	
radeability (laden / unladen)	29 % / 38.70 %
ydraulics	
ydraulic pump type	Variable displacement pump
ydraulic flow	185 l/min
ydraulic Pressure	350 bar
	330 Ddi
ank capacities	40.1
ngine oil	131
ydraulic oil	300 l
uel tank	320
oise and vibration	
oise at driving position (LpA)	68 dB
oise to environment (LwA)	109 dB
ibration to whole hand/arm	< 2.60 m/s ²
fiscellaneous	• 2.00 m/3
	0.10
teering wheels (front / rear)	2/2
ontrols	2 Joysticks
afety cab homologation	ROPS - FOPS level 2 cab

MRT-X 3570 ES - Dimensional drawing



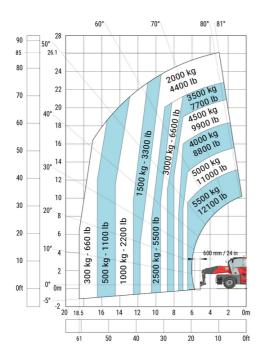




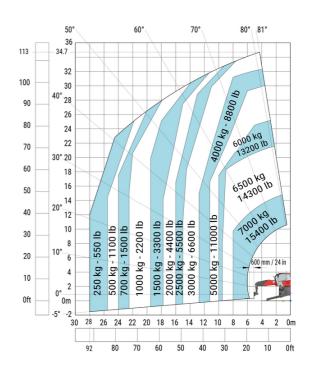
	Metric	
l14	6.80 m	
у	3.75 m	
m4	0.39 m	
a7	3.75 m	
a4	13 °	
a5	108 °	
l12	6.50 m	
Wa1	5.16 m	
b7	7.42 m	
h17	3.26 m	
a9	+/- 8 °	
m5	0.45 m	
	y m4 a7 a4 a5 I12 Wa1 b7 h17	

MRT-X 3570 ES - Load chart

Machine on tyres with forks Metric

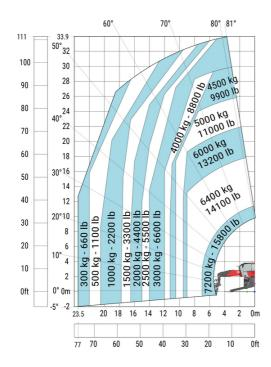


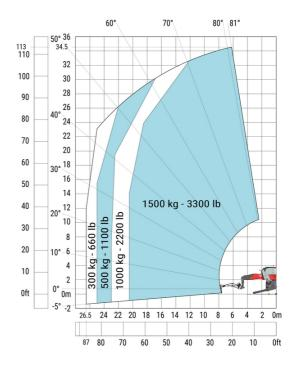
Machine on lowered stabilisers with forks Metric



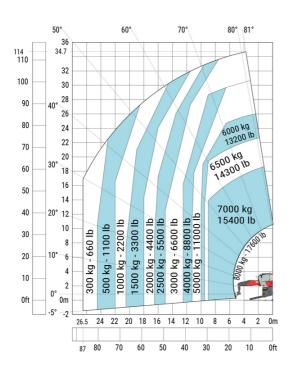
Machine on lowered stabilisers with winch 7200 kg (metric)

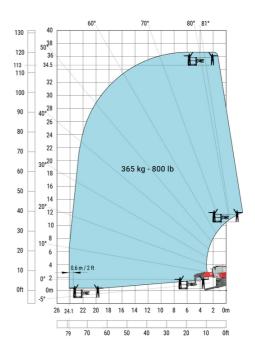
Machine on lowered stabilisers with 1500 kg jib Metric



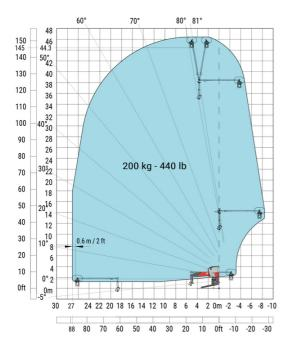


Machine on lowered stabilisers with hook 9000 kg (Metric) Machine on lowered stabilisers with 365 kg platform Metric





Machine on lowered stabilisers with 3D positive Metric







Head Office

B.P. 249 - 430 rue de l'Aubinière 44150 Ancenis Cedex - France Tel: +33 (0)2 40 09 10 11 - Fax: +33 (0)2 40 09 10 97 www.manitou.com



This publication provides a description of the configuration versions and options for Manitou products, which may differ for equipment. The equipment presented in this brochure may be part of a series, as an option, or it may not be available, depending on the versions. Manitou reserves the right, at any time and without notice, to amend the specifications described and represented. The specifications provided do not bind the manufacturer. For more details, please contact your Manitou agent. This is not a contractually binding document. The presentation of the products is not contractually binding. List of specifications non-exhaustive. The logos as well as the visual identity of the company are owned by Manitou and cannot be used without authorisation. All rights reserved. The photos and diagrams contained in this brochure are only provided for consultation and information purposes.

MANITOU BF SA - Limited company with board of directors - Share capital: 39,668,399 euros - 857 802 508 RCS Nantes