Technical sheet:

# **MRT-X 3570 ES**

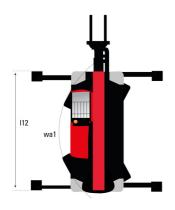
#### **VISION** +

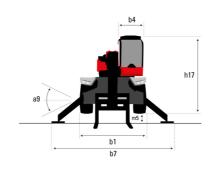


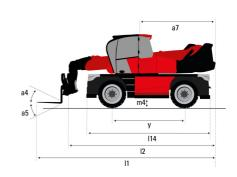


<b>MRT-X 3570 ES</b> Created on 13 May 2024 at 11:05:1	7 AM U	
Metric		
7000 kg		
I1 10.06 m		
•		
a4 13 °		
a5 108 °		
360 °		
24000 kg		
I / e / s 1200 mm x 125 mm x 60 mm		
17,5-R25		
	mode	
2 micer steer, 4 micer steer, stab i	mode	
Tologoppia Triplay		
Stads Commands Individual or Simult	aneous	
Verman		
211 Hp / 155 kW	211 Hp / 155 kW	
805 Nm @ 1500 rpm		
4 - 4567 cm <sup>3</sup>		
Water cooled		
2 x 12 V		
120 Ah		
(=1,)===		
Hydrostatic with CVT		
	ont & rea	
axies		
00.00 100 700		
29 % / 38.70 %		
185 l/min		
350 bar		
13		
300 l		
320 I		
68 dR		
< 2.00 m/s²		
2/2		
2 / 2 2 Joysticks ROPS - FOPS level 2 cab		
	7000 kg 34.60 m 28 m  11 10.06 m 12 8.86 m 11 2.50 m 117 3.26 m 118 0.96 m 12 3.26 m 14 0.96 m 15 3.26 m 16 4 0.99 m 17 3.75 m 18 3 3 3 3 3 3 3 3 3 3 3 3 3 3 3 3 3 3 3	

## MRT-X 3570 ES - Dimensional drawing








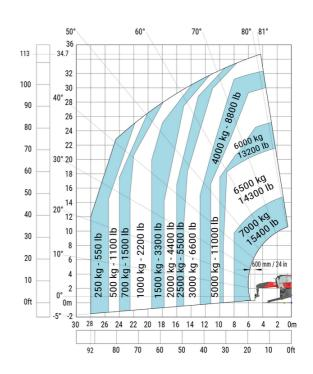
Other data		Metric
Length of frame	114	6.80 m
Wheelbase	у	3.75 m
Ground clearance	m4	0.39 m
Counterweight offset (turret at 90°)	a7	3.75 m
Tilt-up angle	a4	13 °
Tilt-down angle	a5	108 °
Overall length at stabilisers	l12	6.50 m
External turning radius (over tyres)	Wa1	5.16 m
Overall width with stabilisers extended	b7	7.42 m
Overall height	h17	3.26 m
Frame leveling corrector	a9	+/- 8 °
Ground clearance under front tires on stabilizers	m5	0.45 m

#### MRT-X 3570 ES - Load chart

### Machine on tyres with forks Metric

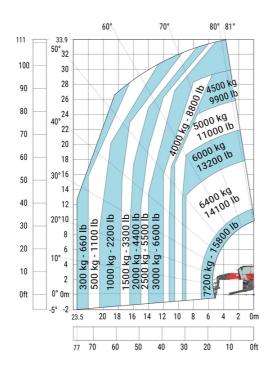


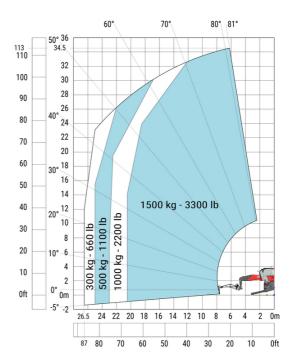
#### Machine on lowered stabilisers with forks Metric



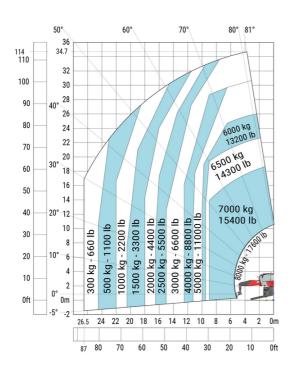
Machine on lowered stabilisers with winch 7200 kg (metric)

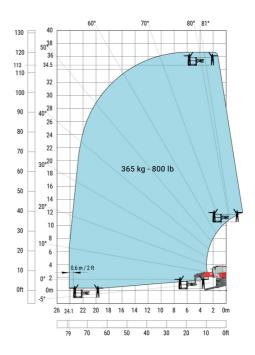
Machine on lowered stabilisers with 1500 kg jib Metric



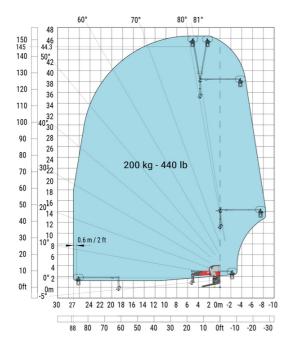


Machine on lowered stabilisers with hook 9000 kg (Metric) Machine on lowered stabilisers with 365 kg platform Metric





# Machine on lowered stabilisers with 3D positive Metric







#### **Head Office**

B.P. 249 - 430 rue de l'Aubinière 44150 Ancenis Cedex - France Tel: +33 (0)2 40 09 10 11 - Fax: +33 (0)2 40 09 10 97 www.manitou.com



This publication provides a description of the configuration versions and options for Manitou products, which may differ for equipment. The equipment presented in this brochure may be part of a series, as an option, or it may not be available, depending on the versions. Manitou reserves the right, at any time and without notice, to amend the specifications described and represented. The specifications provided do not bind the manufacturer. For more details, please contact your Manitou agent. This is not a contractually binding document. The presentation of the products is not contractually binding. List of specifications non-exhaustive. The logos as well as the visual identity of the company are owned by Manitou and cannot be used without authorisation. All rights reserved. The photos and diagrams contained in this brochure are only provided for consultation and information purposes.

MANITOU BF SA - Limited company with board of directors - Share capital: 39,668,399 euros - 857 802 508 RCS Nantes