Technical sheet :

MT 1440 A ST5

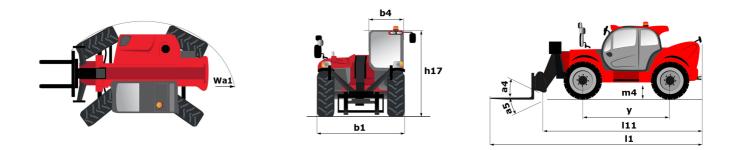




	40A ST5 Created on Augu	st 1, 2025 a	t 6:04 PM	UTC
--	-------------------------	--------------	-----------	-----

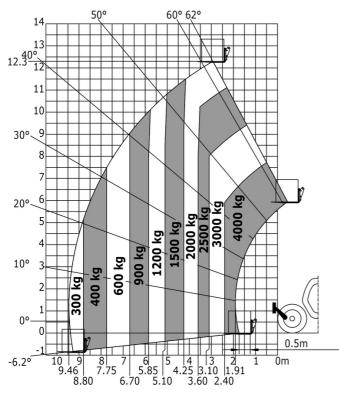
Capacities	Metric
/ax. capacity	4000 kg
fax. lifting height	13.53 m
faximum outreach	9.46 m
Breakout force with bucket	7916 daN
Veight and dimensions	
)verall length to carriage	l11 6.02 m
ength to face of forks	l2 6.13 m
Overall width	b1 2.36 m
)verall height	h17 2.45 m
Vheelbase	y 3.07 m
Ground clearance	m4 0.37 m
Overall cab width	b4 0.89 m
ïlt-up angle	a4 12 °
ïlt-down angle	a5 114 °
External tuming radius (over tyres)	Wa1 3.94 m
)verall weight	11200 kg
Inladen weight (with man basket)	11620 kg
ires type	Inflatable
Standard tires	Alliance 400/80 - 24 - 162A8
Forks length / width / section	I/e/s 1200 mm x 125 mm x 45 mm
Performances	
ifting	16 s
	10 S
.owering ixtension	14 s 19.30 s
Scoop	4 s
Jump	4 s
Engine	
Engine brand	Deutz
Engine norm	Stage V
Engine model	TCD 3.6L
Number of cylinders / Capacity of cylinders	4 - 3621 cm ³
.C. Engine power rating - Power	100 Hp / 75 kW
Max. torque / Engine rotation	410 Nm @ 1600 rpm
Drawbar pull (Laden)	9930 daN
Transmission	
Fransmission type	Torque converter
Number of gears (forward / reverse)	4 / 4
Aax. travel speed	24.90 km/h
Parking brake	Automatic parking brake
Service brake	Oil-immersed multi-discs braking on front axles
lydraulics	
łydraulic pump type	Gear pump
lydraulic flow / Pressure	167 l/min-270 bar
Tank capacities	
ingine oil	10
łydraulic oil	135
Diesel Exhaust fluid (AdBlue® type)	22.60 l
Fuel tank	140
loise and vibration	
loise at driving position (LpA)	79 dB
Noise to environment (LwA)	106 dB
/ibration on hands/arms	< 2.50 m/s²
Compatible platform	
Yatform capacity	Q 1000 kg
lumber of people	3
Platform dimensions (length x width)	lp / ep 5000 mm x 1200 mm
Platform weight*	1150 kg
Aiscellaneous	
Niscenaneous Steering wheels (front / rear)	2/2
	2/2
Irive wheels (front / rear)	
Cab certification	Cabin ROPS - FOPS level 2

MT 1440 A ST5 - Dimensional drawing

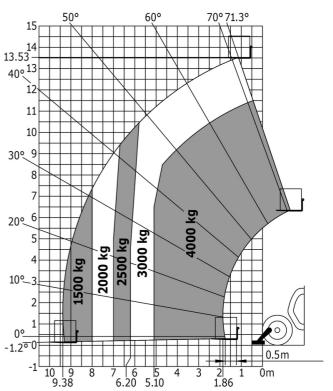


MT 1440 A ST5 - Load chart

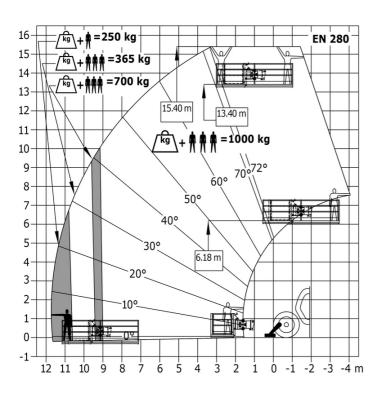
Machine on tires with forks - with levelling device Metric



Machine on lowered stabilisers with forks Metric



Machine on stabilisers with Man basket Metric





Head Office B.P. 249 - 430 rue de l'Aubinière 44150 Ancenis Cedex - France Tel: +33 (0)2 40 09 10 11 - Fax: +33 (0)2 40 09 10 97 www.manitou.com



This publication provides a description of the configuration versions and options for Manitou products, which may differ for equipment. The equipment presented in this brochure may be part of a series, as an option, or it may not be available, depending on the versions. Manitou reserves the right, at any time and without notice, to amend the specifications described and represented. The specifications provided do not bind the manufacturer. For more details, please contact your Manitou agent. This is not a contractually binding document. The presentation of the products is not contractually binding. List of specifications non-exhaustive. The logos as well as the visual identity of the company are owned by Manitou and cannot be used without authorisation. All rights reserved. The photos and diagrams contained in this brochure are only provided for consultation and information purposes.

MANITOU BF SA - Limited company with board of directors - Share capital: 39,668,399 euros - 857 802 508 RCS Nantes