Technical sheet:

MT 1440 A ST5





	MT 1440 A ST5 Created on 2 May 2024 at 22.48.1
Capacities	Metric
Max. capacity	4000 kg
Max. lifting height	13.53 m
Max. outreach	9.46 m
reakout force with bucket	7916 daN
Veight and dimensions	7,710 0011
Iverall length to carriage	l11 6.02 m
ength to face of forks	
lverall width	b1 2.36 m
lverall height	h17 2.45 m
/heelbase	y 3.07 m
round clearance	m4 0.37 m
verall cab width	b4 0.89 m
ilt-up angle	a4 12 °
ilt-down angle	a5 114°
external turning radius (over tyres)	Wa1 3.94 m
verall weight	11200 kg
Inladen weight (with man basket)	11620 kg
ires type	Pneumatic
tandard tires	Alliance 400/80 - 24 - 162A8
orks length / width / section	I / e / s 1200 mm x 125 mm / 45 mm
Performances	
ifting	16 s
owering	14 s
xtension	19.30 s
соор	4 s
Dump	4 s
ingine ingine	
ingine brand	Deutz
ingine norm	Stage V
ingine model	TCD 3.6L
lumber of cylinders / Capacity of cylinders	4 - 3621 cm ³
C. Engine power rating - Power	100 Hp / 75 kW
Max. torque / Engine rotation	
	410 Nm @ 1600 rpm
Orawbar pull (Laden)	9930 daN
Transmission	
ransmission type	Torque converter
lumber of gears (forward / reverse)	4/4
Max. travel speed	24.90 km/h
Parking brake	Automatic parking brake
Service brake	Oil-immersed multi-discs braking on front &
	axles
lydraulics	
lydraulic pump type	Gear pump
lydraulic flow / Pressure	167 l/min-270 bar
Tank capacities	
ingine oil	10
lydraulic oil	1351
uel tank	140 I
DEF tank capacity	22.60
loise and vibration	
loise at driving position (LpA)	79 dB
	106 dB
loise to environment (LwA)	
fibration on hands/arms	< 2.50 m/s ²
Compatible platform	
latform capacity	Q 1000 kg
lumber of people	3
Platform dimensions (length x width)	lp / ep 5000 mm x 1200 mm
Platform weight*	1150 kg
Miscellaneous	
Steering wheels (front / rear)	2/2
Drive wheels (front / rear)	2/2
afety cab homologation	ROPS - FOPS level 2 cab
arety out nomologation	NOTO - I OFO IEVEL Z COD

MT 1440 A ST5 - Dimensional drawing

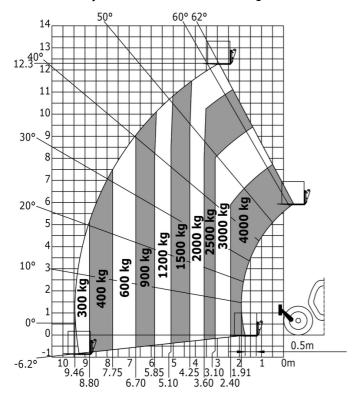




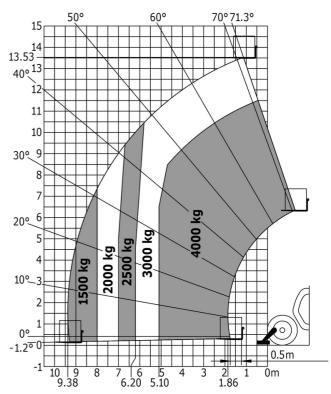


MT 1440 A ST5 - Load chart

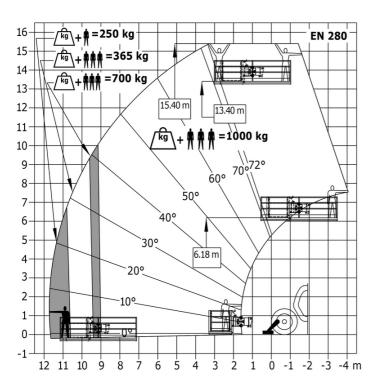
Machine on tyres with forks - with levelling device Metric



Machine on lowered stabilisers with forks Metric



Machine on stabilisers with Man basket Metric







Head Office

B.P. 249 - 430 rue de l'Aubinière 44150 Ancenis Cedex - France Tel: +33 (0)2 40 09 10 11 - Fax: +33 (0)2 40 09 10 97 www.manitou.com



This publication provides a description of the configuration versions and options for Manitou products, which may differ for equipment. The equipment presented in this brochure may be part of a series, as an option, or it may not be available, depending on the versions. Manitou reserves the right, at any time and without notice, to amend the specifications described and represented. The specifications provided do not bind the manufacturer. For more details, please contact your Manitou agent. This is not a contractually binding document. The presentation of the products is not contractually binding. List of specifications non-exhaustive. The logos as well as the visual identity of the company are owned by Manitou and cannot be used without authorisation. All rights reserved. The photos and diagrams contained in this brochure are only provided for consultation and information purposes.

MANITOU BF SA - Limited company with board of directors - Share capital: 39,668,399 euros - 857 802 508 RCS Nantes