Technical sheet :

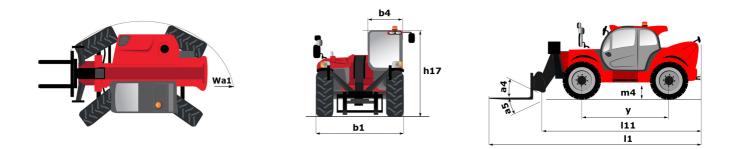
MT 1440 A ST5





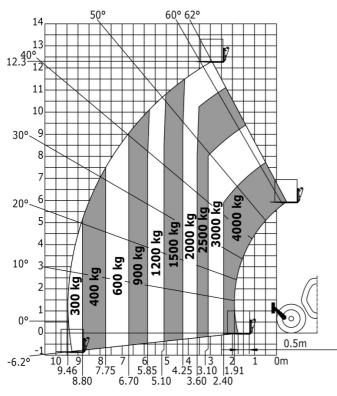
	MT 1440 A STS Created	40 A STS Created on May 3, 2024 at 6:06:16 AM UTC	
Capacities		Metric	
Max. capacity		4000 kg	
Max. lifting height		13.53 m	
Max. outreach		9.46 m	
Breakout force with bucket		7916 daN	
Weight and dimensions			
Overall length to carriage	111	6.02 m	
	12	6.13 m	
Length to face of forks			
Overall width	b1	2.36 m	
Overall height	h17	2.45 m	
Wheelbase	у	3.07 m	
Ground clearance	m4	0.37 m	
Overall cab width	b4	0.89 m	
Tilt-up angle	a4	12 °	
Tilt-down angle	а5	114 °	
External turning radius (over tyres)	Wa1	3.94 m	
Overall weight		11200 kg	
Unladen weight (with man basket)		11620 kg	
Tires type		Pneumatic	
Standard tires		Alliance 400/80 - 24 - 162A8	
	11-1-		
Forks length / width / section	l / e / s	1200 mm x 125 mm / 45 mm	
Performances			
Lifting		16 s	
Lowering		14 s	
Extension		19.30 s	
Scoop		4 s	
Dump		4 s	
Engine			
Engine brand		Deutz	
Engine norm		Stage V	
Engine model		TCD 3.6L	
		4 - 3621 cm ³	
Number of cylinders / Capacity of cylinders			
I.C. Engine power rating - Power		100 Hp / 75 kW	
Max. torque / Engine rotation		410 Nm @ 1600 rpm	
Drawbar pull (Laden)		9930 daN	
Transmission			
Transmission type		Torque converter	
Number of gears (forward / reverse)		4 / 4	
Max. travel speed		24.90 km/h	
Parking brake		Automatic parking brake	
	Oil-in	mersed multi-discs braking on front & rear	
Service brake		axles	
Hydraulics		0	
Hydraulic pump type		Gear pump	
Hydraulic flow / Pressure		167 l/min-270 bar	
Tank capacities			
Engine oil		10	
Hydraulic oil		135 l	
Fuel tank		140 I	
DEF tank capacity		22.60 l	
Noise and vibration			
Noise at driving position (LpA)		79 dB	
Noise to environment (LwA)		106 dB	
Vibration on hands/arms		< 2.50 m/s ²	
Compatible platform		2.00 1.00	
	Q	1000 kg	
Platform capacity	ų		
Number of people		3	
Platform dimensions (length x width)	lp / ep	5000 mm x 1200 mm	
Platform weight*		1150 kg	
Miscellaneous			
		2/2	
Steering wheels (front / rear)		2 / 2 2 / 2	
Miscellaneous Steering wheels (front / rear) Drive wheels (front / rear) Safety cab homologation			

MT 1440 A ST5 - Dimensional drawing

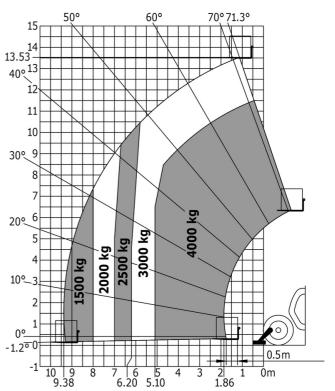


MT 1440 A ST5 - Load chart

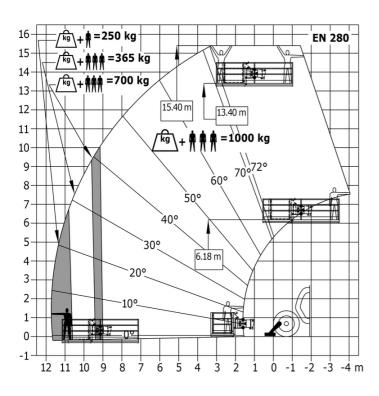
Machine on tyres with forks - with levelling device Metric



Machine on lowered stabilisers with forks Metric



Machine on stabilisers with Man basket Metric





Head Office B.P. 249 - 430 rue de l'Aubinière 44150 Ancenis Cedex - France Tel: +33 (0)2 40 09 10 11 - Fax: +33 (0)2 40 09 10 97 www.manitou.com



This publication provides a description of the configuration versions and options for Manitou products, which may differ for equipment. The equipment presented in this brochure may be part of a series, as an option, or it may not be available, depending on the versions. Manitou reserves the right, at any time and without notice, to amend the specifications described and represented. The specifications provided do not bind the manufacturer. For more details, please contact your Manitou agent. This is not a contractually binding document. The presentation of the products is not contractually binding. List of specifications non-exhaustive. The logos as well as the visual identity of the company are owned by Manitou and cannot be used without authorisation. All rights reserved. The photos and diagrams contained in this brochure are only provided for consultation and information purposes.

MANITOU BF SA - Limited company with board of directors - Share capital: 39,668,399 euros - 857 802 508 RCS Nantes