Technical sheet :

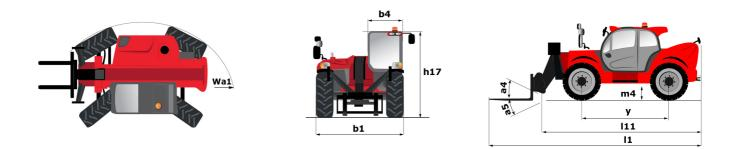
## **MT 1440 A ST5**





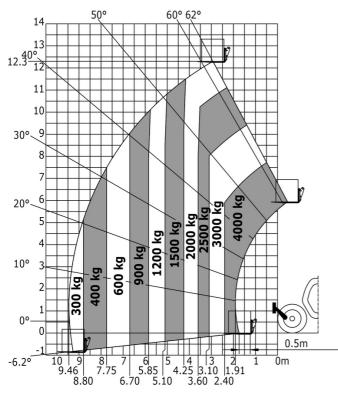
		ated on May 3, 2024 at 4:52:51 AM U
Capacities		Metric
Max. capacity		4000 kg
Aax. lifting height		13.53 m
fax. outreach		9.46 m
reakout force with bucket		7916 daN
/eight and dimensions		
Iverall length to carriage	111	6.02 m
ength to face of forks	12	6.13 m
verall width	b1	2.36 m
verall height	h17	2.45 m
heelbase	у	3.07 m
round clearance	y m4	0.37 m
verall cab width	b4	0.89 m
ilt-up angle	a4	12 °
ilt-down angle	a5	114 °
xternal turning radius (over tyres)	Wa1	3.94 m
verall weight		11200 kg
nladen weight (with man basket)		11620 kg
res type		Pneumatic
tandard tires		Alliance 400/80 - 24 - 162A8
orks length / width / section	l / e / s	1200 mm x 125 mm / 45 mm
erformances		
ifting		16 s
owering		14 s
xtension		19.30 s
соор		4 s
ump		4 s
ngine		
ngine brand		Deutz
ngine norm		Stage V
ngine model		TCD 3.6L
lumber of cylinders / Capacity of cylinders		4 - 3621 cm <sup>3</sup>
C. Engine power rating - Power		100 Hp / 75 kW
Aax. torque / Engine rotation		410 Nm @ 1600 rpm
rawbar pull (Laden)		9930 daN
ransmission		
ransmission type		Torque converter
umber of gears (forward / reverse)		4 / 4
fax. travel speed		24.90 km/h
arking brake		Automatic parking brake
		Oil-immersed multi-discs braking on front & rear
ervice brake		axles
ydraulics		
lydraulic pump type		Gear pump
lydraulic flow / Pressure		167 l/min-270 bar
ank capacities		
ngine oil		10
ydraulic oil		135
uel tank		140 I
EF tank capacity		22.60 I
oise and vibration		
oise at driving position (LpA)		79 dB
oise to environment (LWA)		106 dB
bration on hands/arms		< 2.50 m/s <sup>2</sup>
ompatible platform		\$ 2.00 III/ 5
		1000 kg
latform capacity umber of people	Q	3
latform dimensions (length x width)	lp / ep	5000 mm x 1200 mm
latform weight*		1150 kg
/iscellaneous		
teering wheels (front / rear)		2/2
		2/2
rive wheels (front / rear) afety cab homologation		ROPS - FOPS level 2 cab

## MT 1440 A ST5 - Dimensional drawing

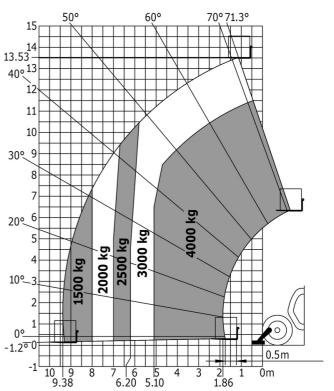


## MT 1440 A ST5 - Load chart

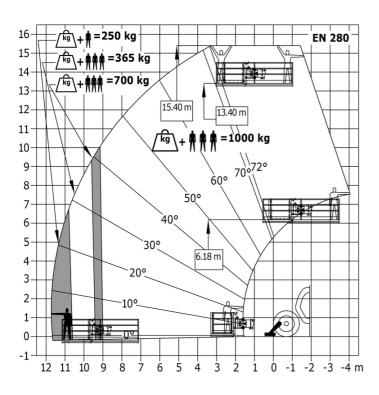
Machine on tyres with forks - with levelling device Metric



Machine on lowered stabilisers with forks Metric



Machine on stabilisers with Man basket Metric





Head Office B.P. 249 - 430 rue de l'Aubinière 44150 Ancenis Cedex - France Tel: +33 (0)2 40 09 10 11 - Fax: +33 (0)2 40 09 10 97 www.manitou.com



This publication provides a description of the configuration versions and options for Manitou products, which may differ for equipment. The equipment presented in this brochure may be part of a series, as an option, or it may not be available, depending on the versions. Manitou reserves the right, at any time and without notice, to amend the specifications described and represented. The specifications provided do not bind the manufacturer. For more details, please contact your Manitou agent. This is not a contractually binding document. The presentation of the products is not contractually binding. List of specifications non-exhaustive. The logos as well as the visual identity of the company are owned by Manitou and cannot be used without authorisation. All rights reserved. The photos and diagrams contained in this brochure are only provided for consultation and information purposes.

MANITOU BF SA - Limited company with board of directors - Share capital: 39,668,399 euros - 857 802 508 RCS Nantes