Technical sheet :

MT 1440 HA ST5

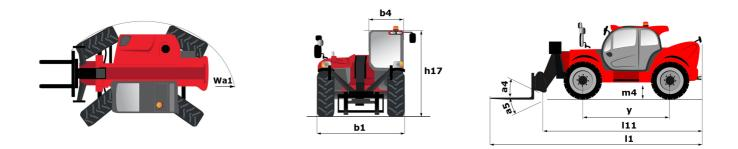




	мт 1440 на 5т5 Created on 03 May 2024 at 06):22:32 UT(
Capacities	Metric	
Max. capacity	4000 kg	
Max. lifting height	13.53 m	
Max. outreach	9.46 m	
Breakout force with bucket	9390 daN	
Weight and dimensions		
	l11 6.02 m	
Overall length to carriage		
Length to face of forks	l2 6.13 m	
Overall width	b1 2.36 m	
Overall height	h17 2.45 m	
Wheelbase	y 3.07 m	
Ground clearance	m4 0.37 m	
Overall cab width	b4 0.89 m	
Tilt-up angle	a4 12 °	
Tilt-down angle	a5 114 °	
External turning radius (over tyres)	Wa1 3.94 m	
Unladen weight (with forks)	11620 kg	
Overall weight	11200 kg	
Tires type	Pneumatic	
Standard tires	Alliance 400/80 - 24 - 162A	8
Forks length / width / section	I / e / s 1200 mm x 125 mm / 45 m	
	1/ e / s 1200 mm x 123 mm / 43 m	
Performances		
Lifting	16 s	
Lowering	14 s	
Extension	19 s	
Retraction	15 s	
Crowd	4 s	
Dump	4 s	
Engine		
Engine brand	Deutz	
Engine norm	Stage V	
Engine model	TCD 3.6	
Number of cylinders / Capacity of cylinders	4 - 3621 cm³	
I.C. Engine power rating - Power	100 Hp / 75 kW	
Max. torque / Engine rotation		
	410 Nm @ 1600 rpm	
Drawbar pull (Laden)	7520 daN	
Transmission		
Transmission type	Hydrostatic	
Number of gears (forward / reverse)	3/3	
Max. travel speed	24.90 km/h	
Parking brake	Automatic parking brake	
Service brake	Oil-immersed multi-discs braking on	front & rear
	axles	
Hydraulics		
Hydraulic pump type	Gear pump	
Hydraulic flow / Pressure	167 l/min-270 bar	
Tank capacities		
Engine oil	10	
Hydraulic oil	135	
Fuel tank	140	
DEF tank capacity	22.60	
Noise and vibration		
Noise and Viblation Noise at driving position (LpA)	79 dB	
Noise to environment (LwA)	106 dB	
Vibration on hands/arms	< 2.50 m/s ²	
Miscellaneous		
Steering wheels (front / rear)	2/2	
Drive wheels (front / rear)	2/2	
Safety cab homologation	ROPS - FOPS level 2 cab	
Controls	JSM	
	Data indicated with basket basket, e	xcept max.
Additional information	capacity, lifting height and off	set.

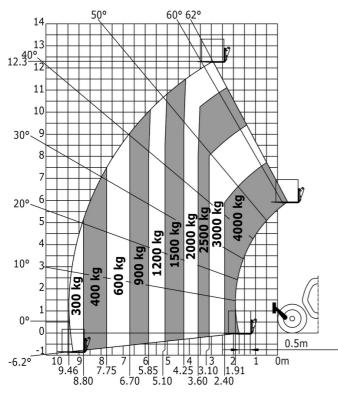
Data indicated with basket basket, except max. capacity, lifting height and offset.

MT 1440 HA ST5 - Dimensional drawing

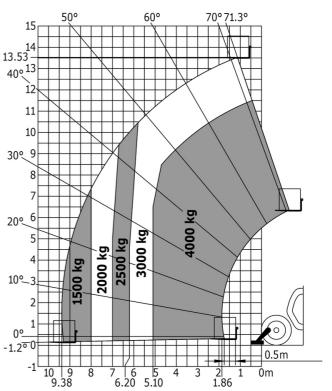


MT 1440 HA ST5 - Load chart

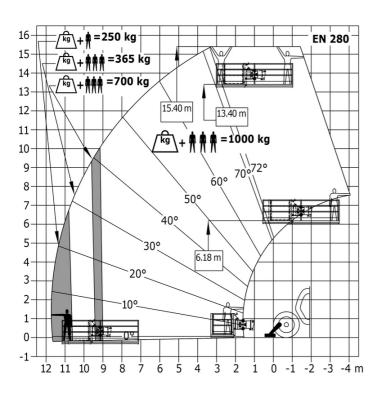
Machine on tyres with forks - with levelling device Metric



Machine on lowered stabilisers with forks Metric



Machine on stabilisers with Man basket Metric





Head Office B.P. 249 - 430 rue de l'Aubinière 44150 Ancenis Cedex - France Tel: +33 (0)2 40 09 10 11 - Fax: +33 (0)2 40 09 10 97 www.manitou.com



This publication provides a description of the configuration versions and options for Manitou products, which may differ for equipment. The equipment presented in this brochure may be part of a series, as an option, or it may not be available, depending on the versions. Manitou reserves the right, at any time and without notice, to amend the specifications described and represented. The specifications provided do not bind the manufacturer. For more details, please contact your Manitou agent. This is not a contractually binding document. The presentation of the products is not contractually binding. List of specifications non-exhaustive. The logos as well as the visual identity of the company are owned by Manitou and cannot be used without authorisation. All rights reserved. The photos and diagrams contained in this brochure are only provided for consultation and information purposes.

MANITOU BF SA - Limited company with board of directors - Share capital: 39,668,399 euros - 857 802 508 RCS Nantes