Technical sheet:

MT 730 H

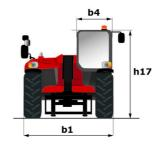


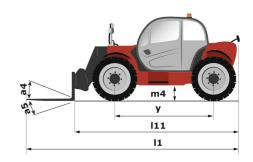


	мт 730 н Created on May 5, 202	мт 730 н Created on May 5, 2024 at 8:08:59 AM UTC	
Capacities	Me	tric	
Max. capacity	300	0 kg	
Max. lifting height	6.9	0 m	
Max. outreach	4	m	
Weight and dimensions			
Overall length to carriage	l11 4.6	7 m	
Overall length (with forks)	l1 5.7	7 m	
Overall width	b1 1.9	9 m	
Overall height	h17 1.9	9 m	
Wheelbase	у 2.6	9 m	
Ground clearance		4 m	
Overall cab width	b4 0.7	9 m	
Tilt-up angle	a4 11	•	
Tilt-down angle	a5 11	6 °	
External turning radius (over tyres)		3 m	
Unladen weight (with forks)		0 kg	
Overall weight	588		
Standard tires		5 R20 148A8 A580	
Forks length / width / section	I / e / s 1070 mm x 10		
Performances			
Lifting	9.4	2 s	
Lowering	7.5		
Extension	7.4		
Retraction		6 s	
Crowd	3.2		
Dump	2.1		
Engine			
Engine brand	Kul	oota	
Engine norm		ge V	
Engine model		-mthmEW05	
Number of cylinders / Capacity of cylinders		31 cm ³	
I.C. Engine power rating - Power	75 Hp / 9		
Max. torque / Engine rotation		1400 rpm	
Drawbar pull (Laden)	3860		
Transmission		darr	
Transmission type	Hydro	static	
Number of gears (forward / reverse)		/ 2	
Max. travel speed		km/h	
Service brake		aulic	
Hydraulics	.,,		
Hydraulic pump type	Gear	pump	
Hydraulic flow / Pressure		-245 bar	
Tank capacities	56 ymm	210 541	
Engine oil	11	i I	
Hydraulic oil	11		
Fuel tank	9(
Noise and vibration			
Noise at driving position (LpA)	74	dB	
Noise to environment (LwA)		3 dB	
Vibration on hands/arms	< 2.50		
Miscellaneous	× 2.00	111/5	
Steering wheels (front / rear)	4,	/ Δ	
Safety cab homologation		S level 2 cab	
sales, sas homologation	KOF3 - 1 OF	2 000	

MT 730 H - Dimensional drawing

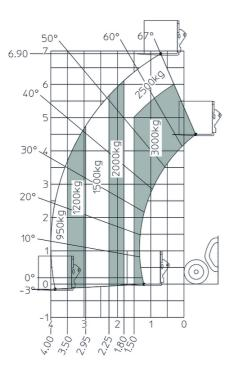






MT 730 H - Load chart

Machine on tyres with forks Metric







Head Office

B.P. 249 - 430 rue de l'Aubinière 44150 Ancenis Cedex - France Tel: +33 (0)2 40 09 10 11 - Fax: +33 (0)2 40 09 10 97 www.manitou.com



This publication provides a description of the configuration versions and options for Manitou products, which may differ for equipment. The equipment presented in this brochure may be part of a series, as an option, or it may not be available, depending on the versions. Manitou reserves the right, at any time and without notice, to amend the specifications described and represented. The specifications provided do not bind the manufacturer. For more details, please contact your Manitou agent. This is not a contractually binding document. The presentation of the products is not contractually binding. List of specifications non-exhaustive. The logos as well as the visual identity of the company are owned by Manitou and cannot be used without authorisation. All rights reserved. The photos and diagrams contained in this brochure are only provided for consultation and information purposes.

MANITOU BF SA - Limited company with board of directors - Share capital: 39,668,399 euros - 857 802 508 RCS Nantes