Technical sheet :



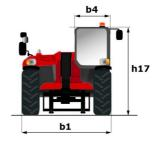


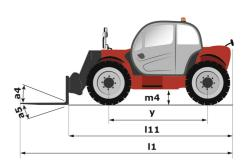


	MI 930 H Clealed OII AU	yust 12
Capacities		
Max. capacity		30
Max. lifting height		8
Maximum outreach		6
Weight and dimensions		
Overall length to carriage	11	4
Overall length (with forks)	11	5
Overall width	b1	1
Overall height	h17	1
Wheelbase	у	2
Ground clearance	m4	- 0
Overall cab width	b4	0
Tilt-up angle	a4	Ū
Tilt-down angle	a5	-
External turning radius (over tyres)	Wa1	3
	Wai	65
Unladen weight (with forks) Overall weight		65
		Inf
Tires type Standard tires	Alliand	ce - 380/
Forks length / width / section	l/e/s 107	70 mm x 1
Performances		1
Lifting		1(
Lowering		/
Extension		9
Retraction		g
Crowd		3
Dump		2
Engine		
Engine brand		K
Engine norm		S
Engine model		V3307-
Number of cylinders / Capacity of cylinders		4 - 3
I.C. Engine power rating - Power		75 Hp
Max. torque / Engine rotation		263 Nm
Drawbar pull (Laden)		38
Transmission		
Transmission type		Hyd
Number of gears (forward / reverse)		
Max. travel speed		24.9
Service brake		Hy
Hydraulics		
Hydraulic pump type		Gea
Hydraulic flow / Pressure		88 l/m
Tank capacities		
Engine oil		
Hydraulic oil		
Fuel tank		
Noise and vibration		
Noise at driving position (LpA)		7
Noise to environment (LwA)		1
Vibration on hands/arms		< 2.
Miscellaneous		
Steering wheels (front / rear)		
Cab certification	Ca	abin ROP

MT 930 H - Dimensional drawing

Wa1

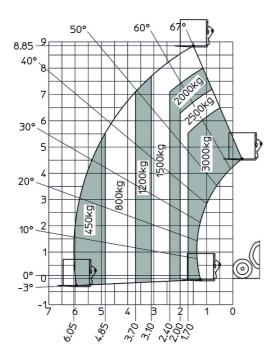




	Metric
	3000 kg
	8.85 m
	6.05 m
l11	4.67 m
11	5.77 m
b1	1.99 m
h17	1.99 m
у	2.69 m
m4	0.35 m
b4	0.79 m
a4	11 °
a5	116 °
Wa1	3.35 m
	6550 kg
	6550 kg
	Inflatable
	Alliance - 380/75 R20 148A8 A580
l/e/s	1070 mm x 100 mm x 50 mm
	10.24 s
	7.95 s
	9.89 s
	9.48 s
	3.06 s
	2.44 s
	Kubota
	Stage V
	V3307-CR-T-EW05
	4 - 3331 cm³
	75 Hp / 54.60 kW
	263 Nm @ 1400 rpm
	3860 daN
	Hydrostatic
	2/2
	24.90 km/h
	Hydraulic
	Coornump
	Gear pump
	88 l/min-245 bar
	111
	1151
	90 1
	74 dB
	103 dB
	< 2.50 m/s ²
	2.00 m/ 0
	a da anti-anti-anti-anti-anti-anti-anti-anti-
	2/2
	2 / 2 Cabin ROPS - FOPS level 2

MT 930 H - Load chart

Machine on tires with forks Metric





Head Office B.P. 249 - 430 rue de l'Aubinière 44150 Ancenis Cedex - France Tel: +33 (0)2 40 09 10 11 - Fax: +33 (0)2 40 09 10 97 www.manitou.com



This publication provides a description of the configuration versions and options for Manitou products, which may differ for equipment. The equipment presented in this brochure may be part of a series, as an option, or it may not be available, depending on the versions. Manitou reserves the right, at any time and without notice, to amend the specifications described and represented. The specifications provided do not bind the manufacturer. For more details, please contact your Manitou agent. This is not a contractually binding document. The presentation of the products is not contractually binding. List of specifications non-exhaustive. The logos as well as the visual identity of the company are owned by Manitou and cannot be used without authorisation. All rights reserved. The photos and diagrams contained in this brochure are only provided for consultation and information purposes.

MANITOU BF SA - Limited company with board of directors - Share capital: 39,668,399 euros - 857 802 508 RCS Nantes