Technical sheet :







Capacities		Metric
Max. capacity		3000 kg
Max. lifting height		8.85 m
Max. outreach		6.05 m
Weight and dimensions		
Overall length to carriage	111	4.67 m
Overall length (with forks)	11	5.77 m
Overall width	b1	1.99 m
Overall height	h17	1.99 m
Wheelbase	У	2.69 m
Ground clearance	m4	0.35 m
Overall cab width	b4	0.79 m
Tilt-up angle	a4	11 °
Tilt-down angle	а5	116 °
External turning radius (over tyres)	Wa1	3.35 m
Unladen weight (with forks)		6550 kg
Overall weight		6550 kg
Standard tires		ALLIANCE 380/75 R20 148/
Forks length / width / section	l/e/s	1070 mm x 100 mm / 50
Performances		
Lifting		10.24 s
Lowering		7.95 s
Extension		9.89 s
Retraction		9.48 s
Crowd		3.06 s
		2.44 s
Dump Engine		2.44 \$
Engine Engine brand		Kubota
Engine form		
•		Stage V V3307-CR-T-EW05
Engine model		
Number of cylinders / Capacity of cylinders		4 - 3331 cm ³
I.C. Engine power rating - Power		75 Hp / 54.60 kW
Max. torque / Engine rotation		263 Nm @ 1400 rpm
Drawbar pull (Laden)		3860 daN
Transmission		
Transmission type		Hydrostatic
Number of gears (forward / reverse)		2/2
Max. travel speed		24.90 km/h
Service brake		Hydraulic
Hydraulics		
Hydraulic pump type		Gear pump
Hydraulic flow / Pressure		88 l/min-245 bar
Tank capacities		
Engine oil		11
Hydraulic oil		115
Fuel tank		90 I
Noise and vibration		
Noise at driving position (LpA)		74 dB
Noise to environment (LwA)		103 dB
Vibration on hands/arms		< 2.50 m/s²
Miscellaneous		
Steering wheels (front / rear)		2 / 2
Safety cab homologation		ROPS - FOPS level 2 ca

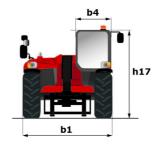
Metr 3000 kg 8.85 m 6.05 m 4.67 m 5.77 m 1.99 m 1.99 m 2.69 m 0.35 m 0.79 m 11 ° 116 ° 3.35 m 6550 kg 6550 kg E 380/75 R20 148A8 A580 mm x 100 mm / 50 mm 10.24 s 7.95 s 9.89 s 9.48 s 3.06 s 2.44 s Kubota Stage V /3307-CR-T-EW05 4 - 3331 cm³ 75 Hp / 54.60 kW 63 Nm @ 1400 rpm 3860 daN Hydrostatic 2/2

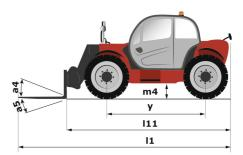
мт эзо н Created on 28 April 2024 at 11.36.39 UTC

2/2 ROPS - FOPS level 2 cab

MT 930 H - Dimensional drawing

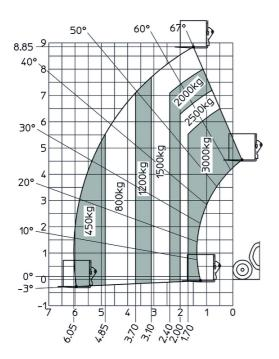






MT 930 H - Load chart

Machine on tyres with forks Metric





Head Office B.P. 249 - 430 rue de l'Aubinière 44150 Ancenis Cedex - France Tel: +33 (0)2 40 09 10 11 - Fax: +33 (0)2 40 09 10 97 www.manitou.com



This publication provides a description of the configuration versions and options for Manitou products, which may differ for equipment. The equipment presented in this brochure may be part of a series, as an option, or it may not be available, depending on the versions. Manitou reserves the right, at any time and without notice, to amend the specifications described and represented. The specifications provided do not bind the manufacturer. For more details, please contact your Manitou agent. This is not a contractually binding document. The presentation of the products is not contractually binding. List of specifications non-exhaustive. The logos as well as the visual identity of the company are owned by Manitou and cannot be used without authorisation. All rights reserved. The photos and diagrams contained in this brochure are only provided for consultation and information purposes.

MANITOU BF SA - Limited company with board of directors - Share capital: 39,668,399 euros - 857 802 508 RCS Nantes