Technical sheet:

# **MT 930 HA**

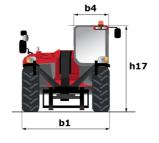


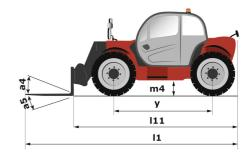


Capacities	Metric
Max. capacity	3000 kg
Max. lifting height	8.85 m
Max. outreach	6.05 m
Veight and dimensions	
Overall length to carriage	l11 4.67 m
verall length (with forks)	I1 5.77 m
Overall width	b1 1.99 m
Overall height	h17 1.99 m
/heelbase	y 2.69 m
round clearance	m4 0.35 m
Iverall cab width	b4 0.79 m
ilt-up angle	a4 11°
ilt-down angle	a5 116 °
xternal turning radius (over tyres)	Wa1 3.33 m
nladen weight	6500 kg
verall weight	6500 kg
tandard tires	ALLIANCE 380/75 R20 148A8 A580
orks length / width / section	I / e / s 1070 mm x 100 mm / 50 mm
erformances	17.67.6
ifting	10.24 s
owering	7.95 s
xtension	9.89 s
rowd	3.06 s
Dump	2.44 s
ingine	2.44 0
ingine brand	Kubota
ingine norm	Stage V
ingine model	V3307-CR-TE58
lumber of cylinders / Capacity of cylinders	4 - 3331 cm <sup>3</sup>
C. Engine power rating - Power	75 Hp / 54.60 kW
Aax. torque / Engine rotation	265 Nm @ 1400 rpm
Jrawbar pull (Laden)	3860 daN
ransmission	Juou uan
ransmission type	Hydrostatic
lumber of gears (forward / reverse)	2/2
fax. travel speed	24.90 km/h
ervice brake	Hydraulic
lydraulics	Trystalio
lydraulic pump type	Gear pump
lydraulic flow / Pressure	88 l/min-245 bar
ank capacities	00 iyimii 240 uu
ngine oil	11
ydraulic oil	1151
uel tank	901
loise and vibration	701
loise at driving position (LpA)	74 dB
loise to environment (LwA)	74 ub 103 dB
ibration on hands/arms	< 2.50 m/s <sup>2</sup>
discellaneous	< 2.50 III/S²
teering wheels (front / rear)	2/2
afeety cab homologation	ROPS - FOPS level 2 cab

## MT 930 HA - Dimensional drawing





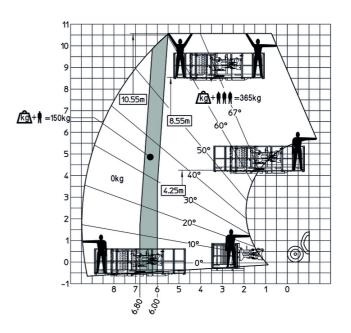


### MT 930 HA - Load chart

### Machine on tyres with forks Metric

# 8.85 9 40° 8 7 30° 6 5 20° 4 3 10° 2 1 7 6 5 4 3 2 1 0

### Machine with Man basket - Metric







### **Head Office**

B.P. 249 - 430 rue de l'Aubinière 44150 Ancenis Cedex - France Tel: +33 (0)2 40 09 10 11 - Fax: +33 (0)2 40 09 10 97 www.manitou.com



This publication provides a description of the configuration versions and options for Manitou products, which may differ for equipment. The equipment presented in this brochure may be part of a series, as an option, or it may not be available, depending on the versions. Manitou reserves the right, at any time and without notice, to amend the specifications described and represented. The specifications provided do not bind the manufacturer. For more details, please contact your Manitou agent. This is not a contractually binding document. The presentation of the products is not contractually binding. List of specifications non-exhaustive. The logos as well as the visual identity of the company are owned by Manitou and cannot be used without authorisation. All rights reserved. The photos and diagrams contained in this brochure are only provided for consultation and information purposes.

MANITOU BF SA - Limited company with board of directors - Share capital: 39,668,399 euros - 857 802 508 RCS Nantes