Technical sheet:

MLA 7-75 H-Z





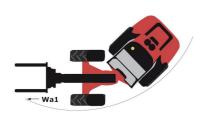
	MLA 7-75 H-Z Created	on maj o, 202 i at or ioro i i in
Capacities		Metric
Static tipping load with bucket (straight)		3378 kg
tatic tipping load with bucket (full turn)		2621 kg
tatic tipping load with forks (straight)		2741 kg
tatic tipping load with forks (full turn)		2174 kg
lax. height of bucket pivot point	h35	3.47 m
flax. lifting height (below forks)	h3	3.28 m
Breakout force with bucket		5906 daN
Veight and dimensions		
nladen weight (with forks) with 4-post canopy		4781 kg
Inladen weight (with forks)		4953 kg
/heelbase	у	2.06 m
Iverall width of 4 posts canopy	b22	1.28 m
verall cab width	b4	1.28 m
verall height with FOPS removed and ROPS folded	h36	1.99 m
verall height with 4 posts canopy	h38	2.48 m
verall height with cab	h17	2.48 m
ilt-up angle	a4	45 °
ilt-down angle	a5	45 °
rticulation angle	a19	45 °
verall width less bucket	b1	1.74 m
verall length - Less Bucket	12	4.44 m
round clearance	m4	0.31 m
ngine	1114	0.31 III
ngine brand		Deutz
ngine model		TD_3_6_L4
ngine noom		Stage IIIB, Stage V, Tier 4
umber of cylinders / Capacity of cylinders		4 - 3600 cm ³
C. Engine power rating / Power		74.30 Hp / 55.40 kW
lax. torque / Engine rotation		330 Nm / 1600 rpm
ngine cooling system		2 radiators water + hydraulic oil
ransmission		2 ladiators water + flydraufic off
ransmission type		Hydrostatic
umber of gears (forward / reverse)		2 / 2
- , ,		2 / 2 30 km/h
ax. travel speed (may vary according to applicable regulations) ravel speed (laden)		20 km/h
ifferential lock		
		Front and rear locking of the machine Manual
arking brake		Manuai
ydraulics		2
ydraulic pump type		Gear pump 70 l/min / 200 bar
ydraulic flow - Pressure		
igh-Flow Option (I/min)		110 I/min
rive hydraulic system pressure		380 bar
ank capacities		741
ydraulic oil		74
uel tank		102 l
oise and vibration		
ibration to whole hand/arm		< 2.50 m/s²
Miscellaneous (1997)		

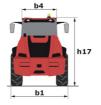
Options / Finishing

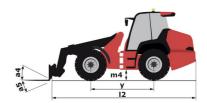
S: Standard / O: Optional / -: Not available

	Essential	Classic	Premium
Lifting function			
Attachment hydraulic line	S	S	S
Boom suspension	0	0	S
Hydraulic attachment locking	S	S	S
Operator station			
Adjustable and telescopic steering column	S	S	S
Air conditioning with manual adjustment		0	-
Air prefilter	S	S	S
Air suspension seat	-	0	S
Canopy	S	-	-
Closed cab with heating	-	S	S
Floor mat	S	S	S
Manual air conditioning	-	-	S
Mechanical cloth seat (KAB)	S	S	-
Tuner car radio (50 W)	-	S	S
Motorization/Power			
Continuous flow hydraulics	S	S	S
Hand throttle	S	S	S
Speed control	0	0	S
Third speed	0	0	S
Lighting			
Complete road lighting	0	S	S
Flat Led Rotating Beacon	0	0	0
Front and rear LED work lights on cab (x4:2 front + 2 rear)	\$/0**	0	S
Front and rear work lights on cab (x4)	S	S	-

MLA 7-75 H-Z - Dimensional drawing











Head Office

B.P. 249 - 430 rue de l'Aubinière 44150 Ancenis Cedex - France Tel: +33 (0)2 40 09 10 11 - Fax: +33 (0)2 40 09 10 97 www.manitou.com



This publication provides a description of the configuration versions and options for Manitou products, which may differ for equipment. The equipment presented in this brochure may be part of a series, as an option, or it may not be available, depending on the versions. Manitou reserves the right, at any time and without notice, to amend the specifications described and represented. The specifications provided do not bind the manufacturer. For more details, please contact your Manitou agent. This is not a contractually binding document. The presentation of the products is not contractually binding. List of specifications non-exhaustive. The logos as well as the visual identity of the company are owned by Manitou and cannot be used without authorisation. All rights reserved. The photos and diagrams contained in this brochure are only provided for consultation and information purposes.

MANITOU BF SA - Limited company with board of directors - Share capital: 39,668,399 euros - 857 802 508 RCS Nantes