Technical sheet :

## MLA 7-75 H-Z





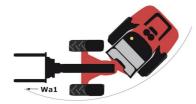
Capacities		Metric	
Static tipping load with bucket (straight)		3378 kg	
Static tipping load with bucket (full turn)		2621 kg	
Static tipping load with forks (straight)		2741 kg	
Static tipping load with forks (full turn)		2174 kg	
Max. height of bucket pivot point	h35	3.47 m	
Max. lifting height (below forks)	h3	3.28 m	
Breakout force with bucket	115	5906 daN	
Veight and dimensions		3900 Uaiv	
Jnladen weight (with forks) with 4-post canopy		4781 kg	
Jnladen weight (with forks)		4953 kg	
Wheelbase	y	4953 Kg 2.06 m	
Dverall width of 4 posts canopy	b22	1.28 m	
Dverall cab width	b22		
		1.28 m	
Overall height with FOPS removed and ROPS folded	h36	1.99 m	
Overall height with 4 posts canopy	h38 h17	2.48 m 2.48 m	
Dverall height with cab		2.48 m 45 °	
Filt-up angle	a4	45 °	
filt-down angle	a5		
Articulation angle	a19	45 °	
Overall width less bucket	b1	1.74 m	
Dverall length - Less Bucket	12	4.44 m	
Ground clearance	m4	0.31 m	
Engine			
Engine brand		Deutz	
Engine model		TD_3_6_L4	
Engine norm		Stage IIIB, Stage V, Tier 4	
Number of cylinders / Capacity of cylinders		4 - 3600 cm³	
.C. Engine power rating / Power		74.30 Hp / 55.40 kW	
Max. torque / Engine rotation		330 Nm / 1600 rpm	
ingine cooling system		2 radiators water + hydraulic oil	
Fransmission			
Fransmission type		Hydrostatic	
Number of gears (forward / reverse)		2/2	
Max. travel speed (may vary according to applicable regulations)		30 km/h	
Travel speed (laden)		20 km/h	
Differential lock		Front and rear locking of the machine	
Parking brake		Manual	
Hydraulics			
Hydraulic pump type		Gear pump	
Hydraulic flow - Pressure		70 l/min / 200 bar	
High-Flow Option (I/min)		110 l/min	
Drive hydraulic system pressure		380 bar	
Fank capacities			
Hydraulic oil		74	
Fuel tank		102 I	
Noise and vibration			
Vibration to whole hand/arm		< 2.50 m/s²	
Miscellaneous			

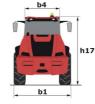
## **Options / Finishing**

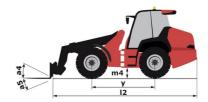
S : Standard / O : Optional / - : Not available

	Essential	Classic	Prem
Lifting function			
Attachment hydraulic line	S	S	9
Boom suspension	0	0	:
Hydraulic attachment locking	S	S	:
Operator station			
Adjustable and telescopic steering column	S	S	:
Air conditioning with manual adjustment		0	
Air prefilter	S	S	5
Air suspension seat		0	5
Сапору	S		
Closed cab with heating		S	5
Floor mat	S	S	5
Manual air conditioning			:
Mechanical cloth seat (KAB)	S	S	
Tuner car radio (50 W)		S	:
Motorization/Power			
Continuous flow hydraulics	S	S	:
Hand throttle	S	S	5
Speed control	0	0	9
Third speed	0	0	5
Lighting			
Complete road lighting	0	S	:
Flat Led Rotating Beacon	0	0	(
Front and rear LED work lights on cab (x4 : 2 front + 2 rear)	S/0**	0	:
Front and rear work lights on cab (x4)	S	S	

## MLA 7-75 H-Z - Dimensional drawing









Head Office B.P. 249 - 430 rue de l'Aubinière 44150 Ancenis Cedex - France Tel: +33 (0)2 40 09 10 11 - Fax: +33 (0)2 40 09 10 97 www.manitou.com



This publication provides a description of the configuration versions and options for Manitou products, which may differ for equipment. The equipment presented in this brochure may be part of a series, as an option, or it may not be available, depending on the versions. Manitou reserves the right, at any time and without notice, to amend the specifications described and represented. The specifications provided do not bind the manufacturer. For more details, please contact your Manitou agent. This is not a contractually binding document. The presentation of the products is not contractually binding. List of specifications non-exhaustive. The logos as well as the visual identity of the company are owned by Manitou and cannot be used without authorisation. All rights reserved. The photos and diagrams contained in this brochure are only provided for consultation and information purposes.

MANITOU BF SA - Limited company with board of directors - Share capital: 39,668,399 euros - 857 802 508 RCS Nantes