Technical sheet :

MLA-T 516-75 H





мLA-т 516-75 н Created on August 1	, 2025 at 11:20 PM UTC

	MLA-I SIB-73 H Ciedled Oli August I,	2025 at 11.201 101 01
Capacities	N N	<i>letric</i>
Static tipping load with bucket (straight)	35	535 kg
Static tipping load with forks (straight)	27	/32 kg
Static tipping load with forks (full turn)	20	000 kg
Max. payload with forks as per EN 474-3 (80%)	16	600 kg
Max. height of bucket pivot point	h35 5	.03 m
Max. lifting height (below forks)	h3 4	.84 m
Maximum outreach	3	.30 m
Weight and dimensions		
Unladen weight (with forks) with 4-post canopy	55	543 kg
Overall width of 4 posts canopy		.28 m
Overall cab width	b4 1	.28 m
Overall height with 4 posts canopy		.48 m
Articulation angle		44 °
Overall width less bucket		.74 m
Overall length - Less Bucket		.95 m
Ground clearance		.31 m
Engine		
Engine brand)eutz
Engine model		3.6 L4
Engine norm		e V, Tier 4
Number of cylinders / Capacity of cylinders		600 cm ³
I.C. Engine power rating / Power		o / 55.40 kW
Max. torque / Engine rotation		/ 1600 rpm
Engine cooling system		iter + hydraulic oil
Transmission		
Transmission type	Hyd	rostatic
Number of gears (forward / reverse)		2/2
Max. travel speed (may vary according to applicable regulations)		l km/h
Travel speed (laden)		km/h
Differential lock		cking of the machine
Parking brake		anual
Service brake	Hydraulic drum brake o	n front axle, acting on all 4 heels
Hydraulics		
Hydraulic pump type	Gea	ar pump
Hydraulic flow - Pressure	70 l/mi	n / 200 bar
High-Flow Option (I/min)	11	0 l/min
Drive hydraulic system pressure	31	30 bar
Tank capacities		
Hydraulic oil		74
Fuel tank		102 I
Noise and vibration		
Vibration on hands/arms	< 2.	50 m/s²
Miscellaneous		
Cab certification	ROPS - FOF	S cab (level 1)

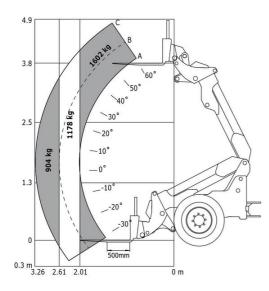
Options / Finishing

S : Standard / O : Optional / - : Not available

	Essential	
ifting function		
ttachment hydraulic line	S	
Boom suspension	0	
Easy Connect System (ECS)	S	
Hydraulic attachment locking	S	
Operator station		
Adjustable and telescopic steering column	S	
Air conditioning with manual adjustment		
Air prefilter	S	
Air suspension seat		
Сапору	S	
Closed cab with heating	-	
Floor mat	S	
Manual air conditioning		
Suspension Seat - Mechanical	S	
Tuner car radio - 50W		
Motorization/Power		
Continuous flow hydraulics	S	
Hand throttle	S	
Self cleaning air prefilter		
Speed control	0	
Third speed	0	
ighting		
Complete road lighting	0	
Front and rear LED work lights on cab (x4 : 2 front + 2 rear)	0	
Front and rear work lights on cab (x4)	S/0**	

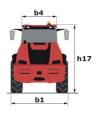
MLA-T 516-75 H - Load chart

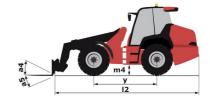
Machine on tires with forks - Load chart compliant with EN 474-3 (80%) Metric



MLA-T 516-75 H - Dimensional drawing









Head Office B.P. 249 - 430 rue de l'Aubinière 44150 Ancenis Cedex - France Tel: +33 (0)2 40 09 10 11 - Fax: +33 (0)2 40 09 10 97 www.manitou.com



This publication provides a description of the configuration versions and options for Manitou products, which may differ for equipment. The equipment presented in this brochure may be part of a series, as an option, or it may not be available, depending on the versions. Manitou reserves the right, at any time and without notice, to amend the specifications described and represented. The specifications provided do not bind the manufacturer. For more details, please contact your Manitou agent. This is not a contractually binding document. The presentation of the products is not contractually binding. List of specifications non-exhaustive. The logos as well as the visual identity of the company are owned by Manitou and cannot be used without authorisation. All rights reserved. The photos and diagrams contained in this brochure are only provided for consultation and information purposes.

MANITOU BF SA - Limited company with board of directors - Share capital: 39,668,399 euros - 857 802 508 RCS Nantes